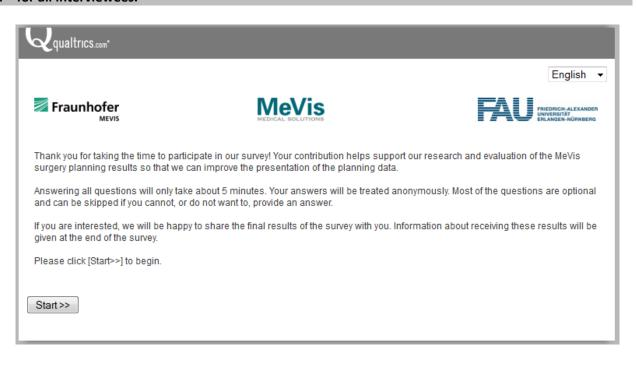
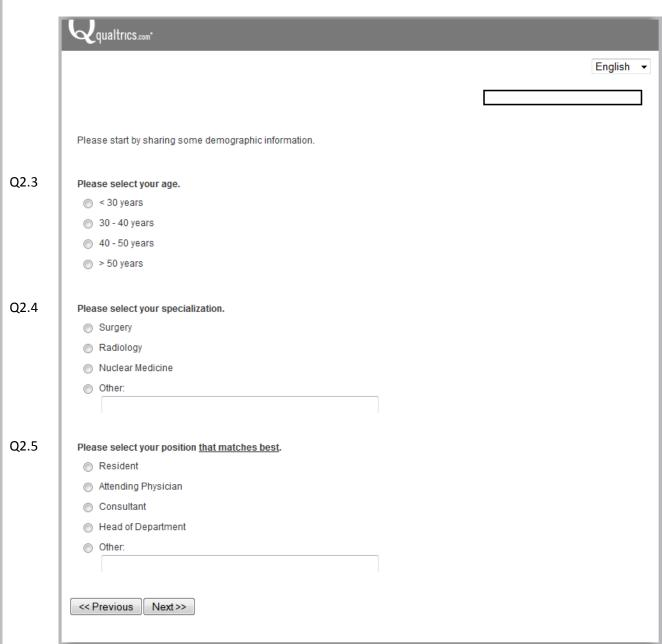
Part 1 – for all interviewees.






	Qualtrics.com*						
		English ▼					
Q2.7	For which applications do <u>you</u> use (Leave options blank if they do not a	MeVis Distant Services, and how many cases do <u>you</u> work on per year? pply.)					
		Cases per year					
	Oncological resections						
	Living donor liver transplantations						
	Follow-up evaluations						
	Other:						
	Other:						
	Other:						
Q2.8	How many liver surgery cases take	e place in <u>your hospital</u> per year?					
	201 - 500						
	<< Previous Next>>						



_			
\vdash	חמ	lie	h.
_	TQ.	нэ	

You receive the results of liver surgery planning as a <u>2D PDF</u> with multiple pages, a <u>3D PDF</u> with a single interactive page, and/or as a dataset for the <u>Liver Viewer or Liver Explorer</u>.

2D PDF



3D PDF



Liver Viewer / Liver Explorer



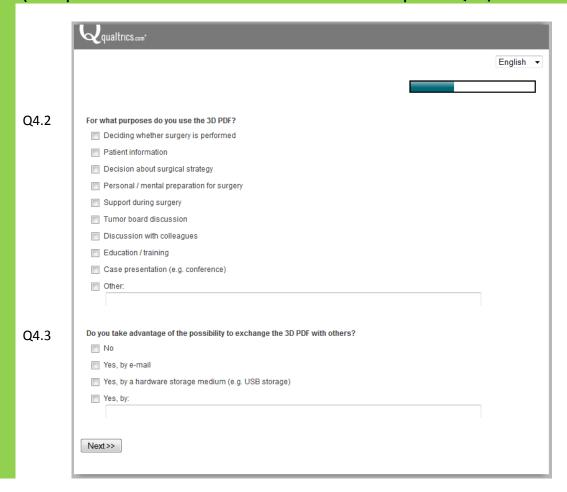
Q3.4

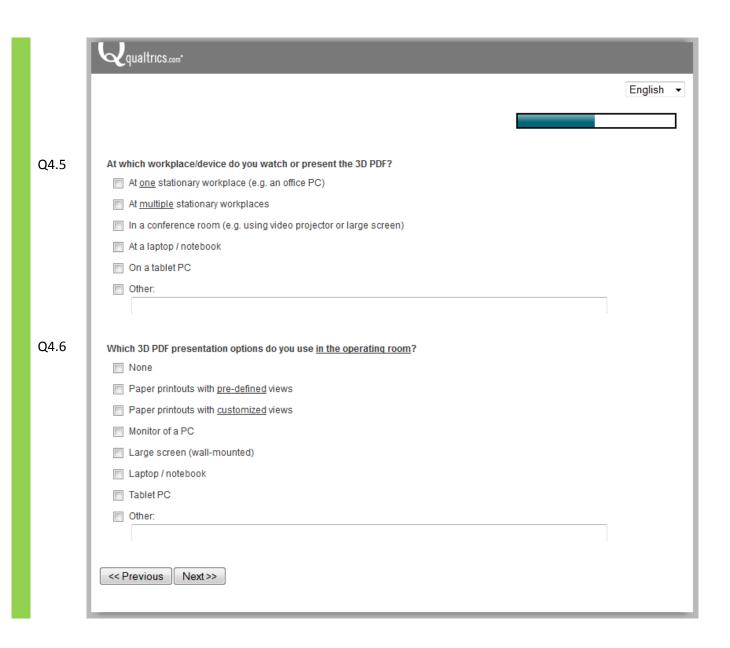
How often do you use each report format?

	Always	Often	Sometimes	Rarely	Never	I do not know this
2D PDF	0	0	0	0	0	0
3D PDF	©	0	0	0	0	0
Liver Viewer / Explorer	0	0	©	0	0	

<< Previous Next >>

Part 2a – for 3D PDF users only (Participant did *not* select "Never" or "I do not know this" for question Q3.4 / Row "3D PDF").

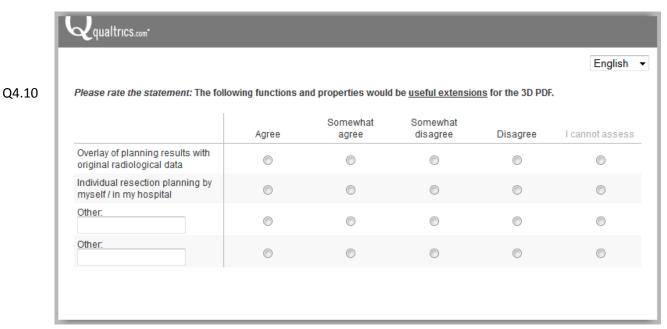


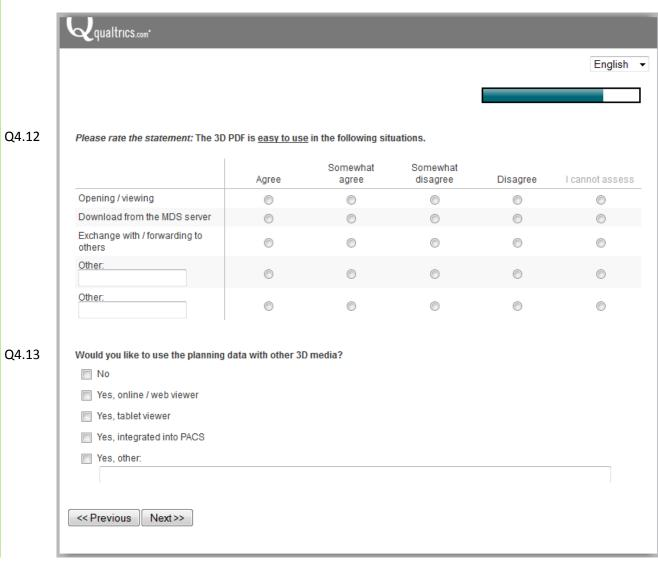


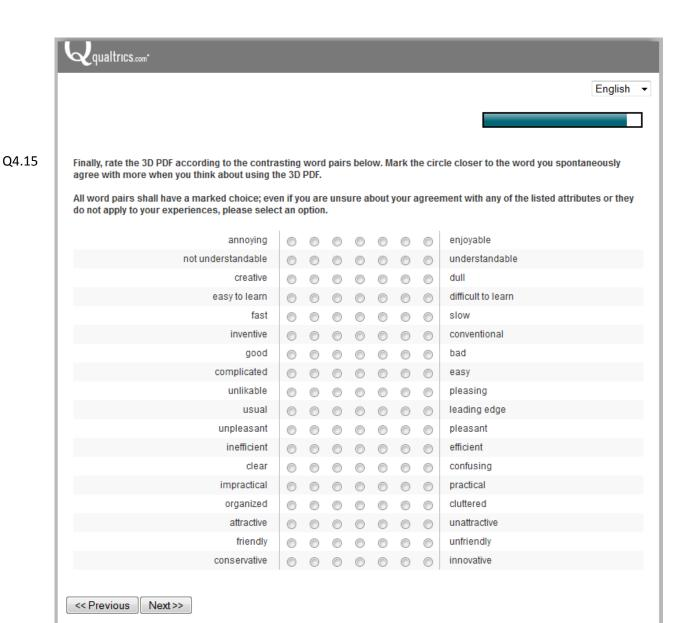
					English		
Please rate the statement: The foll	owing functions a	nd characteristics o	teristics of the 3D PDFs are <u>useful</u> .				
	Agree	Somewhat agree	Somewhat disagree	Disagree	I cannot asse		
Interactive zooming and viewing of the 3D model from all directions	0	0	0	0	©		
Interactive selection of different views and resection proposals	0	0	©	0	0		
Interactive show/hide of the liver parenchyma	0	0	©	0	0		
Tables and informational text for case summary	0	0	©	0	0		
Tables and informational text for the currently selected 3D view	0	0	0	0	0		
Summary of all information in one page (without scrolling)	0	0	©	0	0		
Grouping of all information in one file	0	0	0	0	0		
Independence of pre-installed dedicated software (except Adobe Reader)	0	0	0	0	0		
Other:	0	0	©	0	0		
Other:	0	0	©	0	0		

Q4.8

<< Previous Next >>







Part 2b – for non 3D PDF users only (Participant selected "Never" or "I do not know this" for question Q3.4 / Row "3D PDF").



					Eng
The 3D PDF provides some functio	ns and features no	ot offered by the 2D P	DF or the Liver View	er.	
If you were to use the 3D PDF - ple	ease rate the state	ement: The following	functions and cha	acteristics of the	e 3D PDFs are <u>u</u>
	Agree	Somewhat agree	Somewhat disagree	Disagree	I cannot ass
Interactive zooming and viewing of the 3D model from all directions	0	0	0	0	0
Interactive selection of different views and resection proposals	0	0	0	0	0
Interactive show/hide of the liver parenchyma	0	0	©	0	0
Tables and informational text for case summary	0	0	©	0	0
Tables and informational text for the currently selected 3D view	0	0	0	0	0
Summary of all information in one page (without scrolling)	0	0	©	0	0
Grouping of all information in one file	0	0	©	©	0
Independence of pre-installed dedicated software (except Adobe Reader)	0	0	©	©	0

Part 3 – for all interviewees.

