

Farm Dog Survey

About this survey

This survey is confidential. It should take about 15 minutes to complete. It is important that all questions are answered. The aim of this survey is to investigate the use of stock <u>herding</u> dogs in Australia.

By completing this survey you will be contributing to our knowledge of farm dogs and their handlers. The information you provide will allow us to give the industry an overview of current farm dog usage and will assist with ongoing research.

Completing this survey

Please return this survey in the reply-paid envelope. If you would prefer to complete the on-line version of the survey, it is available at:

http://svdnev.edu.au/vetscience/research/animal behaviour/farmdog/surveys.shtml

You are not obliged to leave your personal details. However, if you would like the opportunity to win a share in over \$1,000 worth of Bonnie Working Dog dry food please fill in your contact details when asked. Your identity will be recorded separately from your survey responses.

Section 1. Property

| If you have several properties and use working dogs most often work on. | dogs, please answer the questions for the property your |
|---|--|
| What is the size of your property in hectares? | □Less than 500 □500 - 1 000 □1 001 - 3 000 □3 001 - 7 000 □7 001 - 15 000 □15 001 - 30 000 □More than 30 000 |
| Please indicate the number of each type of livest | tock on the property. |
| Cattle | e □Nil □Less than 100 |

 $\Box 100 - 500$

| | Sheep Other. | ☐ 501 - 1 500 ☐ 1 501 - 3 000 ☐ 3 001 - 8 000 ☐ More than 8 000 ☐ Nil ☐ Less than 500 ☐ 500 - 2 000 ☐ 2 001 - 5 000 ☐ 5 001 - 10 000 ☐ 10 001 - 25 000 ☐ More than 25 000 | |
|--|-----------------|---|--|
| | Please specify_ | | |
| | | | |
| In what state is the property? | | □ACT □NSW □NT □QLD □SA □TAS □VIC □WA | |
| Section 2. About your dog | gs | | |
| | | | |
| How many dogs do you currently have <u>in</u> | work? | □Nil □1 □2 □3 □4 □5 | □6 □7 □8 □9 □10 □More than 10 |
| Please now focus on the dog(s) you work submit details for one, two or three dogs. dogs proceed to section 3 on page 8. | | | |
| Dog 1 | | | |
| What sex is this dog? | | ☐ Male entire ☐ Male desexed ☐ Female entire ☐ Female desexed | |
| How old is this dog to the closest year? | | □ Less than 1 □ 1 □ 2 □ 3 □ 4 □ 5 □ 6 | ☐7 ☐8 ☐9 ☐10 ☐11 ☐12 ☐Older than 12 |
| What breed is this dog? | | □Kelpie | □Kelpie cross |

| | □ Border collie □ Coolie □ Cattle dog □ Other Please specify | ☐ Border collie cross ☐ Coolie cross ☐ Cattle dog cross |
|---|---|--|
| What colour is this dog? | □Black □Black & tan □Black & white □Red □Red & tan □Red merle □Blue □Blue □Blue & tan □Other Please specify | □ Blue merle □ Brown □ Brown & white □ Fawn □ Fawn & tan □ Cream (yellow) □ Chocolate □ Black, white & tan |
| What type of work do you mostly use this dog for? | □Yard (forcing) □Mustering □Both (all-rounder) □Trials only | |
| What stock does this dog work with? Select all that apply. | □Sheep □Cattle □Goats □Other. Please specify_ | |
| How is this dog housed? | ☐ Individual shelter on o ☐ Individual shelter with ☐ Individual cage ☐ Group cage ☐ Group shelter with yar ☐ Indoors with humans | n yard/pen |
| What have been the approximate non-routine veterinary c | osts for this dog in the pa | st five years? |
| | □\$0 □Less than \$500 □\$500 - \$2 000 □More than \$2 000 | |
| Is this dog insured? | □Yes | \Box No |
| Where did you acquire this dog? | ☐ Own breeding program ☐ External breeder ☐ Other. Please specify | |
| If this is a self-bred dog, please skip the next <u>three</u> questic If acquired from an external source: | ons and continue from the | question marked with * |
| What age was it acquired? | ☐ Less than 8 weeks ☐ 8 - 12 weeks ☐ 3 - 6 months ☐ Older than 6 months | |

| What level of training did it have when acquired? | □Unstarted □Started □Fully trained | |
|---|---|--|
| How much did you pay for this dog? | □\$0 □Less than \$500 □\$500 - \$1 000 | □\$1 001 - \$2 000 □\$2 001 - \$5 000 □More than \$5 000 |
| *Does this dog compete in trials? | □Yes | \square No |
| If no , proceed to the questions for Dog 2 or to section 3 or | n page 8. | |
| If yes: | | |
| What type of trials? | □Utility □Yard □3-sheep □Cattle | |
| In approximately how many trials has the dog competed? | □1 - 3 □4 - 6 □7 - 9 □10 - 15 □ Over 15 | |
| What is the highest division this dog has competed in? | □Novice □Improver □Open | |
| What is the highest place they have been awarded in the h | ighest division they have | competed? |
| | ☐ Has not placed ☐ First ☐ Second ☐ Third | |
| If there is a second dog you work with that you would like not, then proceed to section 3 on page 8. | to give us details on, plea | se continue with Dog 2 . If |
| Dog 2 | | |
| What sex is this dog? | □Male entire □Male desexed □Female entire □Female desexed | |
| How old is this dog to the closest year? | □Less than 1 □1 □2 □3 □4 □5 | □7 □8 □9 □10 □11 □12 □Older than 12 |

| What breed is this dog? | □Kelpie □Border collie □Coolie □Cattle dog □Other Please specify | ☐ Kelpie cross ☐ Border collie cross ☐ Coolie cross ☐ Cattle dog cross |
|---|---|--|
| What colour is this dog? | □Black □Black & tan □Black & white □Red □Red & tan □Red merle □Blue □Blue □Blue & tan □Other Please specify | □Blue merle □Brown □Brown & white □Fawn □Fawn & tan □Cream (yellow) □Chocolate □Black, white & tan |
| What type of work do you mostly use this dog for? | □Yard (forcing) □Mustering □Both (all-rounder) □Trials <u>only</u> | |
| What stock does this dog work with? Select all that apply. | □Sheep □Cattle □Goats □Other. Please specify_ | |
| How is this dog housed? | ☐ Individual shelter on o ☐ Individual shelter wit ☐ Individual cage ☐ Group cage ☐ Group shelter with ya ☐ Indoors with humans | h yard/pen |
| What have been the approximate <u>non-routine</u> veterinary | costs for this dog in the pa | st five years? |
| | □\$0 □Less than \$500 □\$500 - \$2 000 □More than \$2 000 | |
| Is this dog insured? | □Yes | □No |
| Where did you acquire this dog? | □Own breeding progra □External breeder □Other. Please specify_ | |
| If this is a self-bred dog, please skip the next <u>three</u> questi If acquired from an external source: | ons and continue from the | e question marked with * |
| What age was it acquired? | ☐ Less than 8 weeks ☐ 8 - 12 weeks ☐ 3 - 6 months | |

| | □ Older than 6 months | |
|--|---|--|
| What level of training did it have when acquired? | □Unstarted □Started □Fully trained | |
| How much did you pay for this dog? | □\$0 □Less than \$500 □\$500 - \$1 000 | □\$1 001 - \$2 000 □\$2 001 - \$5 000 □More than \$5 000 |
| *Does this dog compete in trials? | □Yes | \square No |
| If \mathbf{no} , proceed to the questions for $\mathbf{Dog}\ 3$ or to $\mathbf{section}\ 3$ or | n page 8. | |
| If yes: | | |
| What type of trials? | □Utility □Yard □3-sheep □Cattle | |
| In approximately how many trials has the dog competed? | □1 - 3 □4 - 6 □7 - 9 □10 - 15 □0ver 15 | |
| What is the highest division this dog has competed in? | □Novice □Improver □Open | |
| What is the highest place they have been awarded in the h | ighest division they have | competed? |
| | □ Has not placed □ First □ Second □ Third | |
| If there is a third dog you work with that you would like to then proceed to section 3 on page 8. | give us details on, please | continue to Dog 3 . If not |
| Dog 3 | | |
| What sex is this dog? | □Male entire □Male desexed □Female entire □Female desexed | |
| How old is this dog to the closest year? | □Less than 1 □1 □2 □3 □4 □5 □6 | □7 □8 □9 □10 □11 □12 □Older than 12 |

| What breed is this dog? | □Kelpie □Border collie □Coolie □Cattle dog □Other Please specify | ☐ Kelpie cross ☐ Border collie cross ☐ Coolie cross ☐ Cattle dog cross |
|--|---|--|
| What colour is this dog? | □Black □Black & tan □Black & white □Red □Red & tan □Red merle □Blue □Blue □Blue & tan □Other Please specify | □Blue merle □Brown □Brown & white □Fawn □Fawn & tan □Cream (yellow) □Chocolate □Black, tan & white |
| What type of work do you mostly use this dog for? | □Yard (forcing) □Mustering □Both (all-rounder) □Trials <u>only</u> | |
| What stock does this dog work with? Select all that apply. | □Sheep □Cattle □Goats □Other. Please specify_ | |
| How is this dog housed? | ☐ Individual shelter on o ☐ Individual shelter wit ☐ Individual cage ☐ Group cage ☐ Group shelter with ya ☐ Indoors with humans | h yard/pen |
| What have been the approximate <u>non-routine</u> veterinary | costs for this dog in the pa | st five years? |
| | □\$0 □Less than \$500 □\$500 - \$2 000 □More than \$2 000 | |
| Is this dog insured? | □Yes | □No |
| Where did you acquire this dog? | □Own breeding progra □External breeder □Other. Please specify_ | |
| If this is a self-bred dog, please skip the next <u>three</u> questif acquired from an external source: | ons and continue from the | e question marked with * |
| What age was it acquired? | □Less than 8 weeks □8 – 12 weeks | |

| Mark and a construction of the land of the construction of the con | \Box 3 – 6 months \Box 0lder than 6 months | |
|--|---|--|
| What level of training did it have when acquired? | □Unstarted □Started □Fully trained | |
| How much did you pay for this dog? | □\$0 □Less than \$500 □\$500 - \$1 000 | □\$1 000 - \$2 000 □\$2 000 - \$5 000 □ More than \$5 000 |
| *Does this dog compete in trials? | □Yes | \square No |
| If no , proceed to section 3 . | | |
| If yes: | | |
| What type of trials? | □Utility □Yard □3-sheep □Cattle | |
| In approximately how many trials has the dog competed? | □1 - 3 □4 - 6 □7 - 9 □10 - 15 □0ver 15 | |
| What is the highest division this dog has competed in? | □Novice □Improver □Open | |
| What is the highest place they have been awarded in the h | ighest division they have | competed? |
| | ☐ Has not placed ☐ First ☐ Second ☐ Third | |
| Section 3. Breeding | | |
| Do you breed working dogs? | □Yes | \square No |
| If no , proceed to section 4 on page 9. If yes , complete section 3 . | | |
| Which breed(s)? | ☐ Kelpie ☐ Border collie ☐ Coolie ☐ Cattle dog ☐ Other Please specify | ☐ Kelpie cross ☐ Border collie cross ☐ Coolie cross ☐ Cattle dog cross |
| What is the purpose of your breeding program? | □ Professional breeding □ Service own needs on | |

| | \square Hobby | |
|--|--|--------------------------|
| What type, or types, of dogs do you aim to produce? | □Trial (arena) □Yard (forcing) □Utility (all-rounder) | |
| How many litters do you usually breed each year? | □Less than 1 □1 □2 □3 | □4 □5 □More than 5 |
| How many stud males do you have in your breeding progra | am? | |
| | □1 □2 □3 | □4 □5 □More than 5 |
| How many bitches do you have in your breeding program? | □1 □2 □3 | □4 □5 □More than 5 |
| What is the closest relative you would be prepared to bree | d to your bitch? | |
| At what age do your pups usually go to new homes? | ☐ Father ☐ Uncle ☐ Grandfather ☐ Great-grandfather ☐ Unrelated dog only ☐ Less than 8 weeks | |
| | □8 - 12 weeks □Older than 12 weeks | |
| What is the average sale price for your pups? | | |
| Unstarted: | □Less than \$300 □\$300 - \$600 □More than \$600 | |
| Started: | □ Not applicable □ Less than \$600 □ \$600 - \$2 000 □ \$2 001 - \$4 000 □ More than \$4 000 | |
| Section 4.Work | | |
| At <u>peak</u> times, how much time does your top dog spend wo | orking on average? | |
| Each day: | □ Less than 2 hours □ 2 - 4 hours □ 4 - 6 hours □ More than 6 hours | |

| Each week: | □1 day | □5 days |
|---|--|--------------------|
| | □2 days | □6 days |
| | □3 days | □7 days |
| | □4 days | |
| At off –peak times, how often are your dogs exercised (inc | luding time spent off-chai | n or out of cage)? |
| | ☐Less than weekly | |
| | □Weekly | |
| | ☐ Twice weekly | |
| | \Box 3 – 5 times each week | |
| | \square Daily | |
| | ☐ At least twice daily | |
| When mustering or droving, how do you usually accompany | ny your dog(s)? | |
| Select all that apply. | □ Not applicable | |
| | □ On foot | |
| | □Horseback | |
| | □Motorbike | |
| | □Vehicle | |
| | | |
| Section 5.Outcomes | | |
| | | |
| Have you ever culled or dismissed a working dog before re | etirement or injury? □Yes | □No |
| | ⊔ies | □NO |
| Of the dogs you acquire or retain for work, what percentage become successful working dogs? | | |
| | ☐Less than 50% | |
| | □50 - 64% | |
| | □65 - 79% | |
| | □80 - 99% | |
| | □100% | |
| | | |
| Dishonourable discharges (dogs dismissed before old | age or injury). | |
| Please now focus on the last dog you had <u>in training</u> that you did not retain as a working dog. You will have the opportunity to answer the questions for up to three dogs. If you have not dismissed any dogs prior to retirement please proceed to honourable discharge | | |
| questions on page 11. | | |
| Dog 1 | | |
| What is the main reason this dog was dismissed? | ☐ Health problems ☐ Inadequate fitness or : ☐ Lack of working instin ☐ Temperament problem ☐ Training problems | ct/natural ability |
| At what age was this dog dismissed? | ☐ Less than 3 months \Box 3 – 6 months \Box 6 – 12 months | |

| | ☐ More than 12 months |
|--|---|
| What was the destination of the dog after dismissal? | ☐ Euthanasia ☐ Retained for another purpose ☐ Rehomed for another purpose |
| If there is a second dog you have dismissed (dishonourable please continue, otherwise, proceed to Honourable disch | |
| Dog 2 | |
| What is the main reason this dog was dismissed? | ☐ Health problems ☐ Inadequate fitness or stamina ☐ Lack of working instinct/natural ability ☐ Temperament problems ☐ Training problems |
| At what age was this dog dismissed? | ☐ Less than 3 months ☐ 3 – 6 months ☐ 6 – 12 months ☐ More than 12 months |
| What was the destination of the dog after dismissal? | ☐ Euthanasia ☐ Retained for another purpose ☐ Rehomed for another purpose |
| If there is a third dog you have dismissed (dishonourable of please continue, otherwise, proceed to Honourable disch | |
| Dog 3 | |
| What is the main reason this dog was dismissed? | ☐ Health problems ☐ Inadequate fitness or stamina ☐ Lack of working instinct/natural ability ☐ Temperament problems ☐ Training problems |
| At what age was this dog dismissed? | □ Less than 3 months □ 3 - 6 months □ 6 - 12 months □ More than 12 months |
| What was the destination of the dog after dismissal? | ☐ Euthanasia ☐ Retained for another purpose ☐ Rehomed for another purpose |
| Honourable Discharges (dogs that were retired) | |
| Please answer the following questions for the last <u>successfi</u> ceased work prematurely. You will have the opportunity to answer the questions for | |
| Dog 1 | |
| Why was the dog retired? | □ Old age □ Sudden death |

| | □Injury □Illness □Loss of interest in wor □Developed behavioura | |
|--|---|-------------------------------------|
| At what age was this dog retired, to the closest year? | □1 □2 □3 □4 □5 □6 □7 | □8 □9 □10 □11 □12 □13 □More than 13 |
| What was the dog's destination after retirement? | □ Euthanasia □ Retained for another u □ Rehomed □ Not applicable (decease | |
| If there is a second dog you have retired (honourable dischedation) continue, otherwise, proceed to section 6 on page 13. | narge) that you can answe | er questions on please |
| Dog 2 | | |
| Why was the dog retired? | □Old age □Sudden death □Injury □Illness □Loss of interest in wor | |
| At what age was this dog retired, to the closest year? | □1 □2 □3 □4 □5 □6 □7 | □8 □9 □10 □11 □12 □13 □More than 13 |
| What was the dog's destination after retirement? | □Euthanasia □Retained for another use e.g. pet or stud □Rehomed □Not applicable (deceased) | |
| If there is a third dog you have retired (honourable discha continue, otherwise, proceed to section 6 on page 13. | rge) that you can answer | questions on please |
| Dog 3 | | |
| Why was the dog retired? | □ Old age □ Sudden death □ Injury □ Illness □ Loss of interest in wor | |

| At what age was this dog retired, to the closest year? | $\Box 1$ | $\square 8$ |
|--|------------------------------------|----------------------|
| | $\Box 2$ | □9 |
| | $\square 3$ | $\Box 10$ |
| | □4 | □11 □ |
| | □5 | □12 |
| | □6 □- | □13 |
| | □7 | ☐ More than 13 |
| What was the dog's destination after retirement? | □Euthanasia | |
| | Retained for another u | ise e.g. pet or stud |
| | Rehomed | |
| | □Not applicable (deceas | sed) |
| Section 6. Training | | |
| If | | |
| If you have <u>unstarted</u> dogs, in general, how long does it talk standard? | te you to train them to a co | ompetent working |
| | ☐I don't obtain unstarte | d dogs |
| | \square Less than 7 days | |
| | \Box 1 – 4 weeks | |
| | \Box 1 – 3 months | |
| | \Box 3 – 6 months | |
| | \Box 6 – 12 months | |
| | □ Over 1 year | |
| If you have <u>started</u> dogs, in general, how long does it take standard? | you to train them to a com | petent working |
| | ☐ I don't obtain unstarte | d dogs |
| | \square Less than 7 days | |
| | \Box 1 – 4 weeks | |
| | \Box 1 – 3 months | |
| | \square 3 – 6 months | |
| | \Box 6 – 12 months | |
| | □ Over 1 year | |
| | | |
| Are your dogs formally assessed (using documentation)? Select all that apply. | | |
| | \square No, at no stage | |
| | \square Yes, prior to training | |
| | \square Yes, during training | |
| | \square Yes, at the end of train | ing |
| | \square Yes, during their work | ing career |
| How much time is spent with the dog during an average tr | aining session? | |
| | ☐I don't have formal tra | ining sessions |
| | ☐ Less than 15 minutes | G |
| | \Box 15 – 30 minutes | |
| | \square 30 – 60 minutes | |
| | ☐ Greater than 1 hour | |
| | | |

How many sessions per month do you spend training an individual dog?

| | □I don't have formal training sessions $□$ Less than 8 $□$ 8 – 15 | | |
|---|---|--|--|
| | □16 - 30 | | |
| | ☐ More than 30 | | |
| Which of the following equipment do you use in training? Select all that apply. | | | |
| | ☐ Stick/garden rake ☐ Flat collar | | |
| | □ Body harness □ Check chain | | |
| | ☐Toy/Article/Dummy ☐Clicker☐Shock (electric) collar ☐Whistle | | |
| | ☐ Head harness (Halti) ☐ Toy/article | | |
| | ☐ Martingale (limited slip collar) | | |
| | Other | | |
| | Please specify | | |
| What rewards do you use in training? | \square No rewards | | |
| Select all that apply. | ☐ Allowing continued work with stock | | |
| | ☐ Food treats | | |
| | □ Patting □ Verbal praise | | |
| | _ verbui pruise | | |
| What correction do you use in training? | □ No correction | | |
| Select all that apply. | ☐ Ceasing work with stock | | |
| | ☐ Physical correction ☐ Verbal correction | | |
| | □ verbar correction | | |
| How have you obtained your dog training and handling kn Select all that apply. $ \\$ | | | |
| | ☐ From experience | | |
| | ☐ Books and manuals ☐ At dog training schools | | |
| | ☐ Completion of a certified course | | |
| | State the name of the qualification | | |
| | | | |
| Section 7. Costs | | | |
| Please estimate the average <u>yearly cost per dog</u> of feeding | and <u>routine</u> health care. | | |
| | □Less than \$400 | | |
| | □\$400 - \$800 | | |
| | □\$801 - \$1 500 | | |
| | ☐ More than \$1 500 | | |
| What is the maximum amount you would consider spending serious illness or injury to allow it to return to work? | ng on your best working dog to treat it for a | | |
| . • | □\$200 or less | | |
| | □\$200 - \$500 | | |
| | □\$501 - \$1 000 | | |
| | \$\square\$1 001 - \$2 000 | | |
| | □\$2 001 - \$5 000 □More than \$5 000 | | |
| | LIMOIC CHAIL 45 000 | | |

Section 8. Selection

| | ☐ No, I don't make choices based on type |
|------------------------------------|--|
| | □Body shape/size |
| | Please specify |
| | ☐ Head shape/size |
| | Please specify |
| | □Ear shape |
| | Please specify |
| | □Height |
| | Please specify |
| | □Eye colour |
| | Please specify |
| | □ Coat colour |
| | Please specify |
| | □Other |
| | Please specify |
| Section 9. Canine Behaviour Traits | |

Working manoeuvres


While considering an <u>average</u> working dog, please indicate by circling one of the five marks on the scale, how difficult it is to train the following working manoeuvres.

Several of these terms may not be in common usage. Please do not rate in manoeuvres you are not familiar with. They can be left blank.

Cast Force Extremely Easy — Almost Impossible Gathering Extremely Easy |-----→ Almost Impossible Cover Extremely Easy |-----Almost Impossible Back Almost Impossible Extremely Easy |-----Bark Extremely Easy |-----Almost Impossible Bite

| Extremely | Easy | + | | | Almost Impossible |
|-------------|---|---------------------|-------------------|--|-------------------|
| Heading | | | | | |
| Extremely | Easy | | | | Almost Impossible |
| Hold | | | | | |
| Extremely | Easy | | | | Almost Impossible |
| Balance | | | | | |
| Extremely | Easy | + | | | Almost Impossible |
| Drive | | | | | |
| Extremely | Easy | | | | Almost Impossible |
| Break | | | | | |
| Extremely | Easy | + | - | | Almost Impossible |
| Width | | | | | |
| Extremely | Easy | + | | | Almost Impossible |
| Pull | | | | | |
| Extremely | Easy | | | | Almost Impossible |
| Lift | | | | | |
| Extremely | Easy | | | | Almost Impossible |
| Draw | | | | | |
| Extremely | Easy | + | | | Almost Impossible |
| | | | | | |
| | e following questions for r the same question up | | | • | • |
| Please indi | cate by circling one of t es. | the five marks on | the scale, how va | luable you consid | ler the following |
| Please mar | k the box for the first t | ype of dog you ar | e referring to. | | |
| 1. 🗆 | All-rounder (utility) | \square Mustering | □Trial(Arena) | □Yard | |
| Cast | | | | | |
| No | value | | | | Highly valuable |
| Force | | | | | |
| No | value | + | | | Highly valuable |

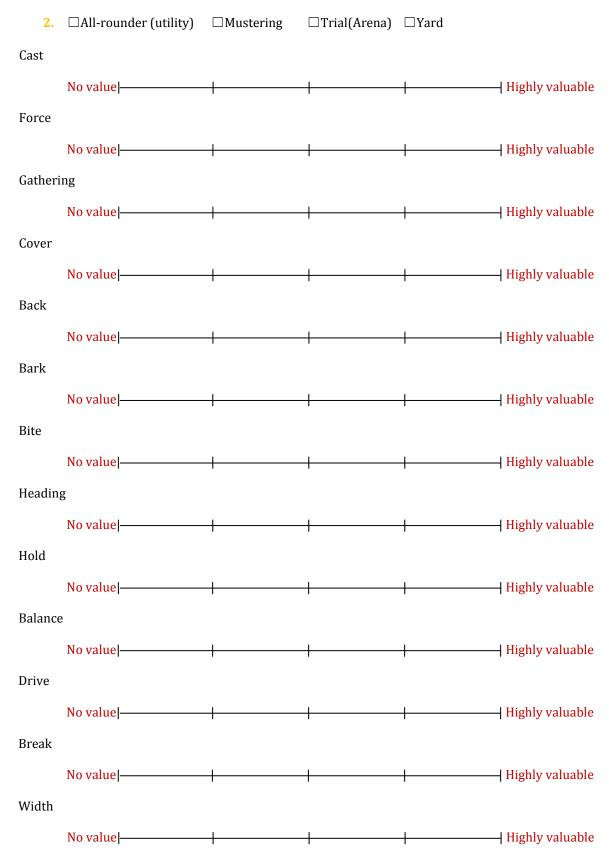
Gathering

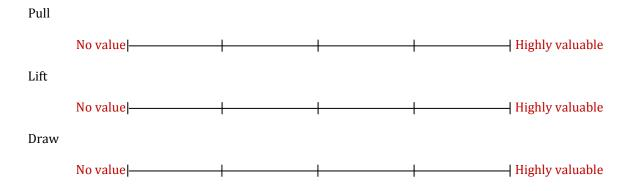


If you have experience with another type of working dog please answer this question again. Otherwise, proceed to the **Working attributes** section on page 20.

Please indicate by circling one of the five marks on the scale, how valuable you consider the following manoeuvres.

Please mark the box for the second type of dog you are referring to.



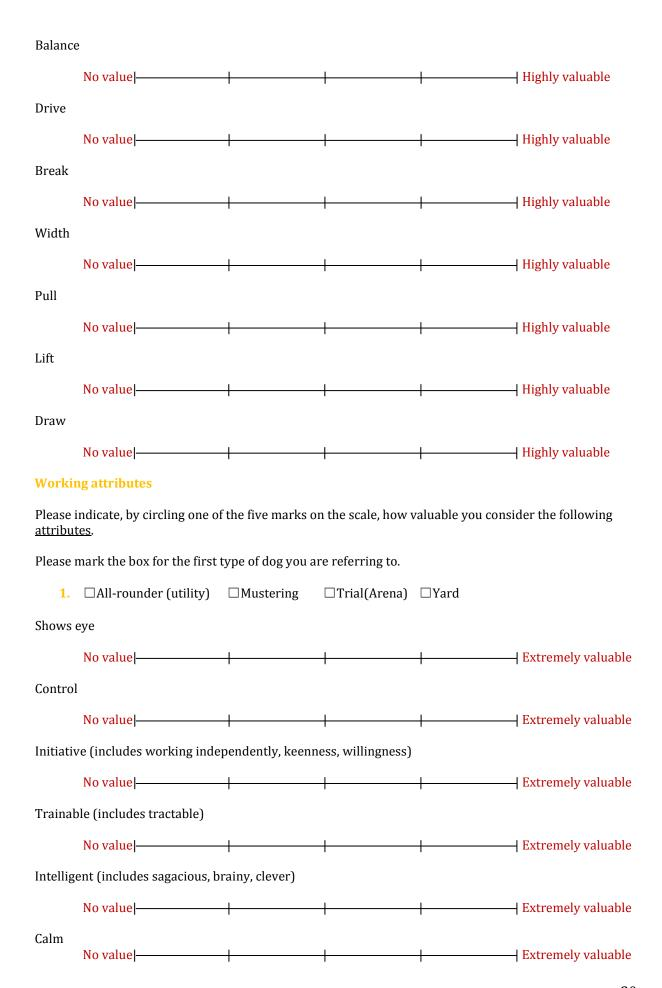


If you have experience with another type of working dog please answer this question again. Otherwise, proceed to the **Working attributes** section on page 20.

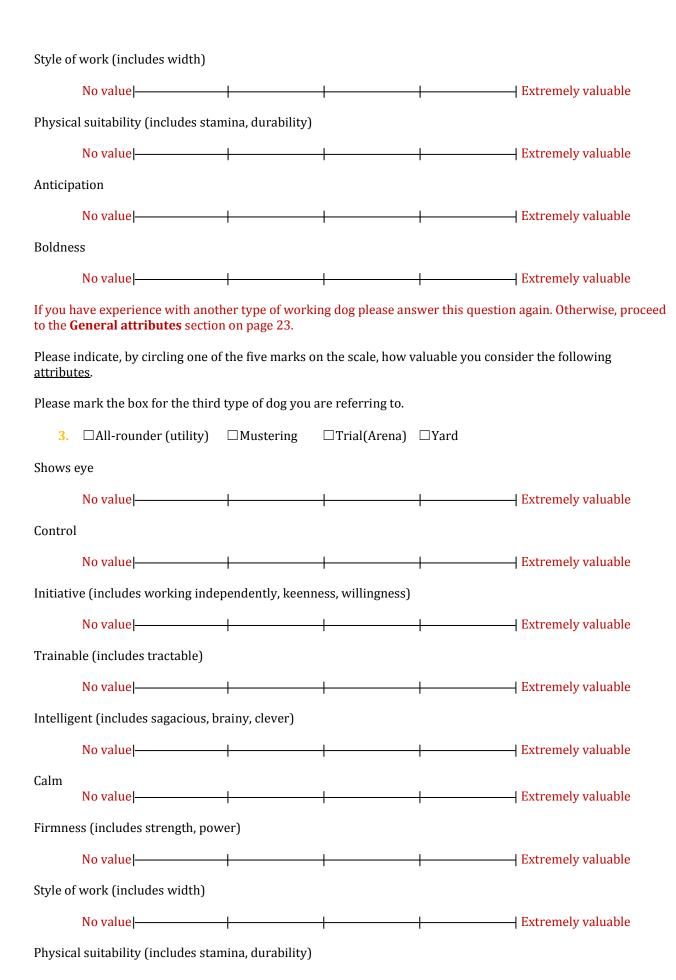
Please indicate by circling one of the five marks on the scale, how valuable you consider the following manoeuvres.

Please mark the box for the third type of dog you are referring to.

| 3. | \square All-rounder (utility) | \square Mustering | \Box Trial(Arena) | \square Yard | |
|---------|---------------------------------|---------------------|---------------------|----------------|---------------------|
| Cast | | | | | |
| | No value | + | - | + | —— Highly valuable |
| Force | | | | | |
| | No value | + | - | + | —— Highly valuable |
| Gatheri | ing | | | | |
| | No value | + | + | + | —— Highly valuable |
| Cover | | | | | |
| | No value | + | + | + | —— Highly valuable |
| Back | | | | | |
| | No value | + | - | + | —— Highly valuable |
| Bark | | | | | |
| | No value | + | + | + | —— Highly valuable |
| Bite | · | • | · | • | |
| | No value | 1 | + | 1 | —— Highly valuable |
| Headin | | ' | • | • | 1 0 7 |
| | No value | - | | 1 | —— Highly valuable |
| Hold | 1 | ı | • | 1 | 103 (4444010 |
| 11010 | No value | -1 | | 1 | —— Highly valuable |
| | 110 14140 | I | I | 1 | inging variable |

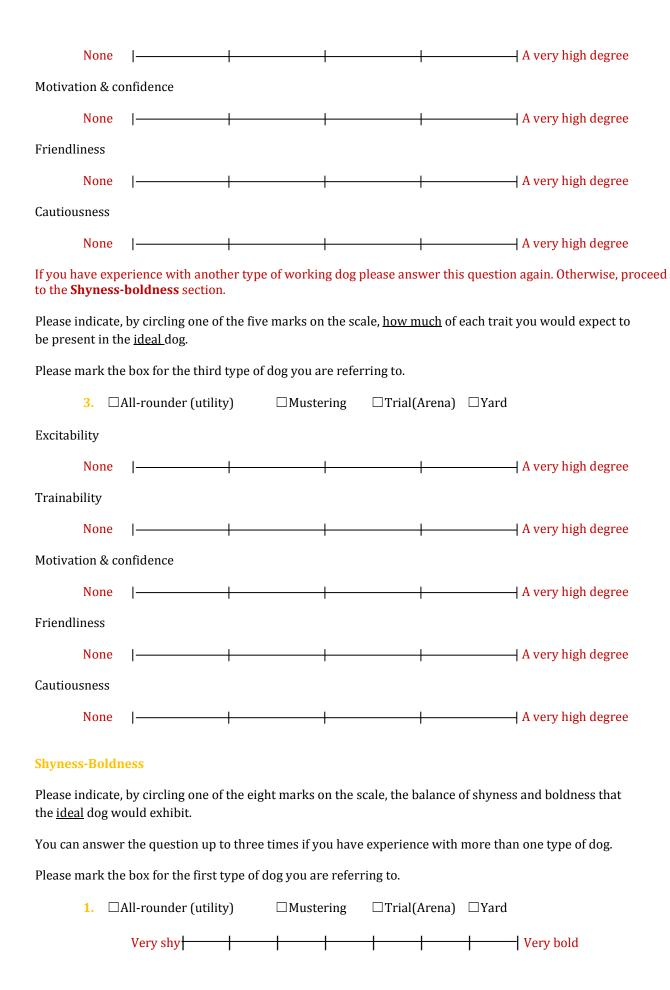


| Firmnes | ss (includes strength, pov | ver) | | | |
|-----------------------|--|---------------------|--|-------|--------------------|
| | No value | + | | | Extremely valuable |
| Style of | work (includes width) | | | | |
| | No value | - | | | Extremely valuable |
| Physical | l suitability (includes sta | nina, durability) | | | |
| | No value | + | | - | Extremely valuable |
| Anticipa | ation | | | | |
| | No value | + | + | - | Extremely valuable |
| Boldnes | SS | | | | |
| | No value | + | + | | Extremely valuable |
| Please ii attribut | eneral attributes section and icate, by circling one oes. The box for the second ark the box for the second attributes. | f the five marks or | | | der the following |
| 2. | □All-rounder (utility) | \square Mustering | □Trial(Arena) | □Yard | |
| Shows e | eye | | | | |
| | No value | - | | | Extremely valuable |
| Control | | | | | |
| | No value | + | + | + | Extremely valuable |
| Initiativ | re (includes working inde | pendently, keenne | ess, willingness) | | |
| | No value | + | 1 | + | Extremely valuable |
| Trainab | le (includes tractable) | | | | |
| | No value | + | + | 1 | Extremely valuable |
| Intellige | ent (includes sagacious, b | rainy, clever) | | | |
| | No value | + | | - | Extremely valuable |
| Calm | No value | + | | | Extremely valuable |
| Firmnes | ss (includes strength, pov | ver) | | | |
| | No value | + | + | + | Extremely valuable |



| No value | - | | | Extremely valuable | |
|---|-------------------|-------------------------|--------------------|---------------------------|--|
| Anticipation | | | | | |
| No value | | | | Extremely valuable | |
| Boldness | | | | | |
| No value | | | | Extremely valuable | |
| General attributes | | | | | |
| Please indicate, by circling one of the present in the <u>ideal</u> dog. | the five marks on | the scale, <u>how m</u> | uch of each trait | you would expect to | |
| You will have the opportunity to a than one environment. | nswer the questi | on up to three tin | nes if you have ex | perience in more | |
| Please mark the box for the first ty | pe of dog you are | e referring to. | | | |
| 1. \Box All-rounder (utility | r) □Muste | ring \Box Trial(A | Arena) □Yard | | |
| Excitability | | | | | |
| None | - | | | A very high degree | |
| Trainability | | | | | |
| None | | | | A very high degree | |
| Motivation & confidence | | | | | |
| None | - | | | A very high degree | |
| Friendliness | | | | | |
| None | - | | | A very high degree | |
| Cautiousness | | | | | |
| None | 1 | | | A very high degree | |
| If you have experience with anoth to the Shyness-boldness section of | | g dog please ansv | wer this question | again. Otherwise, proceed | |
| Please indicate, by circling one of the present in the <u>ideal</u> dog. | the five marks on | the scale, <u>how m</u> | uch of each trait | you would expect to | |
| Please mark the box for the second type of dog you are referring to. | | | | | |
| 2. □All-rounder (utility) □ Mustering □ Trial(Arena) □ Yard | | | | | |
| Excitability | | | | | |
| None | | | | A very high degree | |

Trainability



If you have experience with another type of working dog please answer this question again. Otherwise, proceed to the section 10.

Please indicate, by circling one of the eight marks on the scale, the balance of shyness and boldness that the <u>ideal</u> dog would exhibit.

Please mark the box for the second type of dog you are referring to.

has few artistic interests.

 \square Disagree

 \square Neutral

 \square Agree \square Strongly agree

| 2. | \square All-rounder (uti | lity) | \square Musterin | g \Box Tı | rial(Arena) | \square Yard | |
|-----------------------------------|---------------------------------------|--------------|--------------------|------------------|--------------------------|----------------|-----------------------------|
| | Very shy | - | + + | - | - | + | Very bold |
| If you have to the section | | other type | of working o | log please | answer thi | s questio | n again. Otherwise, proceed |
| | ate, by circling one g would exhibit. | of the eigh | t marks on t | he scale, t | he balance | of shynes | ss and boldness that |
| Please mark | the box for the thin | rd type of c | log you are | referring t | 0. | | |
| 3. | \square All-rounder (uti | lity) | □Musterin | g □Tı | rial(Arena) | □Yard | |
| | Very shy | - | + + | - | - | + | ⊢ Very bold |
| | | | | | | | |
| | | | | | | | |
| Section | 10. About y | ou | | | | | |
| What is you | r age? | | | □18 | 3 - 29 | | |
| | | | | | 0 - 39 | | |
| | | | | |) – 49) – 59 | | |
| | | | | | 0 – 70 | | |
| | | | | □ O [,] | ver 70 | | |
| Are you mal | le or female? | | | Male | | □Fema | ile |
| | the terms below in the numbers 1 (mo | | | | | ew your w | vorking dog(s). In the |
| | | | | □As | s a workpla | ce resour | ce only |
| | | | | | s employees | | |
| | | | | | s workmate s companio | | |
| | | | | | - | | |
| Please selec | t the answer which | reflects ho | w strongly | ou agree | or disagree | with the | following statements. |
| I see myself | as someone who | | | | | | |

| ☐Strongly disagree | \square Disagree | \square Neutral | \square Agree | ☐Strongly agree | | | |
|---|-------------------------------|-------------------|-----------------|-----------------|--|--|--|
| does a thorough job. \Box Strongly disagree | □Disagree | □Neutral | □Agree | ☐Strongly agree | | | |
| tends to be lazy. □Strongly disagree | □Disagree | □Neutral | □Agree | ☐Strongly agree | | | |
| is outgoing, sociable. □Strongly disagree | □Disagree | □Neutral | □Agree | □Strongly agree | | | |
| is reserved. □Strongly disagree | □Disagree | □Neutral | □Agree | ☐Strongly agree | | | |
| is generally trusting. ☐ Strongly disagree | □Disagree | □Neutral | □Agree | ☐Strongly agree | | | |
| tends to find fault in othe ☐ Strongly disagree | ers. □Disagree | □Neutral | □Agree | ☐Strongly agree | | | |
| gets nervous easily. □ Strongly disagree | □Disagree | □Neutral | □Agree | ☐Strongly agree | | | |
| is relaxed, handles stress ☐ Strongly disagree | s well. □Disagree | □Neutral | □Agree | □Strongly agree | | | |
| is considerate and kind t \square Strongly disagree | o almost everyor □Disagree | ne. □Neutral | □Agree | □Strongly agree | | | |
| is curious about many di □Strongly disagree | fferent things. □Disagree | □Neutral | □Agree | □Strongly agree | | | |
| The end | | | | | | | |
| Thank you for completing this survey. If you would like to enter the draw to win a prize, please enter your details below. The terms and conditions of the prize draw are available on-line at: http://sydney.edu.au/vetscience/research/animal behaviour/farmdog/surveys.shtml | | | | | | | |
| Name: | | | | | | | |
| Address: | | | | | | | |
| | | | | | | | |
| Email: | | | | | | | |
| Telephone Number: | Telephone Number: | | | | | | |