

G OPEN ACCESS

Citation: Pedram A, Pedram P, Yusoff NB, Sorooshian S (2017) Development of closed–loop supply chain network in terms of corporate social responsibility. PLoS ONE 12(4): e0174951. https:// doi.org/10.1371/journal.pone.0174951

Editor: Yong Deng, Southwest University, CHINA

Received: November 17, 2016

Accepted: March 18, 2017

Published: April 6, 2017

Copyright: © 2017 Pedram et al. This is an open access article distributed under the terms of the Creative Commons Attribution License, which permits unrestricted use, distribution, and reproduction in any medium, provided the original author and source are credited.

Data Availability Statement: All relevant data are within the paper.

Funding: First author wishes to express his gratitude to the University of Malaya (Grant No. RP018B-13AET). Fourth author wishes to thank the University of Malaysia Pahang (Grant No. RDU140107).

Competing interests: The authors have declared that no competing interests exist.

RESEARCH ARTICLE

Development of closed–loop supply chain network in terms of corporate social responsibility

Ali Pedram¹*, Payam Pedram², Nukman Bin Yusoff³, Shahryar Sorooshian⁴

 Centre for Product Design and Manufacturing, Department of Mechanical Engineering, Faculty of Engineering, University of Malaya, Kuala Lumpur, Malaysia, 2 Department of Information Technology, Faculty of Electronic, Computer and Information Technology, Qazvin Islamic Azad University, Qazvin, Iran,
 Department of Mechanical Engineering, Faculty of Engineering, University of Malaya, Kuala Lumpur, Malaysia, 4 Faculty of Industrial Management, University of Malaysia Pahang, Gambang Kuantan, Pahang, Malaysia

* alipedram20@yahoo.com

Abstract

Due to the rise in awareness of environmental issues and the depletion of virgin resources, many firms have attempted to increase the sustainability of their activities. One efficient way to elevate sustainability is the consideration of corporate social responsibility (CSR) by designing a closed loop supply chain (CLSC). This paper has developed a mathematical model to increase corporate social responsibility in terms of job creation. Moreover the model, in addition to increasing total CLSC profit, provides a range of strategic decision solutions for decision makers to select a best action plan for a CLSC. A proposed multi-objective mixed-integer linear programming (MILP) model was solved with non-dominated sorting genetic algorithm II (NSGA-II). Fuzzy set theory was employed to select the best compromise solution from the Pareto-optimal solutions. A numerical example was used to validate the potential application of the proposed model. The results highlight the effect of CSR in the design of CLSC.

Introduction

Scholars, researchers, and policy makers have given tremendous attention to the importance of sustainable development. Taticchi et al. [1] provided a critical literature review to highlight the current status and future trend of sustainable supply chains in both academia and industries. Although the concept of sustainability has received great attention in the literature of supply chain and operations research, studies on the impact of corporate social responsibility (CSR) on sustainable development are less compared to other topics. Oh and Jeong [2] indicated that a sustainable supply chain is at the early stage and a closed-loop supply chain (CLSC) may be an initiative for major progress.

A CLSC has become an important topic [3] because of increased environmental concern and restrictive regulations introduced by governments. For instance, the European Parliament and the Council have established a regulation on waste electrical and electronic equipment— Directive 2012/19/EU [4]-which asked members of the European Union to make cogent changes in their development, production, and consumption behaviour. The regulation also asked for the reduction of wasteful consumption of natural resources and the prevention of pollution [5]. In many countries government regulation forces firms to take responsibility for their products over the entire life cycle. This has led companies to increasingly deal with product returns. To manage product returns, companies require to build reverse supply chains in addition to the forward supply chains. Consequently, this will lead to increased complexity of the supply chain.

On the other hand, regardless of the complexity of the CLSC, it is acknowledged that firms generate value by integrating forward supply chains with reverse supply chains in a CLSC [6, 7]. For example, many companies, such as HP and Xerox Corporation, have established CLSCs and have achieved substantial cost saving [8–10]. Besides, nowadays corporations recognize that the reputation of their brand and their profit margins are closely related to the offer of environmentally friendly services and products [11]. Economic and environmental benefits gained with the reduction of virgin material consumption by using recovered components and parts [7] have led to extended life cycle of products and parts/components [12]. The CLSC network design is an important decision because it is a strategic, tactical, and operational decision. It requires a decision on the locations, numbers and capacities of network facilities, in addition to the material flow through the network [13]. Moreover, network configuration is a critical decision because while you configure the network, any changes require tremendous costs and time [14].

For many years, cost was the main objective for developing a supply chain as well as CLSC. Although there has been an increase in the level of awareness of environmental and social responsibility, few research studies have considered social issues in designing a CLSC network. This has led to a lack of studies in CSR [15]. Companies in fact need to adopt the idea of CSR by pursuing not only economic performance but also environmental and social targets. A CLSC increases a company's chance of becoming CSR-oriented, improving economic prospects and enhancing competitive advantage for supply chain participants [16].

One aspect of CSR is an increase of opportunities for employment and provision of economic development for local communities. These are of great concern to governments which encourage companies to become CSR-oriented with incentives such as subsidies and tax reduction. For example, the issue of job creation and economic development of the community is addressed in the Iranian Fifth Development Plan [17]. Therefore, considering employment opportunities alongside economic development can be a great help in mitigating worldwide social sustainability concerns.

Accordingly, the purpose of this study is to design an optimal CLSC network. A mathematical model is developed for optimising end of life products within the concept of the CLSC. And the second objective of the study is to focus on CSR in designing a CLSC network. A biobjective mathematical model maximises profit and number of jobs created. A CLSC is a comprehensive approach for managing both the forward and reverse supply chains [18]. Therefore, the proposed network model is a direction to provide decision support for practitioners of end of life products by determining the number and location of facilities to be opened in view of economic and social benefit and material flows between these facilities.

The rest of the paper is organised as follows. In section 2, relevant literature is reviewed. In section 3, the problem has been defined and the proposed multi-objective mixed integer linear programming model is explained. The results obtained with the proposed model are presented in section 4 and finally the conclusion and direction for future research are expressed in section 5.

Literature review

Design of a sustainable supply chain requires the consideration of economic, environmental and social aspects. One of the social aspects is unemployment, which has a great effect on society. Van and Storey [19] have found an association between a rise in the rate of formation of new firms and unemployment reduction. They found that an increase in the formation of new firms leads to job creation. Mota et al. [20] developed a multi-objective model for CLSC in order to minimise cost and environmental impact and maximise social benefit. They consider job creation as a factor for social benefit where increase in job creation leads to an increase in social benefit. Although job creation was one of the objectives they did not consider costs for creating the jobs.

The demand for a multi-objective model has increased recently because the problems in the real world are not those of a single objective. This is shown in the number of publications that were published recently with multi-objectives. It is considered as comprising several objectives, which sometimes conflict with each other. Maximising one leads to minimising the other and vice versa. Cost is the main objective for the designing of the CLSC, including transportation cost [21] and facility fixed opening cost [22]. Indeed, CLSC costs could be classified into three main types: transportation costs, fixed opening costs and processing costs. These types of costs are often used based on the network characteristics. In addition to these costs, several authors have considered other type of costs such as inventory cost [23–26], penalty cost [27], and supplier selection cost [24]. Pishvaee et al. [28] in their model have maximised forward and reverse responsiveness in addition to minimising cost of transportation and fixed opening cost. Demirel et al. [29] have developed a model to maximise selling price. Zarandi et al. [3] have developed a model to maximise service level and minimise production and transportation cost. Amin and Zhang [30] designed a network that maximised importance of supplier and also maximised profit.

Easwaran and Üster [31], by the usage of MILP, have developed an optimal solution for their integrated reverse and forward supply chain network to minimise total cost of facility location, processing and transportation. Their model contains a hybrid-sourcing facility (HSF) which played roles as manufacturer and remanufacturer, a hybrid centre which serves as distributor and/or collection centre, and retailers. They have used Benders' decomposition method to come up with a model with the numerical data. Kannan et al. [32] developed a comprehensive network that has supplier, production centre, distribution centre, wholesaler, and retailer in the forward supply chain and collection centre, disassembly/recycling centre, and disposal centre in the reverse supply chain. The objective of the model is to minimise the total cost of the network such as transportation, processing, and inventory cost and provide a decision tool regarding material procurement, production, distribution, recycling and disposal. They have used genetic algorithm to develop the model. Moreover, to validate the model they have used the production of lead–acid batteries as a case study.

Amin and Zhang [23] have developed a network that remanufactures a product for a secondary market. They have developed a single product and single period model that maximised profit by deducting processing cost, inventory cost, and opening cost from the selling profit. Shi et al. [33] have considered CLSC with the addition of third-party logistics service providers to the forward supply chain. Sasikumar and Haq [34], in addition to developing a CLSC network, considered a third-party reverse logistics provider (3PRLP) to be responsible for the reverse supply chain. Subramanian et al. [26] considered a CLSC network with multi-product and multi-period. Their network involves a production centre, a distribution centre, a wholesaler, and a retailer in the forward SC and collection centre in the reverse SC. The mathematical model is set to minimise the cost. The model was developed using genetic algorithm and particle swarm with the numerical example.

In fact, most of the realistic supply chain models are complex and require a great number of variables and constraints. Therefore, mathematical optimisation methods such as linear programming (LP) may not be very effective for the solution [35]. Furthermore, the problem is NP-Hard because of complexity and exponential growth of the problem size. Hence, it requires the use of mathematical programming algorithms [36]. Therefore, heuristic and meta-heuristic algorithms are used to solve such problems[35]. Among the meta-heuristic algorithms, non-dominated sorting genetic algorithm-II (NSGA) is used to solve the proposed multi-objective model because the performance of the NSGA-II for multi-objective mathematical optimisation is better than other meta-heuristics such as multi-objective particle swarm optimisations (MOPSO)[35, 37].

The exploration in the CLSC network design problem is varied in the form of solution methodology, network configuration, the number of products and periods. <u>Table 1</u> demonstrates characteristics of some important studies relevant to this research.

Based on a systematic review of CLSC and multi-objective supply chain network design articles, the contribution of this work to the literature are:

- It is among the pioneer articles which consider a social perspective in designing a CLSC network. Although several research studies have been carried out in the field of CLSC network design, corporate social responsibility in developing a CLSC is a new perspective, which this paper aims to shed light on.
- The development of a conceptual CLSC model that could be applicable in the electronic and automobile industry.
- 3. The study use NSGA-II as the method for resolving a proposed CLSC network model
- 4. To the best of the author's knowledge, this article is the first paper that has used the fuzzy best compromise solution concept in CLSC to give management insight for selecting a best strategy.

Problem definition and modelling

The concerned closed–loop supply chain network is a two-fold, forward and reverse supply chain. The forward supply chain has three tiers including manufacturer, distribution centre and retailer. The reverse flow involves collection centre, remanufacturing centre, and recycling centre. As shown in Fig 1, products shipped through the manufacturers to the distribution centres and retailers are sold to the customers to fulfil the demand. The reverse flow starts with the collection of the used products from the customers. Collection centres, after inspection and quality testing, decide whether to send the used products to the recycling centre or to the remanufacturing centres. At the remanufacturing centres, used products are checked for remanufacturing, refurbishing and repairing. Thus, the used product gains its previous condition and is sent to distribution centre to be sold as a new product at the retailer centre. On the other hand, if the products do not meet the conditions for remanufacturing, they are sent to the recycling centre.

In this study, a CLSC is designed using a mixed integer linear programming model to maximise total profit and number of jobs that are created with a CLSC. The proposed model determines the number of manufacturing centres, distribution centres, retailers, collection centres, remanufacturing centres, and recycling centres. In addition to that, the facility location and the flow between each facility in the particular period is also determined. The structure of the



Publication	Com	modity	Pe	riod	Obj	ective	Objectives	Modelling	Multi objective Solution
	Single	Multiple	Single	Multiple	Single	Multiple	-	Approach	methodology
Talaei et al. [<u>38]</u>	x			x		x	 Minimization of total cost Minimizing of total carbon dioxide emission 	MILP	ε-constraint
Ma et al. [<u>39]</u>		x	x			x	 Minimization of total cost Minimization of the environmental cost 	MINLP	LP-metrics
Subulan et al. [40]		x		x		x	 Maximization of total revenue Minimization of total eco- indicator score 	MILP	Goal programming
Subulan et al. [41]		x	x			x	 Minimization of total cost Maximization of coverage of collected product 	MILP	Goal programming
Mota et al. [<u>42</u>]		x	x			x	 Minimization of total cost Minimization of environmental impacts Maximization of social impacts 	MILP	ε-constraint
Ghayebloo et al. [43]		x	x			x	 Maximization of total profit Maximization of total greenness 	MILP	ε-constraint/ weighted sum
Garg et al. [44]		x	x			x	 Maximization of total profit Minimization of number of hired vehicle in forward chain 	MINLP	Heuristic method
Das and Rao Posinasetti [<u>45</u>]		x	x			x	 Maximization of profit Minimization of total energy spent by supply chain 	MILP	Pareto optima solutions/ Goal programming
Ramezani et al. [46]		x		x		x	 Maximization of net present value (NPV) Minimization of number of defect received from supplier Minimization of delivery time 	MILP	Fuzzy multi objective MILP
Dubey and Gunasekaran [47]	x		x			x	 Maximization of profit Minimization of Co2 emission related to transportation 	MILP	Goal programming
Our study		x		x		x	 Maximization of profit Maximization of number of job 	MILP	Meta heuristic (NSGA-II)

Table 1. Characteristics of some relevant CLSC network design studies.

https://doi.org/10.1371/journal.pone.0174951.t001

proposed multi-tier, multi-period CLSC for end-of life product is depicted in Fig 1. The discussed network is a generic that can be fitted to any particular industry, such as the electronic industry or the automobile industry. It is assumed that manufacturers have limited capacity of production. Some other assumptions include:

• The capacity of distribution centres, retailers, collection centres, remanufacturing centre and recycling centre are known.

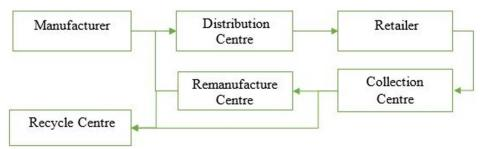


Fig 1. Proposed closed-loop supply chain.

https://doi.org/10.1371/journal.pone.0174951.g001

- Demands for new products are provided.
- Cost of manufacturing centre, distribution centre, retailer, collection centre, remanufacturing centre and recycling centre are known.
- Rate of return, recycling and remanufacturing are identified.
- Location of manufacturers, distribution centres, retailers, customers, collection centres, remanufacturing centres, recycle centres are fixed and predefined.

The discussed CLSC network has two objectives as follows: (i) maximising of total profit (ii) maximising job creation. In fact, profit and job creation are two conflicting objectives, in which increase in job creation would cause an increase in cost and reduction of profit.

Notation and model formulation

We present the mixed-integer linear mathematical model, beginning with the notations. **Notations**

Indices:

т,	set of manufacturer m∈M
dc,	set of distribution centre $dc \in DC$
r,	set of retailer r∈R
сс,	set of collect centre $cc \in CC$
rm,	set of remanufacturing centre rm \in RM
rc,	set of recycling centre rc∈RC
и,	set of product type $u \in U$
р,	set of period $p \in P$

Parameters:

<i>om_m</i> ,	fixed opening cost of manufacturer $m \in M$
odc _{dc} ,	fixed opening cost of distribution centre dc $\in \mathrm{DC}$
or_r	fixed opening cost of retailer $r \in R$
<i>occ_{cc}</i> ,	fixed opening cost of collection centre $cc \in CC$
orm _{rm} ,	fixed opening cost of remanufacturing centre $\mathrm{rm} \in \mathrm{RM}$
orc _{rc} ,	fixed opening cost of recycling centre $rc \in RC$
km _m ,	production capacity of manufacturer $m \in M$
kdc _{dc} ,	holding capacity of distribution centre dc \in DC
kr _r ,	holding capacity of retailer $r \in R$
kcc _{cc} ,	holding capacity of collection centre $cc{\in}CC$

$\begin{array}{lll} krc_{ro} & holding capacity of recycling centre rc \in RC \\ jm_{m} & Number of jobs create with manufacturer m \in M \\ jdc_{do} & Number of jobs create with distribution centre dc \in DC \\ jr_{n} & Number of jobs create with realiler r \in R \\ jcc_{co} & Number of jobs create with recycling centre rc \in CC \\ jrm_{rm} & Number of jobs create with recycling centre rc \in RC \\ pr_{r,up} & penalty cost for non-satisfied demand for product u \in U in period p \in Ppu selling price for product u \in U demand for product u \in U in period p \in Psm_{m} & cost of creation of jobs in manufacturer m \in Msdc_{do} & cost of creation of jobs in instribution centre dc \in DCsr_{r} & cost of creation of jobs in retailer r \in Rscc_{co} & cost of creation of jobs in retailer r \in Rscc_{co} & cost of creation of jobs in retailer r \in Rscc_{co} & cost of creation of jobs in retailer r \in Rscc_{co} & cost of creation of jobs in retailer r \in RCsr_{rr} & cost of creation of jobs in retailer r \in Rscc_{co} & cost of creation of jobs in retailer r \in RCsr_{rr} & cost of creation of jobs in retailer r \in RCsr_{rr} & cost of creation of jobs in retailer r \in RCsr_{rr} & cost of creation of jobs in retailer r \in RCsr_{rr,p} & manufacturing cost of manufacturer rm \in M for product u \in U in period p \in Pccc_{co,up} & cost of distribution centre cc \in CC for product u \in U in period p \in Pcrm_{rn,up} & remanufacturing cost of remanufacturer rm \in RM for product u \in U in period p \in Pcrm_{rc,u,p} & remanufacturing cost of remanufacturer m \in RM and distribution centre cc \in CCin period p \in Ptransportation cost between distribution centre cc \in CC and retailer r \in R inperiod p \in Ptransportation cost between retailer r \in R and collection centre cc \in CCin period p \in Ptransportation cost between collection centre cc \in CC and remanufacturingcentre m \in RM in period p \in Ptransportation cost between remanufacturing centre m \in RM and r$	krm _{rm} ,	holding capacity of remanufacturing centre $rm \in RM$
jm_{m} Number of jobs create with manufacturer $m \in M$ jdc_{dc} Number of jobs create with distribution centre $dc \in DC$ jr_{n} Number of jobs create with collection centre $cc \in CC$ jrm_{mn} Number of jobs create with remanufacturing centre $rm \in RM$ jrc_{ro} Number of jobs create with recycling centre $rc \in RC$ $pr_{r,u,p}$ penalty cost for non-satisfied demand for product $u \in U$ in period $p \in P$ p_{m} selling price for product $u \in U$ $dr_{r,u,p}$ demand of retailer $r \in R$ for product $u \in U$ in period $p \in P$ sm_{m} cost of creation of jobs in manufacturer $m \in M$ sdc_{dc} cost of creation of jobs in retailer $r \in R$ $sr_{r,u}$ cost of creation of jobs in retailer $r \in R$ sdc_{dc} cost of creation of jobs in retailer $r \in R$ sc_{co} cost of creation of jobs in retailer $r \in R$ $sr_{r,p}$ cost of creation of jobs in retailer $r \in R$ sc_{co} cost of creation of jobs in remanufacturer $rm \in RM$ $sr_{r,p}$ cost of creation of jobs in remanufacturer $rm \in RM$ sc_{co} cost of creation of jobs in reporting centre $r \in RC$ $cm_{m,u,p}$ manufacturing cost of manufacturer $rm \in RM$ for product $u \in U$ in period $p \in P$ $cr_{r,u,p}$ cost of fully for product $u \in U$ in period $p \in P$ $cr_{r,cu,p}$ cost of cost of collection centre $c \in CC$ for product $u \in U$ in period $p \in P$ $cr_{r,u,p}$ cost of recycling centre $r c \in RC$ for product $u \in U$ in period $p \in P$ $cr_{r,cu,p}$ recycling cost of recycling centre $r c \in RC$ for product $u \in U$ in period	krc _{rc} ,	holding capacity of recycling centre $rc \in RC$
$ jdc_{de}, Number of jobs create with distribution centre dc \in DC jr_n Number of jobs create with retailer r \in R jcc_co Number of jobs create with recycling centre rm \in RMjrmm Number of jobs create with recycling centre rm \in RMjrmm Number of jobs create with recycling centre rc \in RCprnup, penalty cost for non-satisfied demand for product u \in U in period p \in Ppan selling price for product u \in Udr_r.u.p demand of retailer r \in R for product u \in U in period p \in Psmm cost of creation of jobs in manufacturer m \in Msdc_{dc} cost of creation of jobs in retailer r \in Rscc_{co} cost of creation of jobs in retailer r \in Rscc_{co} cost of creation of jobs in retailer r \in Rscc_{co} cost of creation of jobs in retailer r \in Rscc_{co} cost of creation of jobs in retailer r \in Rscc_{co} cost of creation of jobs in recycling centre rc \in RCsmm cost of creation of jobs in recycling centre r \in RCcommut, cost of creation of jobs in recycling centre rc \in RCcost of distribution centre dc \in DC for product u \in U in period p \in Pcost of distribution centre dc \in DC for product u \in U in period p \in Pcost of distribution centre dc \in DC for product u \in U in period p \in Pccc_{cc.u,p} collection cost of collection centre cc \in CC for product u \in U in period p \in Pcrmmu,p recycling cost of recycling centre rc \in RC for product u \in U in period p \in Ptransportation cost between manufacturer m \in M and distribution centre dc\in DC in period p \in Ptransportation cost between retailer r \in R and collection centre cc \in CC inperiod p \in Ptransportation cost between collection centre cc \in CC and retailer r \in R inperiod p \in Ptransportation cost between collection centre cc \in CC and retailer r \in RR in period p \in Ptransportation cost between remanufacturing centre rm \in RM and retailer r \in RR in period p \in Ptransportation cost between remanufacturing centre rm \in RM and retailer r \in$	jm _m ,	
jr_n Number of jobs create with retailer $r \in R$ jcc_{co} Number of jobs create with collection centre $cc \in CC$ jrm_{mp} Number of jobs create with remanufacturing centre $rm \in RM$ jrc_{ro} Number of jobs create with recycling centre $rc \in RC$ $pr_{r,up}$ penalty cost for non-satisfied demand for product $u \in U$ in period $p \in P$ p_{uo} selling price for product $u \in U$ $demand$ of retailer $r \in R$ for product $u \in U$ in period $p \in P$ sm_m cost of creation of jobs in manufacturer $m \in M$ sdc_{do} cost of creation of jobs in retailer $r \in R$ scc_{co} cost of creation of jobs in retailer $r \in R$ sr_{rn} cost of creation of jobs in retailer $r \in R$ scc_{co} cost of creation of jobs in retailer $r \in R$ scc_{co} cost of creation of jobs in realler $r \in R$ scr_{co} cost of creation of jobs in remanufacturer $rm \in RM$ sr_{ro} cost of creation of jobs in remanufacturer $rm \in RM$ sc_{co} cost of creation of jobs in reproduct $u \in U$ in period $p \in P$ $cd_{cd,u,p}$ cost of freatiler $r \in R$ for product $u \in U$ in period $p \in P$ $cr_{ru,p}$ cost of collection centre $cc \in CC$ for product $u \in U$ in period $p \in P$ $cr_{ru,p}$ cost of recycling centre $rc \in RC$ for product $u \in U$ in period $p \in P$ $cr_{ru,p}$ cost of recycling centre $rc \in CC$ for product $u \in U$ in period $p \in P$ $cr_{ru,p}$ cost of recycling centre $rc \in RC$ for product $u \in U$ in period $p \in P$ $cr_{ru,p}$ recycling cost of recycling centre $rc \in RC$ for product $u \in U$ in period $p \in P$	-	
$jc_{c_{0}}$ Number of jobs create with collection centre $cc \in CC$ jrm_{rmp} Number of jobs create with remanufacturing centre $rm \in RM$ $jrc_{r_{0}}$ Number of jobs create with recycling centre $rc \in RC$ $pr_{r,u,p}$ penalty cost for non-satisfied demand for product $u \in U$ in period $p \in P$ p_{uo} selling price for product $u \in U$ $demand of retailer r \in R for product u \in U in period p \in P sr_{m,p} cost of creation of jobs in manufacturer m \in M sdc_{d_{0}} cost of creation of jobs in retailer r \in R sc_{c_{0}} cost of creation of jobs in retailer r \in R sc_{c_{0}} cost of creation of jobs in retailer r \in R sc_{c_{0}} cost of creation of jobs in retailer r \in R sc_{c_{0}} cost of creation of jobs in retailer r \in R sc_{c_{0}} cost of creation of jobs in retailer r \in R sc_{c_{0}} cost of creation of jobs in retailer r \in R sc_{c_{0}} cost of creation of jobs in retailer r \in R sc_{c_{0}} cost of creation of jobs in retailer r \in R sc_{c_{0}} cost of creation of jobs in retailer r \in R sc_{c_{0}} cost of creation of jobs in retailer r \in R sc_{c_{0}} cost of creation of jobs in retailer r \in R sc_{c_{0}} cost of creation of jobs in retailer r \in R sc_{c_{0}} cost of creation of jobs in retailer r \in R sc_{c_{0}} sc_{0} sc_{0$	•	
jrm_{rmp} Number of jobs create with remanufacturing centre $rm \in RM$ jrc_{rc} Number of jobs create with recycling centre $rc \in RC$ $pr_{r,u,p}$ penalty cost for non-satisfied demand for product $u \in U$ in period $p \in P$ p_{uo} selling price for product $u \in U$ $dr_{r,u,p}$ demand of retailer $r \in R$ for product $u \in U$ in period $p \in P$ sm_{mo} cost of creation of jobs in manufacturer $m \in M$ sdc_{dco} cost of creation of jobs in retailer $r \in R$ scc_{cco} cost of creation of jobs in retailer $r \in R$ scc_{cco} cost of creation of jobs in retailer $r \in R$ scc_{cco} cost of creation of jobs in retailer $r \in R$ scc_{cco} cost of creation of jobs in retailer $r \in R$ scc_{cco} cost of creation of jobs in recycling centre $rc \in RC$ $sm_{mu,p}$ manufacturing cost of manufacturer $m \in M$ for product $u \in U$ in period $p \in P$ $ccc_{ccu,p}$ cost of collection centre $dc \in DC$ for product $u \in U$ in period $p \in P$ $cr_{r,u,p}$ cost of recycling centre $rc \in RC$ for product $u \in U$ in period $p \in P$ $cr_{r,u,p}$ remanufacturing cost of remanufacturer $rm \in RM$ for product $u \in U$ in period $p \in P$ $cr_{r,u,p}$ recycling cost of recycling centre $rc \in RC$ for product $u \in U$ in period $p \in P$ $cr_{r,u,p}$ recycling cost of recycling centre $rc \in RC$ for product $u \in U$ in period $p \in P$ $cr_{r,u,p}$ respontation cost between distribution centre $dc \in DC$ and retailer $r \in R$ in $p \in P$ transportation cost between distribution centre $dc \in DC$ and retailer $r \in R$ in $p = rot p \in P$ trans	· .	
$pr_{r,u,p}$ penalty cost for non-satisfied demand for product $u \in U$ in period $p \in P$ p_{uv} selling price for product $u \in U$ $dr_{r,u,p}$ demand of retailer $r \in R$ for product $u \in U$ in period $p \in P$ sm_m cost of creation of jobs in manufacturer $m \in M$ sdc_{do} cost of creation of jobs in distribution centre $dc \in DC$ sr_r cost of creation of jobs in retailer $r \in R$ scc_{co} cost of creation of jobs in retailer $r \in R$ scr_{co} cost of creation of jobs in retailer $r \in RM$ scr_{co} cost of creation of jobs in retailer $r \in RC$ rm_m cost of creation of jobs in recycling centre $rc \in RC$ $cm_{m,u,p}$ manufacturing cost of manufacturer $m \in M$ for product $u \in U$ in period $p \in P$ $ccc_{cu,p}$ cost of retailer $r \in R$ for product $u \in U$ in period $p \in P$ $cr_{r,u,p}$ cost of retailer $r \in R$ for product $u \in U$ in period $p \in P$ $cr_{r,u,p}$ cost of retailer $r \in R$ for product $u \in U$ in period $p \in P$ $cr_{r,u,p}$ cost of retailer $r \in R$ for product $u \in U$ in period $p \in P$ $cr_{r,u,p}$ cost of retailer $r \in R$ for product $u \in U$ in period $p \in P$ $cr_{r,u,p}$ reads of recycling centre $rc \in CC$ for product $u \in U$ in period $p \in P$ $cr_{r,u,p}$ recycling cost of recycling centre $rc \in RC$ for product $u \in U$ in period $p \in P$ $cr_{r,u,p}$ recycling cost of recycling centre $rc \in RC$ for product $u \in U$ in period $p \in P$ $cr_{r,u,p}$ recycling cost of recycling centre $rc \in RC$ for product $u \in U$ in period $p \in P$ $cr_{r,u,p}$ transportation cost between distribution	jrm _{rm} ,	Number of jobs create with remanufacturing centre $rm \in RM$
$\begin{array}{lll} p_{in} & \text{selling price for product } u \in U \\ dr_{r,u,p} & \text{demand of retailer } r \in R \text{ for product } u \in U \text{ in period } p \in P \\ sm_m & \text{cost of creation of jobs in manufacturer } m \in M \\ sdc_{dc} & \text{cost of creation of jobs in distribution centre } dc \in DC \\ sr_n & \text{cost of creation of jobs in retailer } r \in R \\ scc_{co} & \text{cost of creation of jobs in remanufacturer } m \in RM \\ scc_{co} & \text{cost of creation of jobs in remanufacturer } m \in RM \\ scc_{co} & \text{cost of creation of jobs in remanufacturer } m \in RM \\ scc_{rrm} & \text{cost of creation of jobs in remanufacturer } m \in RM \\ scc_{rec} & \text{cost of creation of jobs in recycling centre } r \in RC \\ srm_{rm,p} & \text{cost of creation of jobs in recycling centre } r \in RC \\ com_{m,u,p} & \text{manufacturing cost of manufacturer } m \in M \text{ for product } u \in U \text{ in period } p \in P \\ cdc_{dc,u,p} & \text{cost of retailer } r \in R \text{ for product } u \in U \text{ in period } p \in P \\ ccc_{cc,u,p} & \text{cost of retailer } r \in R \text{ for product } u \in U \text{ in period } p \in P \\ cr_{r,u,p} & \text{cost of retailer } r \in R \text{ for product } u \in U \text{ in period } p \in P \\ cr_{r,u,p} & \text{cost of retailer } r \in R \text{ for product } u \in U \text{ in period } p \in P \\ cr_{r,u,p} & \text{cost of retailer } r \in R \text{ for product } u \in U \text{ in period } p \in P \\ ccc_{cc,u,p} & \text{recycling cost of recycling centre } r \in RC \text{ for product } u \in U \text{ in period } p \in P \\ crm_{r,m,u,p} & \text{remanufacturing cost of recycling centre } r \in RC \text{ for product } u \in U \text{ in period } p \in P \\ trdc_{r,d,p} & \text{transportation cost between manufacturer } m \in M \text{ and distribution centre } dc \\ \in DC \text{ in period } p \in P \\ tccr_{r,c,p} & \text{transportation cost between retailer } r \in R \text{ and collection centre } c \in CC \text{ in period } p \in P \\ tccr_{r,c,p} & \text{transportation cost between collection centre } c \in CC \text{ and recycle centre } r \in R \\ R \text{ in period } p \in P \\ trmdc_{r,m,dc,p} & \text{transportation cost between remanufacturing centre } m \in RM \text{ and retailer } r \in R \\ R \text{ in period } p \in P \\ trmdc_{r,m,dc,p} & transportation$	jrc _{rc} ,	Number of jobs create with recycling centre $rc \in RC$
$\begin{array}{ll} dr_{r,u,p} & \text{demand of retailer } r \in \mathbb{R} \text{ for product } u \in U \text{ in period } p \in \mathbb{P} \\ sm_{mn} & \text{cost of creation of jobs in manufacturer } m \in \mathbb{M} \\ sdc_{do} & \text{cost of creation of jobs in retailer } r \in \mathbb{R} \\ scc_{co} & \text{cost of creation of jobs in retailer } r \in \mathbb{R} \\ scc_{co} & \text{cost of creation of jobs in remanufacturer } m \in \mathbb{RM} \\ src_{ro} & \text{cost of creation of jobs in remanufacturer } m \in \mathbb{RM} \\ src_{ro} & \text{cost of creation of jobs in renzyCling centre } rc \in \mathbb{RC} \\ cm_{m,u,p} & \text{cost of creation of jobs in recycling centre } rc \in \mathbb{RC} \\ cm_{m,u,p} & \text{cost of creation cost of manufacturer } m \in \mathbb{M} \text{ for product } u \in U \text{ in period } p \in \mathbb{P} \\ cdc_{dc,u,p} & \text{cost of freatiler } r \in \mathbb{R} \text{ for product } u \in U \text{ in period } p \in \mathbb{P} \\ crc_{r,u,p} & \text{cost of retailer } r \in \mathbb{R} \text{ for product } u \in U \text{ in period } p \in \mathbb{P} \\ crc_{cc,u,p} & \text{collection cost of collection centre } cc \in \mathbb{CC} \text{ for product } u \in U \text{ in period } p \in \mathbb{P} \\ crc_{r,u,p} & \text{cost of recycling centre } rc \in \mathbb{RC} \text{ for product } u \in U \text{ in period } p \in \mathbb{P} \\ crc_{r,u,p} & \text{cost of recycling centre } rc \in \mathbb{RC} \text{ for product } u \in U \text{ in period } p \in \mathbb{P} \\ trdc_{m,d,c,p} & \text{transportation cost between manufacturer } m \in \mathbb{M} \text{ and distribution centre } dc \in DC \text{ in period } p \in \mathbb{P} \\ tdcr_{dc,r,p} & \text{transportation cost between retailer } r \in \mathbb{R} \text{ and collection centre } cc \in CC \text{ in period } p \in \mathbb{P} \\ trcc_{r,c,c,p} & \text{transportation cost between collection centre } cc \in CC \text{ and remanufacturing centre } m \in \mathbb{R} \text{ in period } p \in \mathbb{P} \\ tccrr_{cc,r,p} & \text{transportation cost between collection centre } cc \in CC \text{ and remanufacturing centre } m \in \mathbb{R} \text{ in period } p \in \mathbb{P} \\ trcm_{c,r,m,p} & \text{transportation cost between remanufacturing centre rm } \mathbb{R} \text{ M} \text{ and retailer } r \in \mathbb{R} \text{ in period } p \in \mathbb{P} \\ trmdc_{r,m,d,c,p} & \text{transportation cost between remanufacturing centre rm } \mathbb{R} \text{ M} \text{ and retailer } r \in \mathbb{R} \text{ in period } p \in \mathbb{P} \\ trmmc_{r,m,r,c$	$pr_{r,u,p}$,	penalty cost for non-satisfied demand for product $u \in U$ in period $p \in P$
sm_m cost of creation of jobs in manufacturer $m \in M$ sdc_{do} cost of creation of jobs in distribution centre $dc \in DC$ sr_n cost of creation of jobs in retailer $r \in R$ scc_{co} cost of creation of jobs in remanufacturer $rm \in RM$ src_{rc} cost of creation of jobs in recycling centre $rc \in RC$ sm_{mm} cost of creation of jobs in recycling centre $rc \in RC$ $cm_{m,u,p}$ manufacturing cost of manufacturer $m \in M$ for product $u \in U$ in period $p \in P$ $cdc_{dc,u,p}$ cost of retailer $r \in R$ for product $u \in U$ in period $p \in P$ $ccc_{cc,u,p}$ collection cost of collection centre $cc \in CC$ for product $u \in U$ in period $p \in P$ $crm_{rm,u,p}$ cost of recycling centre $rc \in RC$ for product $u \in U$ in period $p \in P$ $crm_{rm,u,p}$ cost of recycling centre $rc \in RC$ for product $u \in U$ in period $p \in P$ $crm_{rm,u,p}$ recycling cost of recycling centre $rc \in RC$ for product $u \in U$ in period $p \in P$ $crdc_{n,dc,p}$ recycling cost of recycling centre $rc \in RC$ for product $u \in U$ in period $p \in P$ $trdc_{n,dc,p}$ transportation cost between manufacturer $m \in M$ and distribution centre $dc \in DC$ in period $p \in P$ $trcc_{r,cc,p}$ transportation cost between collection centre $cc \in CC$ and remanufacturing centre $rm \in RM$ in period $p \in P$ $tccrm_{cc,rm,p}$ transportation cost between collection centre $cc \in CC$ and remanufacturing centre $rm \in RM$ in period $p \in P$ $trmd_{r,r,c,p}$ transportation cost between remanufacturing centre $rm \in RM$ and retailer $r \in R$ rec,rm,dc,p transportation cost between remanufacturing centre $rm \in RM$ and retailer $r \in R$ <th>pu,</th> <th>selling price for product $u \in U$</th>	pu,	selling price for product $u \in U$
sdc_{dco} cost of creation of jobs in distribution centre $dc \in DC$ sr_n cost of creation of jobs in retailer $r \in \mathbb{R}$ scc_{cco} cost of creation of jobs in remanufacturer $rm \in \mathbb{RM}$ sr_{rro} cost of creation of jobs in remanufacturer $rm \in \mathbb{RM}$ sr_{rco} cost of creation of jobs in recycling centre $rc \in \mathbb{RC}$ $cr_{m,u,p}$ manufacturing cost of manufacturer $m \in \mathbb{M}$ for product $u \in U$ in period $p \in P$ $cdc_{dc,u,p}$ cost of retailer $r \in \mathbb{R}$ for product $u \in U$ in period $p \in P$ $cr_{r,u,p}$ cost of collection centre $cc \in CC$ for product $u \in U$ in period $p \in P$ $cr_{r,u,p}$ cost of retailer $r \in \mathbb{R}$ for product $u \in U$ in period $p \in P$ $cr_{r,u,p}$ cost of collection centre $cc \in CC$ for product $u \in U$ in period $p \in P$ $cr_{r,u,p}$ cost of recycling centre $rc \in \mathbb{R}C$ for product $u \in U$ in period $p \in P$ $cr_{r,c,u,p}$ recycling cost of recycling centre $rc \in \mathbb{R}C$ for product $u \in U$ in period $p \in P$ $trdc_{m,d,c,p}$ transportation cost between manufacturer $m \in \mathbb{M}$ and distribution centre $dc \in DC$ in period $p \in P$ $tdcr_{dc,r,p}$ transportation cost between retailer $r \in \mathbb{R}$ and collection centre $cc \in CC$ in period $p \in P$ $tccr_{r,cc,p}$ transportation cost between collection centre $cc \in CC$ and recycle centre $rc \in \mathbb{R}C$ in period $p \in P$ $tccr_{c,r,c,p}$ transportation cost between remanufacturing centre $rc \in \mathbb{R}C$ in period $p \in P$ $tccr_{r,cc,p}$ transportation cost between collection centre $cc \in CC$ and recycle centre $rc \in \mathbb{R}C$ in period $p \in P$ $tccr_{r,r,c,p}$ transportation cost between remanufacturing cen	$dr_{r,u,p}$,	demand of retailer $r \in R$ for product $u \in U$ in period $p \in P$
sr_n cost of creation of jobs in retailer $r \in \mathbb{R}$ scc_{cco} cost of creation of job in collection centre $cc \in CC$ srm_{rmb} cost of creation of jobs in remanufacturer $m \in \mathbb{R}M$ src_{rco} cost of creation of jobs in recycling centre $rc \in \mathbb{R}C$ $cm_{m,u,p}$ manufacturing cost of manufacturer $m \in M$ for product $u \in U$ in period $p \in P$ $cdc_{dc,u,p}$ cost of distribution centre $dc \in DC$ for product $u \in U$ in period $p \in P$ $cr_{r,u,p}$ cost of retailer $r \in \mathbb{R}$ for product $u \in U$ in period $p \in P$ $cr_{r,u,p}$ collection cost of collection centre $cc \in CC$ for product $u \in U$ in period $p \in P$ $crm_{rm,u,p}$ remanufacturing cost of remanufacturer $rm \in \mathbb{R}M$ for product $u \in U$ in period $p \in P$ $crm_{rm,u,p}$ recycling cost of recycling centre $rc \in \mathbb{R}C$ for product $u \in U$ in period $p \in P$ $crd_{r,d,c,p}$ recycling cost of recycling centre $rc \in \mathbb{R}C$ for product $u \in U$ in period $p \in P$ $trd_{rd,c,p}$ transportation cost between manufacturer $m \in M$ and distribution centre $dc \in DC$ in period $p \in P$ $trd_{r,c,r,p}$ transportation cost between retailer $r \in \mathbb{R}$ and collection centre $cc \in CC$ in period $p \in P$ $tccre_{c,c,r,p}$ transportation cost between collection centre $cc \in CC$ and remanufacturing centre $rm \in \mathbb{R}M$ in period $p \in P$ $tccre_{c,cre,p}$ transportation cost between remanufacturing centre $rc \in \mathbb{R}C$ in period $p \in P$ $trmd_{c,rm,p}$ transportation cost between remanufacturing centre $rm \in \mathbb{R}M$ and retailer $r \in \mathbb{R}$ $r_{r,re,p}$ transportation cost between remanufacturing centre $rm \in \mathbb{R}M$ and retailer $r \in \mathbb{R}$	sm _m ,	cost of creation of jobs in manufacturer $m \in M$
scc_{cco} cost of creation of job in collection centre $cc \in CC$ srm_{rmb} cost of creation of jobs in remanufacturer $rm \in RM$ src_{rco} cost of creation of jobs in recycling centre $rc \in RC$ $cm_{m,t,p,p}$ manufacturing cost of manufacturer $m \in M$ for product $u \in U$ in period $p \in P$ $cdc_{dc,u,p}$ cost of retailer $r \in R$ for product $u \in U$ in period $p \in P$ $cr_{r,u,p}$ cost of retailer $r \in R$ for product $u \in U$ in period $p \in P$ $cr_{cc,u,p}$ collection cost of collection centre $cc \in CC$ for product $u \in U$ in period $p \in P$ $crm_{rm,u,p}$ recycling cost of remanufacturer $rm \in RM$ for product $u \in U$ in period $p \in P$ $crm_{rm,u,p}$ recycling cost of recycling centre $rc \in RC$ for product $u \in U$ in period $p \in P$ $crd_{rd,c,p}$ transportation cost between manufacturer $m \in M$ and distribution centre dc $\in DC$ in period $p \in P$ $tdcr_{dc,r,p}$ transportation cost between retailer $r \in R$ and collection centre $cc \in CC$ in period $p \in P$ $tccr_{r,cc,p}$ transportation cost between collection centre $cc \in CC$ and remanufacturing centre $rm \in RM$ in period $p \in P$ $tccr_{cc,r,p,p}$ transportation cost between collection centre $cc \in CC$ and recycle centre $rc \in RC$ in period $p \in P$ $tcrm_{cc,rm,p}$ transportation cost between remanufacturing centre $rm \in RM$ and retailer $r \in R$ $transportation cost between remanufacturing centre rm \in RM and retailer r \in R in period p \in Ptcrm_{cr,rm,c,p}transportation cost between remanufacturing centre rm \in RM and recyclingcentre rc \in RC in period p \in Ptrmr_{rm,rc,p}transportation cost between remanufacturing centre$	sdc _{dc} ,	cost of creation of jobs in distribution centre $dc \in DC$
srm_{rmp} cost of creation of jobs in remanufacturer $rm \in RM$ src_{rco} cost of creation of jobs in recycling centre $r \in RC$ $cm_{m,u,p}$ manufacturing cost of manufacturer $m \in M$ for product $u \in U$ in period $p \in P$ $cdc_{dc,u,p}$ cost of distribution centre $dc \in DC$ for product $u \in U$ in period $p \in P$ $cr_{r,u,p}$ cost of retailer $r \in R$ for product $u \in U$ in period $p \in P$ $cr_{cc,u,p}$ collection cost of collection centre $cc \in CC$ for product $u \in U$ in period $p \in P$ $crm_{rm,u,p}$ remanufacturing cost of remanufacturer $rm \in RM$ for product $u \in U$ in period $p \in P$ $crm_{rm,u,p}$ recycling cost of recycling centre $rc \in RC$ for product $u \in U$ in period $p \in P$ $crdc_{r,c,u,p}$ recycling cost of recycling centre $rc \in RC$ for product $u \in U$ in period $p \in P$ $tmdc_{m,d,c,p}$ transportation cost between manufacturer $m \in M$ and distribution centre $dc \in DC$ in period $p \in P$ $tdcr_{dc,r,p}$ transportation cost between retailer $r \in R$ and collection centre $cc \in CC$ in period $p \in P$ $tccrm_{cc,rm,p}$ transportation cost between collection centre $cc \in CC$ and remanufacturing centre $rm \in RM$ in period $p \in P$ $tcrc_{r,c,p}$ transportation cost between collection centre $cc \in CC$ and recycle centre $rc \in RC$ in period $p \in P$ $trmc_{rm,c,p}$ transportation cost between remanufacturing centre $rm \in RM$ and retailer $r \in R$ $rmd_{rm,d,c,p}$ transportation cost between remanufacturing centre $rm \in RM$ and retailer $r \in R$ $rmd_{rm,d,c,p}$ transportation cost between remanufacturing centre $rm \in RM$ and retailer $r \in R$ $rmd_{rm,d,c,p}$ transportation cost between reman	sr _r ,	cost of creation of jobs in retailer $r \in R$
src_{rco} cost of creation of jobs in recycling centre $rc \in RC$ $cm_{m,u,p}$ manufacturing cost of manufacturer $m \in M$ for product $u \in U$ in period $p \in P$ $cdc_{dc,u,p}$ cost of distribution centre $dc \in DC$ for product $u \in U$ in period $p \in P$ $cr_{r,u,p}$ cost of retailer $r \in R$ for product $u \in U$ in period $p \in P$ $ccc_{cc,u,p}$ collection cost of collection centre $cc \in CC$ for product $u \in U$ in period $p \in P$ $crm_{rm,u,p}$ remanufacturing cost of remanufacturer $rm \in RM$ for product $u \in U$ in period $p \in P$ $crm_{rm,u,p}$ recycling cost of recycling centre $rc \in RC$ for product $u \in U$ in period $p \in P$ $tmdc_{m,dc,p}$ transportation cost between manufacturer $m \in M$ and distribution centre dc $\in DC$ in period $p \in P$ transportation cost between distribution centre $dc \in DC$ and retailer $r \in R$ in period $p \in P$ $trcc_{r,c,p}$ transportation cost between retailer $r \in R$ and collection centre $cc \in CC$ in period $P \in P$ $tccrm_{cc,rm,p}$ transportation cost between collection centre $cc \in CC$ and remanufacturing centre $rm \in RM$ in period $p \in P$ $tccrc_{cc,rc,p}$ transportation cost between remanufacturing centre $rm \in RM$ and retailer $r \in R$ R in period $p \in P$ $trmdc_{rm,dc,p}$ transportation cost between remanufacturing centre $rm \in RM$ and retailer $r \in R$ R in period $p \in P$ $trmc_{rm,rc,p}$ transportation cost between remanufacturing centre $rm \in RM$ and recycling centre $rc \in RC$ in period $p \in P$	SCC _{cc} ,	cost of creation of job in collection centre $cc \in CC$
$cm_{m,u,p}$ manufacturing cost of manufacturer $m \in M$ for product $u \in U$ in period $p \in P$ $cd_{cd_{cu,p}}$ cost of distribution centre $dc \in DC$ for product $u \in U$ in period $p \in P$ $cr_{r,u,p}$ cost of retailer $r \in R$ for product $u \in U$ in period $p \in P$ $ccc_{cc,u,p}$ collection cost of collection centre $cc \in CC$ for product $u \in U$ in period $p \in P$ $crm_{rm,u,p}$ remanufacturing cost of remanufacturer $rm \in RM$ for product $u \in U$ in period $p \in P$ $crm_{rm,u,p}$ recycling cost of recycling centre $rc \in RC$ for product $u \in U$ in period $p \in P$ $crd_{m,dc,p}$ recycling cost of recycling centre $rc \in RC$ for product $u \in U$ in period $p \in P$ $tdcr_{dc,r,p}$ transportation cost between manufacturer $m \in M$ and distribution centre $dc \in DC$ in period $p \in P$ $tdcr_{dc,r,p}$ transportation cost between retailer $r \in R$ and collection centre $cc \in CC$ in period $p \in P$ $tccr_{r,cc,p}$ transportation cost between collection centre $cc \in CC$ and remanufacturing centre $rm \in RM$ in period $p \in P$ $tccr_{cc,rc,p}$ transportation cost between collection centre $cc \in CC$ and recycle centre $rc \in RC$ in period $p \in P$ $tccr_{cc,rc,p}$ transportation cost between remanufacturing centre $rm \in RM$ and retailer $r \in R$ $rmdc_{rm,dc,p}$ transportation cost between remanufacturing centre $rm \in RM$ and retailer $r \in R$ $rmc_{rm,rc,p}$ transportation cost between remanufacturing centre $rm \in RM$ and retailer $r \in R$ $rmc_{rm,rc,p}$ transportation cost between remanufacturing centre $rm \in RM$ and recycling centre $rc \in RC$ in period $p \in P$	srm _{rm} ,	cost of creation of jobs in remanufacturer $rm \in RM$
$cdc_{dc,u,p}$ cost of distribution centre $dc \in DC$ for product $u \in U$ in period $p \in P$ $cr_{r,u,p}$ cost of retailer $r \in R$ for product $u \in U$ in period $p \in P$ $ccc_{cc,u,p}$ collection cost of collection centre $cc \in CC$ for product $u \in U$ in period $p \in P$ $crm_{rm,u,p}$ remanufacturing cost of remanufacturer $rm \in RM$ for product $u \in U$ in period $p \in P$ $crc_{rc,u,p}$ recycling cost of recycling centre $rc \in RC$ for product $u \in U$ in period $p \in P$ $transportation cost between manufacturer m \in M and distribution centre dc\in DC in period p \in Ptdcr_{dc,r,p}transportation cost between distribution centre dc \in DC and retailer r \in R inperiod p \in Ptrcc_{r,cc,p}transportation cost between retailer r \in R and collection centre cc \in CC inperiod P \in Ptccrm_{cc,rm,p}transportation cost between collection centre cc \in CC and remanufacturingcentre rm \in RM in period p \in Ptccrc_{cc,rc,p}transportation cost between collection centre cc \in CC and recycle centre rc \in RC in period p \in Ptrmc_{rm,dc,p}transportation cost between remanufacturing centre rm \in RM and retailer r \in Rrmrc_{rm,rc,p}transportation cost between remanufacturing centre rm \in RM and retailer r \in Rrmrc_{rm,rc,p}transportation cost between remanufacturing centre rm \in RM and recyclingcentre rc \in RC in period p \in P$	src _{rc} ,	cost of creation of jobs in recycling centre $rc \in RC$
$cr_{r,u,p}$ cost of retailer $r \in R$ for product $u \in U$ in period $p \in P$ $ccc_{c,u,p}$ collection cost of collection centre $cc \in CC$ for product $u \in U$ in period $p \in P$ $crm_{rm,u,p}$ remanufacturing cost of remanufacturer $rm \in RM$ for product $u \in U$ in period $p \in P$ $crc_{r,c,u,p}$ recycling cost of recycling centre $rc \in RC$ for product $u \in U$ in period $p \in P$ $trdc_{m,dc,p}$ transportation cost between manufacturer $m \in M$ and distribution centre dc $\in DC$ in period $p \in P$ transportation cost between distribution centre dc $\in DC$ and retailer $r \in R$ in period $p \in P$ $tdcr_{dc,r,p}$ transportation cost between retailer $r \in R$ and collection centre $cc \in CC$ in period $P \in P$ $tccrm_{cc,rm,p}$ transportation cost between collection centre $cc \in CC$ and remanufacturing centre $rm \in RM$ in period $p \in P$ $tccrm_{cc,rm,p}$ transportation cost between collection centre $cc \in CC$ and recycle centre $rc \in RC$ in period $p \in P$ $trmdc_{rm,dc,p}$ transportation cost between remanufacturing centre $rm \in RM$ and retailer $r \in R$ $rmmc_{rm,dc,p}$ transportation cost between remanufacturing centre $rm \in RM$ and retailer $r \in R$ $rmmc_{rm,dc,p}$ transportation cost between remanufacturing centre $rm \in RM$ and retailer $r \in R$ $rmmc_{rm,dc,p}$ transportation cost between remanufacturing centre $rm \in RM$ and recycling centre $rc \in RC$ in period $p \in P$	<i>ст_{т,и,р}</i> ,	
$ccc_{c,u,p}$ collection cost of collection centre $cc \in CC$ for product $u \in U$ in period $p \in P$ $crm_{rm,u,p}$ remanufacturing cost of remanufacturer $rm \in RM$ for product $u \in U$ in period $p \in P$ $crc_{r,u,p}$ recycling cost of recycling centre $rc \in RC$ for product $u \in U$ in period $p \in P$ $tmdc_{m,dc,p}$ transportation cost between manufacturer $m \in M$ and distribution centre dc $\in DC$ in period $p \in P$ transportation cost between distribution centre dc $\in DC$ and retailer $r \in R$ in period $p \in P$ $trcc_{r,cc,p}$ transportation cost between retailer $r \in R$ and collection centre $cc \in CC$ in period $P \in P$ $tccrm_{cc,rm,p}$ transportation cost between collection centre $cc \in CC$ and remanufacturing centre $rm \in RM$ in period $p \in P$ $tccrm_{cc,rm,p}$ transportation cost between collection centre $cc \in CC$ and recycle centre $rc \in RC$ in period $p \in P$ $trccr_{r,cc,p}$ transportation cost between remanufacturing centre $rm \in RM$ and retailer $r \in R$ $trmdc_{rm,dc,p}$ transportation cost between remanufacturing centre $rm \in RM$ and retailer $r \in R$ $trmdc_{rm,dc,p}$ transportation cost between remanufacturing centre $rm \in RM$ and retailer $r \in R$ $trmdc_{rm,dc,p}$ transportation cost between remanufacturing centre $rm \in RM$ and retailer $r \in R$ in period $p \in P$ $trmc_{rm,rc,p}$ transportation cost between remanufacturing centre $rm \in RM$ and recycling centre $rc \in RC$ in period $p \in P$	$cdc_{dc,u,p}$,	
$crm_{rm,u,p}$ remanufacturing cost of remanufacturer $rm \in RM$ for product $u \in U$ in period $p \in P$ $crc_{r,u,p}$ recycling cost of recycling centre $rc \in RC$ for product $u \in U$ in period $p \in P$ $tmdc_{m,dc,p}$ transportation cost between manufacturer $m \in M$ and distribution centre dc $\in DC$ in period $p \in P$ $tdcr_{dc.r,p}$ transportation cost between distribution centre dc $\in DC$ and retailer $r \in R$ in period $p \in P$ $trcc_{r,cc,p}$ transportation cost between retailer $r \in R$ and collection centre $cc \in CC$ in period $P \in P$ $tccrm_{cc,rm,p}$ transportation cost between collection centre $cc \in CC$ and remanufacturing centre $rm \in RM$ in period $p \in P$ $tccrm_{cc,rm,p}$ transportation cost between collection centre $cc \in CC$ and recycle centre $rc \in RC$ in period $p \in P$ $trmdc_{rm,dc,p}$ transportation cost between remanufacturing centre $rm \in RM$ and retailer $r \in R$ in period $p \in P$ $trmdc_{rm,dc,p}$ transportation cost between remanufacturing centre $rm \in RM$ and retailer $r \in R$ in period $p \in P$ $trmc_{rm,rc,p}$ transportation cost between remanufacturing centre $rm \in RM$ and recycling centre $rc \in RC$ in period $p \in P$	$cr_{r,u,p},$	
$p \in P$ $crc_{rc,u,p}$ recycling cost of recycling centre $rc \in RC$ for product $u \in U$ in period $p \in P$ $tmdc_{m,dc,p}$ transportation cost between manufacturer $m \in M$ and distribution centre dc $\in DC$ in period $p \in P$ $tdcr_{dc.r,p}$ transportation cost between distribution centre dc $\in DC$ and retailer $r \in R$ in $period p \in P$ $trcc_{r,cc,p}$ transportation cost between retailer $r \in R$ and collection centre $cc \in CC$ in $period P \in P$ $tccrm_{cc,rm,p}$ transportation cost between collection centre $cc \in CC$ and remanufacturing centre $rm \in RM$ in period $p \in P$ $tccrc_{cc,rc,p}$ transportation cost between collection centre $cc \in CC$ and recycle centre $rc \in RC$ in period $p \in P$ $trmdc_{rm,dc,p}$ transportation cost between remanufacturing centre $rm \in RM$ and retailer $r \in R$ in period $p \in P$ $trmc_{rm,rc,p}$ transportation cost between remanufacturing centre $rm \in RM$ and retailer $r \in R$ in period $p \in P$ $trmrc_{rm,rc,p}$ transportation cost between remanufacturing centre $rm \in RM$ and retailer $r \in R$ in period $p \in P$	$ccc_{cc,u,p},$	
$crc_{rc,u,p}$ recycling cost of recycling centre $rc \in RC$ for product $u \in U$ in period $p \in P$ $tmdc_{m,dc,p}$ transportation cost between manufacturer $m \in M$ and distribution centre dc $\in DC$ in period $p \in P$ $tdcr_{dc,r,p}$ transportation cost between distribution centre dc $\in DC$ and retailer $r \in R$ in period $p \in P$ $trcc_{r,cc,p}$ transportation cost between retailer $r \in R$ and collection centre $cc \in CC$ in period $P \in P$ $tccrm_{cc,rm,p}$ transportation cost between collection centre $cc \in CC$ and remanufacturing centre $rm \in RM$ in period $p \in P$ $tccrc_{cc,rc,p}$ transportation cost between collection centre $cc \in CC$ and recycle centre $rc \in RC$ in period $p \in P$ $tccrc_{cc,rc,p}$ transportation cost between remanufacturing centre $rm \in RM$ and retailer $r \in R$ $trmdc_{rm,dc,p}$ transportation cost between remanufacturing centre $rm \in RM$ and retailer $r \in R$ in period $p \in P$ $trmc_{rm,rc,p}$ transportation cost between remanufacturing centre $rm \in RM$ and retailer $r \in R$ in period $p \in P$ $trmrc_{rm,rc,p}$ transportation cost between remanufacturing centre $rm \in RM$ and recycling centre $rc \in RC$ in period $p \in P$	crm _{rm,u,p} ,	
$tmdc_{m,dc,pr}$ transportation cost between manufacturer $m \in M$ and distribution centre dc $\in DC$ in period $p \in P$ $tdcr_{dc,r,pr}$ transportation cost between distribution centre dc $\in DC$ and retailer $r \in R$ in period $p \in P$ $trcc_{r,cc,pr}$ transportation cost between retailer $r \in R$ and collection centre $cc \in CC$ in period $P \in P$ $tccrm_{cc,rm,pr}$ transportation cost between collection centre $cc \in CC$ and remanufacturing centre $rm \in RM$ in period $p \in P$ $tccrc_{cc,rc,pr}$ transportation cost between collection centre $cc \in CC$ and recycle centre $rc \in RC$ in period $p \in P$ $trmdc_{rm,dc,pr}$ transportation cost between remanufacturing centre $rm \in RM$ and retailer $r \in R$ in period $p \in P$ $trmrc_{rm,rc,pr}$ transportation cost between remanufacturing centre $rm \in RM$ and retailer $r \in R$ in period $p \in P$ $trmrc_{rm,rc,pr}$ transportation cost between remanufacturing centre $rm \in RM$ and retailer $r \in R$ in period $p \in P$ $trmrc_{rm,rc,pr}$ transportation cost between remanufacturing centre $rm \in RM$ and recycling centre $rc \in RC$ in period $p \in P$		-
$ \in DC \text{ in period } p \in P $ $ tdcr_{dc.r.p}, \qquad transportation cost between distribution centre dc \in DC and retailer r \in R in period p \in P $ $ trcc_{r,cc,p}, \qquad transportation cost between retailer r \in R and collection centre cc \in CC in period P \in P $ $ tccrm_{cc,rm,p}, \qquad transportation cost between collection centre cc \in CC and remanufacturing centre rm \in RM in period p \in P $ $ tccrc_{cc,rc,p}, \qquad transportation cost between collection centre cc \in CC and recycle centre rc \in RC in period p \in P $ $ trmdc_{rm,dc,p}, \qquad transportation cost between remanufacturing centre rm \in RM and retailer r \in R in period p \in P $ $ trmrc_{rm,rc,p}, \qquad transportation cost between remanufacturing centre rm \in RM and retailer r \in R in period p \in P $ $ trmrc_{rm,rc,p}, \qquad transportation cost between remanufacturing centre rm \in RM and recycling centre rc \in RC in period p \in P $		
$tdcr_{dc.r.p}$ transportation cost between distribution centre $dc \in DC$ and retailer $r \in R$ in period $p \in P$ $trcc_{r,cc,p}$ transportation cost between retailer $r \in R$ and collection centre $cc \in CC$ in period $P \in P$ $tccrm_{cc,rm,p}$ transportation cost between collection centre $cc \in CC$ and remanufacturing centre $rm \in RM$ in period $p \in P$ $tccrc_{cc,rc,p}$ transportation cost between collection centre $cc \in CC$ and remanufacturing centre $rm \in RM$ in period $p \in P$ $tccrc_{cc,rc,p}$ transportation cost between collection centre $cc \in CC$ and recycle centre $rc \in$ RC in period $p \in P$ $trmdc_{rm,dc,p}$ transportation cost between remanufacturing centre $rm \in RM$ and retailer $r \in$ R in period $p \in P$ $trmrc_{rm,rc,p}$ transportation cost between remanufacturing centre $rm \in RM$ and recycling centre $rc \in RC$ in period $p \in P$ $trmrc_{rm,rc,p}$ transportation cost between remanufacturing centre $rm \in RM$ and recycling centre $rc \in RC$ in period $p \in P$	$tmdc_{m,dc,p}$,	-
period $p \in P$ trcc_{r,cc,p}transportation cost between retailer $r \in R$ and collection centre $cc \in CC$ in period $P \in P$ tccrm_{cc,rm,p}transportation cost between collection centre $cc \in CC$ and remanufacturing centre $rm \in RM$ in period $p \in P$ tccrc_{cc,rc,p}transportation cost between collection centre $cc \in CC$ and recycle centre $rc \in RC$ in period $p \in P$ trmdc_{rm,dc,p}transportation cost between remanufacturing centre $rm \in RM$ and retailer $r \in R$ in period $p \in P$ trmrc_{rm,rc,p}transportation cost between remanufacturing centre $rm \in RM$ and retailer $r \in R$ in period $p \in P$ trmrc_{rm,rc,p}transportation cost between remanufacturing centre $rm \in RM$ and recycling centre $rc \in RC$ in period $p \in P$	tdcr _{de a pr}	
$trcc_{r,cc,p}$ transportation cost between retailer $r \in R$ and collection centre $cc \in CC$ in period $P \in P$ $tccrm_{cc,rm,p}$ transportation cost between collection centre $cc \in CC$ and remanufacturing centre $rm \in RM$ in period $p \in P$ $tccrc_{cc,rc,p}$ transportation cost between collection centre $cc \in CC$ and recycle centre $rc \in$ RC in period $p \in P$ $trmdc_{rm,dc,p}$ transportation cost between remanufacturing centre $rm \in RM$ and retailer $r \in$ R in period $p \in P$ $trmrc_{rm,rc,p}$ transportation cost between remanufacturing centre $rm \in RM$ and retailer $r \in$ R in period $p \in P$ $trmrc_{rm,rc,p}$ transportation cost between remanufacturing centre $rm \in RM$ and recycling centre $rc \in RC$ in period $p \in P$	uc.r.ps	-
period $P \in P$ tccrm_{cc,rm,p}transportation cost between collection centre $cc \in CC$ and remanufacturing centre $rm \in RM$ in period $p \in P$ tccrc_{cc,rc,p}transportation cost between collection centre $cc \in CC$ and recycle centre $rc \in$ RC in period $p \in P$ trmdc_{rm,dc,p}transportation cost between remanufacturing centre $rm \in RM$ and retailer $r \in$ R in period $p \in P$ trmrc_{rm,rc,p}transportation cost between remanufacturing centre $rm \in RM$ and retailer $r \in$ R in period $p \in P$ trmrc_{rm,rc,p}transportation cost between remanufacturing centre $rm \in RM$ and recycling centre $rc \in RC$ in period $p \in P$	$trcc_{r,cc,p}$	
$tccrm_{cc,rm,p}$ transportation cost between collection centre $cc \in CC$ and remanufacturing centre $rm \in RM$ in period $p \in P$ $tccrc_{cc,rc,p}$ transportation cost between collection centre $cc \in CC$ and recycle centre $rc \in$ RC in period $p \in P$ $trmdc_{rm,dc,p}$ transportation cost between remanufacturing centre $rm \in RM$ and retailer $r \in$ R in period $p \in P$ $trmrc_{rm,rc,p}$ transportation cost between remanufacturing centre $rm \in RM$ and recycling centre $rc \in RC$ in period $p \in P$ $trmrc_{rm,rc,p}$ transportation cost between remanufacturing centre $rm \in RM$ and recycling centre $rc \in RC$ in period $p \in P$,,,,,,,,,,,,,,,,,,,,,,,,,,,,,,,,,,,,,,	-
tccrc_{cc,rc,p},centre rm \in RM in period $p \in P$ tccrc_{cc,rc,p},transportation cost between collection centre $cc \in CC$ and recycle centre $rc \in$ RC in period $p \in P$ trmdc_{rm,dc,p},transportation cost between remanufacturing centre rm \in RM and retailer $r \in$ R in period $p \in P$ trmrc_{rm,rc,p},transportation cost between remanufacturing centre rm \in RM and recycling centre rc \in RC in period $p \in P$	tccrm _{cc,rm,t}	•
RC in period $p \in P$ trmdc_{rm,dc,p}RC in period $p \in P$ trmrc_{rm,rc,p}transportation cost between remanufacturing centre $rm \in RM$ and retailer $r \in R$ in period $p \in P$ trmrc rm,rc,ptransportation cost between remanufacturing centre $rm \in RM$ and recycling centre $rc \in RC$ in period $p \in P$		-
RC in period $p \in P$ trmdc_{rm,dc,p}transportation cost between remanufacturing centre $rm \in RM$ and retailer $r \in R$ in period $p \in P$ trmrc_{rm,rc,p}transportation cost between remanufacturing centre $rm \in RM$ and recycling centre $rc \in RC$ in period $p \in P$	<i>tccrc_{cc,rc,p}</i> ,	transportation cost between collection centre $cc \in CC$ and recycle centre $rc \in$
$rmrc_{rm,rc,p}$ R in period $p \in P$ $trmrc_{rm,rc,p}$ transportation cost between remanufacturing centre $rm \in RM$ and recycling centre $rc \in RC$ in period $p \in P$		RC in period $p \in P$
R in period $p \in P$ trmrc_{rm,rc,p}transportation cost between remanufacturing centre $rm \in RM$ and recycling centre $rc \in RC$ in period $p \in P$	trmdc _{rm,dc,p} ,	transportation cost between remanufacturing centre rm \in RM and retailer r \in
centre $rc \in RC$ in period $p \in P$	*	R in period $p \in P$
	trmrc _{rm,rc,p} ,	transportation cost between remanufacturing centre $rm \in RM$ and recycling
$\alpha_{u,p}$, percentage of return product from customer for product $u \in U$ in period $p \in C$		centre $rc \in RC$ in period $p \in P$
	$\alpha_{u,p}$,	percentage of return product from customer for product $u \in U$ in period $p \in$
P		
$\mu_{u,p}$, percentage of return product from collection centre $cc \in CC$ for product $u \in$	$\mu_{u,p}$,	
	0	
U in period $p \in P$ to recycle centre $rc \in RC$	$\beta_{u,p}$,	percentage of product sent to the distribution centre $dc \in DC$ in period $p \in P$
U in period $p \in P$ to recycle centre $rc \in RC$	$\beta_{u,p}$	
U in period $p \in P$ to recycle centre $rc \in RC$ $\beta_{u,p}$ percentage of product sent to the distribution centre $dc \in DC$ in period $p \in P$	*	*

Variables:

 $mdc_{m,dc,u,p}$,

quantity of product $u \in U$ shipped from manufacture $m \in M$ to distribution centre $dc \in DC$ in period $p \in P$

dcr _{dc,r,u,p} ,	quantity of product $u \in U$ shipped from distribution centre $dc \in DC$ to retailer
	$r \in R$ in period $p \in P$
<i>rcc</i> _{r,cc,p,u} ,	quantity of product $u \in U$ shipped from customer $k \in K$ to collection centre
	$cc \in CC$ in period $p \in P$
сстт _{сс,rm,u,p} ,	quantity of product $u \in U$ shipped from collection centre $cc \in CC$ to remanu-
	facture centre rm \in RM in period p \in P
ccrc _{cc,rc,u,p} ,	quantity of product $u \in U$ shipped from collection centre $cc \in CC$ to recycling
	centre $rc \in RC$ in period $p \in P$
rmdc _{rm,dc,u,p} ,	quantity of product $u \in U$ shipped from remanufacture centre $rm \in RM$ to
	retailer $R \in R$ in period $p \in P$
rmrc _{rm,rc,u,p} ,	quantity of product $u \in U$ shipped from remanufacture centre $rm \in RM$ to
	recycle centre $rc \in RC$ in period $p \in P$
$\delta r_{\mathrm{r},u,p}$,	quantity of non-satisfied demand of retailer $r \in R$ in period $p \in P$ for product
	$u \in U$

Binary variables:

bm _m ,	1 if manufacturer $m \in M$ is open; 0 otherwise
bdc _{dc} ,	1 if distribution canter dc \in DC is open; 0 otherwise
br _r ,	1 if retailer $r \in R$ is open; 0 otherwise
bcc _{cc} ,	1 if collection canter $cc \in CC$ is open; 0 otherwise
brm _{rm} ,	1 if remanufacturing canter rm \in RM is open; 0 otherwise
brc _{rc} ,	1 if recycling canter $rc \in RC$ is open; 0 otherwise

Mathematical formulation. The mathematical formulation of the model is presented below. The model has two objectives: profit maximisation and job creation maximisation. Objective one is to maximise profit, which is calculated by deducting total cost from total revenue Eq (1). Total costs include cost of job creation Eq (2), fixed facility opening costs Eq (3), transportation cost Eq (4), processing cost Eq (5) and penalty cost of not satisfying demand Eq (6). Objective two is to maximise job creation by defining the number of jobs created with the opening of the facility Eq (7).

Objective Function Z1: maximize profit

,

$$\left(\sum_{r}\sum_{u}\sum_{p}(dr_{r,u,p}-\delta r_{r,u,p})*p_{u}\right)-$$
(1)

$$\left(\sum_{m} ((sm_{m} + om_{m}) * bm_{m}) + \sum_{dc} ((sdc_{dc} + odc_{dc}) * bdc_{dc}) + \sum_{r} ((sr_{r} + or_{r}) * br_{r}) + \sum_{cc} ((scc_{cc} + occ_{cc}) * bcc_{cc}) + \sum_{rm} ((srm_{rm} + orm_{rm}) * brm_{rm}) + \sum ((src_{rc} + orc_{rc}) * brc_{rc}) + (2) + \sum_{rm} ((src_{rc} + orc_{rc}) * brc_{rc}) + (2) + \sum_{rm} ((src_{rc} + orc_{rc}) * brc_{rc}) + \sum_{rm} ((src_{rc} + orc_{rc}) * brc_{rc}) + (2) + \sum_{rm} ((src_{rc} + orc_{rc}) * brc_{rc}) + \sum_{rm} (src_{rc} + orc_{rc}) * brc_{rc}) + \sum_{$$

$$\sum_{m} bm_{m} * om_{m} + \sum_{dc} bdc_{dc} * odc_{dc} + \sum_{r} br_{r} * or_{r} + \sum_{cc} bcc_{cc} * occ_{cc} + \sum_{rm} brm_{rm} * orm_{rm} + \sum_{rc} brc_{rc} * orc_{rc} +$$
(3)

$$\sum_{m}\sum_{dc}\sum_{u}\sum_{p}mdc_{m,dc,u,p}*tmdc_{m,dc,p}+\sum_{dc}\sum_{r}\sum_{u}\sum_{p}dcr_{dc,r,u,p}*tdcr_{dc,r,p}+$$

$$\sum_{r}\sum_{cc}\sum_{u}\sum_{p}rcc_{r,cc,u,p}*trcc_{r,cc,p}+\sum_{cc}\sum_{rm}\sum_{u}\sum_{p}ccrm_{cc,rm,u,p}*tccrm_{cc,rm,p}+$$

$$\sum_{cc}\sum_{r}\sum_{u}\sum_{p}ccrc_{cc,rc,u,p}*tccrc_{cc,rc,p}+\sum_{rm}\sum_{dc}\sum_{u}\sum_{p}rmdc_{rm,dc,u,p}*trmdc_{rm,dc,p}+$$

$$\sum_{rm}\sum_{rc}\sum_{u}\sum_{p}rmrc_{rm,rc,u,p}*trmrc_{rm,rc,p}+ \qquad (4)$$

$$\sum_{m}\sum_{dc}\sum_{u}\sum_{p}mdc_{m,dc,u,p}*cm_{m,u,p}+\sum_{dc}\sum_{r}\sum_{k}\sum_{u}\sum_{p}dcr_{dc,r,u,p}*cdc_{dc,u,p}+$$

$$\sum_{cc}\sum_{rm}\sum_{rc}\sum_{u}\sum_{p}(ccrm_{cc,rm,u,p}+ccrc_{cc,rc,u,p})*ccc_{cc,u,p}+$$

$$\sum_{rm}\sum_{rc}\sum_{dc}\sum_{u}\sum_{p}(rmdc_{rm,dc,u,p}+rmrc_{rm,rc,u,p})*crm_{rm,u,p}+ \qquad (5)$$

$$\sum_{r}\sum_{u}\sum_{p}pr_{r,u,p}*\delta r_{r,u,p}) \qquad (6)$$

Objective Function Z2: Maximize job creation

$$\sum_{m} jm_{m} * bm_{m} + \sum_{dc} jdc_{dc} * bdc_{dc} + \sum_{r} jr_{r} * br_{r} + \sum_{cc} jcc_{cc} * bcc_{cc} + \sum_{rm} jrm_{rm} * brm_{rm} + \sum_{r} jrc_{rc} * brc_{rc}$$

$$(7)$$

Constraints:

The model constraints are defined as follows:

$$\sum_{dc} mdc_{m,dc,u,p} \le bm_m * km_m \qquad \forall m, u, p \tag{8}$$

$$\sum_{k} mdc_{m,dc,u,p} + \sum_{r} rmdc_{rm,dc,u,p} \leq bdc_{dc} * kdc_{dc} \qquad \forall dc, u, p$$
(9)

$$\sum_{dc} dcr_{dc,r,u,p} \le br_r * kr_r \qquad \forall r, u, p$$
(10)

$$\sum_{rm} ccrm_{cc,rm,u,p} + \sum_{rc} ccrc_{cc,rc,u,p} \le bcc_{cc} * kcc_{cc} \qquad \forall cc, u, p$$
(11)

$$\sum_{r} rmdc_{rm,dc,u,p} + \sum_{rc} rmrc_{rm,rc,u,p} \le brm_{rm} * krm_{rm} \qquad \forall rm, u, p$$
(12)

$$\sum_{rm} rmrc_{rm,rc,u,p} + \sum_{cc} ccrc_{cc,rc,u,p} \le brc_{rc} * krc_{rc} \qquad \forall rc, u, p$$
(13)

$$\sum_{dc} dcr_{dc,r,u,p} + \delta r_{r,u,p} \ge dr_{r,u,p} \qquad \forall r, u, p$$
(14)

$$\sum_{m} mdc_{m,dc,u,p} + \sum_{k} rmdc_{rm,dc,u,p} = \sum_{r} dcr_{dc,r,u,p} \qquad \forall dc, u, p$$
(15)

$$\alpha_{u,p} * \sum_{dc} dcr_{dc,r,u,p} = \sum_{cc} rcc_{r,cc,u,p} \qquad \forall r, u, p$$
(16)

$$\mu_{u,p} * \sum_{r} rcc_{r,cc,u,p} = \sum_{rc} ccrc_{cc,rc,u,p} \qquad \forall cc, u, p$$
(17)

$$(1 - \mu_{u,p}) * \sum_{r} rcc_{r,cc,u,p} = \sum_{rm} ccrm_{cc,rm,u,p} \qquad \forall cc, u, p$$
(18)

$$\beta_{u,p} * \sum_{cc} ccrm_{cc,rm,u,p} = \sum_{dc} rmdc_{cc,dc,u,p} \qquad \forall rm, u, p$$
(19)

$$(1 - \beta_{u,p}) * \sum_{cc} ccrm_{cc,rm,u,p} = \sum_{rc} rmrc_{rm,rc,u,p} \qquad \forall rm, u, p$$
(20)

$$mdc_{m,dc,u,p}, dcr_{dc,r,u,p}, rcc_{r,cc,p,u}, ccrm_{cc,rm,u,p}, ccrc_{cc,rc,u,p}, rmdc_{rm,dc,u,p}, rmrc_{rm,rc,u,p} \ge 0$$
(21)

$$bm_m, bdc_{dc}, br_r, bcc_{cc}, brm_{rm}, brc_{rc} \in \{0, 1\}$$

$$(22)$$

Constraints (8)–(13) are capacity constraints. Constraint (8) ensures production capacity of manufacturing centre. Constraint (9) guarantees distribution centre has enough holding capacity for distribution of products. Constraint (10) shows retailers have enough capacity to respond to the demand. Constraint (11) expresses the capacity of collection centres for collecting return product. Constraints (12) and (13) ensure return products will not exceed the capacity of remanufacturing centres and recycling centres. Demand fulfilment is guaranteed by Constraint (14). Constraints (15)–(20) are equilibrium constraints, which ensure the flow balance at the distribution centre, retailer, collection centre, and remanufacturing centre. Constraint (21) imposes a non-negative decision variable. Finally, Constraint (22) characterises the binary variable.

Non-dominated sorting genetic algorithm II (NSGA-II) solution to multiobjective problem

Here, a multi-objective model with two conflicting objectives was proposed. Multi-objective optimisation is to optimise two or more conflicting objectives with regard to a set of group constraints simultaneously [48]. If the optimisation of one objective leads to the automatic optimisation of the other, it is not a multi-objective optimisation. There is a group of solution methods for multi-objective problems called classical multi-objective optimisation methods such as ε -constraint, weighted sum, and goal programming. However, there are other

evolutionary methods can be classified as non-classical method such as particle swarm optimization, simulated annealing, non-dominated sorting genetic algorithm-II (NSGA-II) and Strength Pareto Evolutionary Algorithm II. All these methods are Pareto-based techniques aiming to defines best Pareto optimal solution. Among these methods NSGA-II and Strength Pareto Evolutionary Algorithm II become common approach for solving multi-objective problems [49]. Deb et al. [50] expressed that the performance of NSGA-II in is much better in compared with other multi-objective optimizers. Fallah-Mehdipour et al. [51] demonstrated NSGA-II is more successful to provide optimum solution in comparison with multi-objective particle swarm optimization (MOPSO). In order to resolve the model, the non-dominated sorting genetic algorithm II (NSGA-II) is utilised.

Deb et al. [52] have indicate that any evolutionary algorithm which is applied to multiobjective problems should meet two criteria including set of solutions with Pareto frontier and uniform distribution of Pareto frontier. Therefore, the winner is the dominant solution and is selected for mating. Furthermore, if two solutions are non-dominant, the selected solution is the one with lower density of solution. "Solution density" is evaluated by means of a crowding distance. Moreover, the mutation randomly draws a solutions matrix. In fact, NSGA-II generates several solutions that, based on the criteria and constraints, select the feasible solution. This feasible solution will be pictured in the Pareto frontier figure.

NSGA-II algorithm starts with the generating of a random parent population with the size of n-Pop. By evaluating the population with the objective function, the population is ranked based on the non-domination sorting procedure to produce Pareto fronts. The algorithm gives the population a rank starting from level 1 for the best level, level 2 second best level and so on. The next step is calculation of "crowding distance" Eq (23) between members of each level [53]. In order to operate binary tournament selection, it is required to compute both the crowding distance and the rank for the members of the population. Two members of the population are selected and the one with larger crowding distance is selected if it is at the same level; otherwise, the member with the lower level is chosen. The next step consists of creating an offspring population and operation of cross-over and mutation. Finally, for the selection of the population with the same size of n-Pop by using sorting procedure, this process will stop when the stopping condition is met. At the end, a set of non-dominated Pareto-optimal solutions are attained which are the best in terms of multi-objective optimisation.

$$d_{I} = \sum_{i=1}^{B} \frac{f_{i}(x) - F}{f_{i}^{\max} - f_{i}^{\min}}$$
(23)

Results and discussions

In this section, in order to test the proposed model, an illustrative example is generated and the results are reported. It is found based on the literature review that several test problems have been proposed. Since, our proposed model is different from the others in the literature, the various problem sizes were randomly generated to test the proposed model. The detailed size of problems is shown in <u>Table 2</u>. For instance, in the test problem 1, there are four manufacturers, eight distribution centres, ten retailers, six collection centres, four remanufacturing centres and four recycling centres. Two types of products will be served to meet the customers' demand in two particular periods.

In the solution phase of the problem, the proposed model is determined with nominal data. Table 3 shows the range of parameters that have been used in the model.

The NSGA-II algorithm described in section 3.2 was programmed in MATLAB software, run on a personal computer with 2.27 GHz CPU and 4 GB main memory, and applied to solve



Table 2. Size of test problem.

Problem No.	No. potential manufacturer	No. distribution centre	No. of retailer	No. of collection centre	No. of remanufacturing centre	No. of recycling centre	No. of period	No. of product
1	4	8	10	6	4	4	2	2
2	5	10	15	15	15	5	2	2
3	10	20	40	20	20	15	2	2
4	30	50	70	40	40	20	2	2

https://doi.org/10.1371/journal.pone.0174951.t002

the optimisation problem. The NSGA-II parameters were set as follows: population size 50; number of iteration 200; crossover rate 0.8; and mutation rate 0.5.

The result shown here in Fig 2 is the Pareto optimal solution. Hence, Pareto frontier optimal solutions graph is the key in multi-objective optimisation. The result for one random run shows 29 recognised particular solutions for the network configuration. Table 4 shows the list of solutions with objective value and network configurations. For instance, Table 4 shows solution number 2 states that manufacture centre 1, 3 and 4 need to be open; distribution centres 1, 2, 3, 5 and 6 should be open; collection centres 1 and 5 must be open; remanufacture and recycling centres 4 and 1 need to be open respectively.

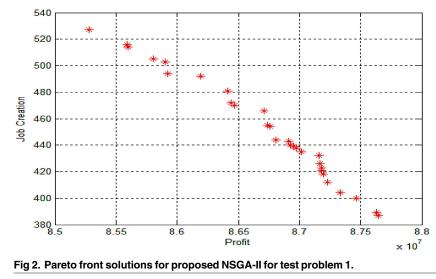
Fuzzy-based best compromise solution

Multi-object optimisation would not yield a single solution. Moreover, it has a conflicting goal in such a way that improvement in maximising one objective leads to sacrificing the other objective. Therefore, selecting one solution is a difficult task. However, we need to select one solution, the so-called 'best compromise solution', which to some extent satisfies other objectives.

Table 3. Nominal data for proposed model.

Parameters	Corresponding random distribution
om _m	Uniform (500000–700000)
odc _{dc} , occ _{cc}	Uniform (100000–200000)
Or _r	Uniform (50000–100000)
orm _{rm} , orc _{rc}	Uniform (200000–400000)
$dr_{r,u,p}$	Uniform (300–500)
<i>pr_{r,u,p}</i>	Uniform (40–90)
km _m	Uniform (4500–5500)
kdc _{dc}	Uniform (1800–2500)
kr _r	Uniform (1300–2000)
kcc _{cc} , krm _{rm} , krc _{rc}	Uniform (4000–8000)
$jm_m, jdc_{dc}, jr_r, jcc_{cc}, jrm_{rm}, jrc_{rc}$	Uniform (10–20)
<i>p</i> _u	Uniform (5000–9000)
sm _m , sdc _{dc} , sr _r , scc _{cc} , srm _{rm} , src _{rc}	Uniform (400–600)
$cm_{m,u,p}, cdc_{dc,u,p}, ccc_{cc,u,p}, crm_{rm,u,p}, crc_{rc,u,p}$	Uniform (3–8)
$tm dc_{m,dc,p}$,	Uniform (2–4)
tdcr _{dc.r.p} , trcc _{r,cc,p} , tccrm _{cc,rm,p} , tccrc _{cc,rc,p} , trmdc _{rm,dc,p} , trmrc _{rm,rc,p}	Uniform (4–6)
$a_{u,p}$	0.8
$\mu_{u,p}$	0.4
$\beta_{u,p}$	0.8

https://doi.org/10.1371/journal.pone.0174951.t003



https://doi.org/10.1371/journal.pone.0174951.g002

After obtaining the Pareto optimal solution, the decision maker may need to choose one best solution based on his preference. To deal with this dilemma a fuzzy set mechanism (Fig 3) is defined to deal with this situation. A linear membership function $u_{i,k}$ (k^{th} objective function, i^{th} solution) is defined Eq (24) for the objective function F_i as follows:

$$u_{i,k} = \begin{cases} 1, & F_{i,k} \ge F_k^{\max} \\ \frac{F_{i,k} - F_k^{\min}}{F_k^{\max} - F_k^{\min}}, & F_k^{\min} \le F_{i,k} \le F_k^{\max} \\ 0, & F_{i,k} \le F_k^{\min} \end{cases}$$
(24)

Where F_k^{\min} and F_k^{\max} are the value of the maximum and minimum of the objective function, respectively. Therefore, membership function indicates the degree of achievement of the original objective function as value 1 or 0 or in between. The normalised membership Function (25) for any non-dominated solution k is as follows:

$$u_{i} = \frac{\sum_{i=1}^{o} u_{i,k}}{\sum_{k=1}^{s} \sum_{i=1}^{o} u_{i,k}}$$
(25)

where O and S are the number of objective functions and non-dominated solutions, respectively. The solution with the maximum membership u_k can be seen as the best compromise solution.

The results show that the model in favour of job creation wants to open all the facilities to increase the number of jobs that have been created. However, the model, in favour of profit, wants to open a certain number of facilities to gain its maximum. The obtained Pareto-optimal fronts form the model depicted and are shown in Fig 2. According to the results, the best compromise solution (BCS) for this model is achieved at solution number 13. The BCS shows that manufacturers 1, 3, 4; distribution centres 1, 2, 3, 5, 6; collection centres 1, 2, 3, 5, 6;

Solution	Profit	Job creation	2	Manufa		cturer			Distr	ibuti	Distribution centre	ntre				Colle	ction	Collection centre	ē	ш.	Rema	nufact centre	Remanufacturing centre		Recycling centre	ing c	entr
			-	~	e	4	-	~	e	4	5	9	~	8	-	2	e	4	5	9	-	N	3 4	-	2	°	4
	85279482	527	*		*	*	*	*	*		*	*			*	*	*		*	*	*	*	*	*	*	*	*
	87641846	387	*		*	*	*	*	*		*	*			*				*				*	*			
	86416070	481	*		*	*	*	*	*		*	*			*	*	*	*	*	*		*	*	*	*		
	86710477	466	*		*	*	*	*	*		*	*			*	*	*	*	*	*		*	*		*		
	85923664	494	*		*	*	*	*	*		*	*			*	*			*	*	*	*	*	*	*	*	*
	86194762	492	*		*	*	*	*	*		*	*			*	*	*	*	*	*	*		*	*	*		
	87629902	389	*		*	*	*	*	*		*	*			*					*			*	*			
	86465700	470	*		*	*	*	*	*		*	*			*	*	*	*	*	*	*		*		*		*
	87231219	412	*		*	*	*	*	*		*	*					*			*	*	*		*			
10	85587892	516	*		*	*	*	*	*		*	*			*	*	*	*	*	*	*	*	*	*	*	*	*
11	86810434	444	*		*	*	*	*	*		*	*			*	*		*	*	*		*	*	*			
12	87466940	400	*		*	*	*	*	*		*	*			*		*		*				*	*			
13	87157776	432	*		*	*	*	*	*		*	*			*	*	*		*	*			*	*			
14	87017215	435	*		*	*	*	*	*		*	*				*	*		*	*		*	*	*			
15	87329595	404	*		*	*	*	*	*		*	*				*			*			*	*	*			
16	86757571	454	*		*	*	*	*	*		*	*			*	*	*	*	*	*	*		*	*			
17	86740537	455	*		*	*	*	*	*		*	*			*	*	*	*	*	*		*		*			
18	85807939	505	*		*	*	*	*	*		*	*			*	*	*	*	*	*		*	*	*	*	*	*
19	85905497	503	*		*	*	*	*	*		*	*			*	*	*	*	*	*	*	*	*	*	*		*
20	85596977	514	*		*	*	*	*	*		*	*			*	*	*	*	*	*	*	*	*	*	*		*
21	87196258	418	*		*	*	*	*	*		*	*			*		*		*			*	*	*			
22	86910446	443	*		*	*	*	*	*		*	*			*	*		*	*	*	*		*	*			
23	86441122	472	*		*	*	*	*	*		*	*			*	*	*	*	*	*	*		*		*	*	
24	87164673	426	*		*	*	*	*	*		*	*			*	*		*	*	*	*			*			
25	87182344	421	*		*	*	*	*	*		*	*			*	*				*		*	*	*			
26	87178143	423	*		*	*	*	*	*		*	*			*		*	*	*	*	*			*			
27	86925249	440	*		*	*	*	*	*		*	*			*		*	*	*	*	*		*	*			
28	86956071	439	*		*	*	*	*	*		*	*			*				*	*	*	*		*	*		
29	86970935	438	*		*	*	*	*	*		*	*			*				*	*	*		*	*	*		

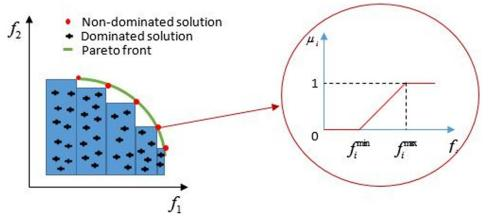


Fig 3. Fuzzy set mechanism (adopted from [54]).

remanufacture centre 4 and recycle centre 1 should open. In this configuration, the profit of BCS is equal to 87157776 and job creation equals 432.

In order to test the validity of our model, several test problems have been chosen. Table 5 shows the result of one random run of the programme. As mentioned above the fuzzy best compromise optimum value of all four-test problems are also shown in Table 5. The result shows that the increase in the number of facilities will result in an increase in the number of jobs created with CLSC.

Managerial Insights

The goal of mathematical modelling is to model the real situation based on the mathematical formulation. In this way, the actual situation could be simulated in mathematical form to reduce cost and time. Mathematical programming can help the decision makers by providing a sort of "decisions alternative" with numerical information to give a better understanding of the actual situation. In our proposed CLSC network, decision makers want to know from the sort of potential facility locations, which one should be selected and the flow between each individual facility. For the decision maker, it is important to know the expected total cost and total profit of such a CLSC network. Moreover, it is important to know the number of employees required.

The result shows that the number of jobs created and profit are two conflicting objectives. Increase in one leads to decrease of the other one. Therefore, a decision maker wants to make a reasonable decision in this dilemma. This paper suggests a fuzzy best compromise solution to help the decision maker to cope with it. The result also shows that, with increase in size of network, job creation will increase. Increase in jobs is as result of the increase in number of facilities. Moreover, our proposed model provides strategic decisions for the decision maker to reduce unemployment rate based on the incentive which is gained from the policy makers, in such way that the decision maker builds the facilities in an area with high unemployment rate.

Conclusions

As result of increased-environmental concern which has led firms to think about their environmental footprint, this study developed a CLSC network model to cope with conflicting environmental issues. Developing a proper network in the planning phase is, in fact, critical for an efficient and effective CLSC. Therefore, the study developed a mathematical model for

https://doi.org/10.1371/journal.pone.0174951.g003

Table 5. List of solution for test problems.

No. of solutions	Test	problem 1	Test p	roblem 2	Test	problem 3	Test p	roblem 4
	Profit	Job creation	Profit	Job creation	Profit	Job Creation	Profit	Job creation
	85279482	527	119112809.3	876	312284744	1502	488440122	2719
2	87641846	387	132730299.3	490	329221184	1192	502803014.7	2037
}	86416070	481	122321036.7	873	329190519	1262	502183780.2	2203
Ļ	86710477	466	120233008.7	874	321393206	1419	491621181.3	2713
5	85923664	494	132300367.9	513	324767450	1417	502382892.8	2074
3	86194762	492	125790850.4	859	318414951	1486	496838447.1	2483
7	87629902	389	131722642.9	618	328847354	1283	500965539.2	2217
3	86465700	470	132086397.1	553	316553242	1488	499377139.1	2345
)	87231219	412	131826653.6	586	328351219	1301	498679375.6	2359
10	85587892	516	124128043	862	319347964	1484	496616605.2	2537
1	86810434	444	126105275.5	847	327244060	1350	496137318.4	2549
2	87466940	400	127887250.5	774	325228509	1395	493770485.5	2626
13	87157776	432	131873379.1	562	320491619	1476	495253079	2555
4	87017215	435	126823467.2	825	326813591	1378	498495433.3	2379
5	87329595	404	132657783.3	498	321375670	1450	494341981.2	2608
16	86757571	454	128724210.5	770	313973499	1498	498403630.3	2404
17	86740537	455	127504709.2	799	315050442	1495	493216915.2	2661
18	85807939	505	130820443.1	676	328137445	1331	497279617.1	2477
9	85905497	503	129982484.1	722	327596204	1347	497776768.7	2422
20	85596977	514	130859080.1	658	326450379	1390	499525503.2	2318
21	87196258	418	126559400.1	838	315854282	1491	492612111.6	2668
22	86910446	443	129739865.9	735	328326154	1325	492393224.3	2704
23	86441122	472	127679852.4	786	320565230	1463	497842581.3	2405
24	87164673	426	127207713	803	321356257	1458	500265614.3	2261
25	87182344	421	129145792.3	764	325094551	1409	491687078.2	2709
26	87178143	423	130079179.2	716	314086770	1496	502495331.5	2057
27	86925249	440	126562256.1	832	326534008	1384	497555601.4	2440
28	86956071	439	130180584.3	707	325061299	1414	494551557	2591
29	86970935	438	131364398.6	636	324868976	1415	495049232.5	2590
30	00070000		130394377	696	326695263	1382	497404183	2460
31			127169137	812	326743040	1381	499967072.1	2308
32			130889517.8	650	314057791	1497	492580799.6	2679
33			128832834.8	768	514057791	1437	496438378.2	2539
34			127740953.4	783			502607943.7	2042
34		1	129436446.4	744			492447927.7	2697
35 36			129436446.4	744			500644547	2097
37		1	130279978	740		1	500644547	2220
37			130279978	690			499636927.1	2238
39			130639880.6	682 749			500118068.5	2274 2642
10				644			493640782	
1			131013434.6				495238143.5	2573
12			127169137	812			493415350.2	2652
13			131156664.6	643			500064442.5	2291
14			129214741.2	757			500632971.2	2233
15			131328701.6	639			497461307.9	2447
16			129262058.2	754			494466168	2601

(Continued)



Table 5. (Continued)

No. of solutions	Test	problem 1	Test pr	roblem 2	Test	problem 3	Test p	roblem 4
	Profit	Job creation	Profit	Job creation	Profit	Job Creation	Profit	Job creation
47							495070854.5	2577
48							493522339	2645
49							500080396.8	2283
50							500394375.9	2236

https://doi.org/10.1371/journal.pone.0174951.t005

end of life products. Moreover, the study considered the social responsibility of the firm in designing the CLSC network. Therefore, by proposing job creation as an objective targeted to reduce the unemployment rate, a multi-tier, multi-objective multi-product mixed integer linear programming system was developed to maximise profit and job creation. The result also shows that, with increase in size of network, job creation will increase. With fuzzy set theory, we defined a best solution from a range of feasible solutions. This paper opens the window for future research in designing CLSC in the perspective of corporate social responsibility.

Acknowledgments

This research was supported by the University Malaya with Grant No. RP018B-13AET. The authors would like to thank the Centre of Manufacturing System Integration (MSI) and Centre for Product Design and Manufacturing (CPDM) of University Malaya for their support. The authors wish to express their gratitude to the University of Malaysia Pahang for funding for the publication (Grant No. RDU140107).

Author Contributions

Conceptualization: AP PP NBY SS. Data curation: AP PP NBY SS. Formal analysis: AP PP NBY SS. Funding acquisition: AP NBY SS. Investigation: AP PP NBY SS. Methodology: AP PP NBY SS. Software: AP PP. Supervision: NBY. Validation: AP PP. Visualization: AP PP. Writing – original draft: AP PP. Writing – review & editing: AP PP NBY SS.

References

1. Taticchi P, Tonelli F, Pasqualino R. Performance measurement of sustainable supply chains: A literature review and a research agenda. International Journal of Productivity and Performance Management. 2013; 62(8):782–804.

- Oh J, Jeong B. Profit Analysis and Supply Chain Planning Model for Closed-Loop Supply Chain in Fashion Industry. Sustainability. 2014; 6(12):9027–56.
- Zarandi MHF, Sisakht AH, Davari S. Design of a closed-loop supply chain (CLSC) model using an interactive fuzzy goal programming. The International Journal of Advanced Manufacturing Technology. 2011; 56(5–8):809–21.
- 4. commission E. Recast of the WEEE Directive. Environment2012.
- Achillas C, Vlachokostas C, Moussiopoulos N, Banias G. Decision support system for the optimal location of electrical and electronic waste treatment plants: a case study in greece. Waste Manag. 2010; 30 (5):870–9. https://doi.org/10.1016/j.wasman.2009.11.029 PMID: 20031385
- Guide VDR, Harrison TP, Van Wassenhove LN. The challenge of closed-loop supply chains. Interfaces. 2003; 33(6):3–6.
- Wells P, Seitz M. Business models and closed-loop supply chains: a typology. Supply Chain Management: An International Journal. 2005; 10(4):249–51.
- 8. Shi Y, Nie J, Qu T, Chu L-K, Sculli D. Choosing reverse channels under collection responsibility sharing in a closed-loop supply chain with re-manufacturing. Journal of Intelligent Manufacturing. 2013.
- 9. Savaskan RC, Bhattacharya S, Van Wassenhove LN. Closed-Loop Supply Chain Models with Product Remanufacturing. Management Science. 2004; 50(2):239–52.
- 10. Savaskan RC, Van Wassenhove LN. Reverse channel design: the case of competing retailers. Management Science. 2006; 52(1):1–14.
- Hong IH, Yeh J-S. Modeling closed-loop supply chains in the electronics industry: A retailer collection application. Transportation Research Part E: Logistics and Transportation Review. 2012; 48(4):817–29.
- 12. Pedram A, Yusoff NB, Udoncy OE, Mahat AB, Pedram P, Babalola A. Integrated forward and reverse supply chain: A tire case study. Waste Management. 2016.
- Devika K, Jafarian A, Nourbakhsh V. Designing a sustainable closed-loop supply chain network based on triple bottom line approach: A comparison of metaheuristics hybridization techniques. European Journal of Operational Research. 2014; 235(3):594–615.
- 14. Boyer O, Sai Hong T, Pedram A, Mohd Yusuff RB, Zulkifli N. A Mathematical Model for the Industrial Hazardous Waste Location-Routing Problem. Journal of Applied Mathematics. 2013; 2013:1–10.
- Pagell M, Wu Z. Building a more complete theory of sustainable supply chain management using case studies of 10 exemplars. Journal of supply chain management. 2009; 45(2):37–56.
- De Giovanni P. Environmental collaboration in a closed-loop supply chain with a reverse revenue sharing contract. Annals of Operations Research. 2011; 220(1):135–57.
- Zhalechian M, Tavakkoli-Moghaddam R, Zahiri B, Mohammadi M. Sustainable design of a closed-loop location-routing-inventory supply chain network under mixed uncertainty. Transportation Research Part E: Logistics and Transportation Review. 2016; 89:182–214.
- Vahdani B, Tavakkoli-Moghaddam R, Jolai F, Baboli A. Reliable design of a closed loop supply chain network under uncertainty: An interval fuzzy possibilistic chance-constrained model. Engineering Optimization. 2013; 45(6):745–65.
- Van SA, Storey D. The link between firm births and job creation: Is there a Upas tree effect? Regional studies. 2004; 38(8):893–909.
- 20. Mota B, Gomes MI, Carvalho A, Barbosa-Povoa AP. Towards supply chain sustainability: economic, environmental and social design and planning. Journal of Cleaner Production. 2014.
- Jindal A, Sangwan KS. Closed loop supply chain network design and optimisation using fuzzy mixed integer linear programming model. International Journal of Production Research. 2013; 52(14):4156– 73.
- Soleimani H, Seyyed-Esfahani M, Shirazi MA. Designing and planning a multi-echelon multi-period multi-product closed-loop supply chain utilizing genetic algorithm. The International Journal of Advanced Manufacturing Technology. 2013; 68(1–4):917–31.
- Amin SH, Zhang G. A proposed mathematical model for closed-loop network configuration based on product life cycle. The International Journal of Advanced Manufacturing Technology. 2011; 58(5– 8):791–801.
- Hasani A, Zegordi SH, Nikbakhsh E. Robust closed-loop supply chain network design for perishable goods in agile manufacturing under uncertainty. International Journal of Production Research. 2012; 50 (16):4649–69.
- Özkır V, Başlıgıl H. Modelling product-recovery processes in closed-loop supply-chain network design. International Journal of Production Research. 2012; 50(8):2218–33.

- Subramanian P, Ramkumar N, Narendran TT, Ganesh K. A technical note on 'Analysis of closed loop supply chain using genetic algorithm and particle swarm optimisation'. International Journal of Production Research. 2012; 50(2):593–602.
- Pishvaee MS, Rabbani M, Torabi SA. A robust optimization approach to closed-loop supply chain network design under uncertainty. Applied Mathematical Modelling. 2011; 35(2):637–49.
- Pishvaee MS, Farahani RZ, Dullaert W. A memetic algorithm for bi-objective integrated forward/reverse logistics network design. Computers & Operations Research. 2010; 37(6):1100–12.
- Demirel N, Özceylan E, Paksoy T, Gökçen H. A genetic algorithm approach for optimising a closed-loop supply chain network with crisp and fuzzy objectives. International Journal of Production Research. 2014:1–28.
- Amin SH, Zhang G. An integrated model for closed-loop supply chain configuration and supplier selection: Multi-objective approach. Expert Systems with Applications. 2012; 39(8):6782–91.
- **31.** Easwaran G, Üster H. A closed-loop supply chain network design problem with integrated forward and reverse channel decisions. IIE Transactions. 2010; 42(11):779–92.
- 32. Kannan G, Sasikumar P, Devika K. A genetic algorithm approach for solving a closed loop supply chain model: A case of battery recycling. Applied Mathematical Modelling. 2010; 34(3):655–70.
- Shi Y, Nie J, Qu T, Chu L-K, Sculli D. Choosing reverse channels under collection responsibility sharing in a closed-loop supply chain with re-manufacturing. Journal of Intelligent Manufacturing. 2013; 26 (2):387–402.
- Sasikumar P, Haq AN. Integration of closed loop distribution supply chain network and 3PRLP selection for the case of battery recycling. International Journal of Production Research. 2011; 49(11):3363–85.
- Sarrafha K, Rahmati SHA, Niaki STA, Zaretalab A. A bi-objective integrated procurement, production, and distribution problem of a multi-echelon supply chain network design: A new tuned MOEA. Computers & Operations Research. 2015; 54:35–51.
- Jolai F, Razmi J, Rostami NKM. A fuzzy goal programming and meta heuristic algorithms for solving integrated production: distribution planning problem. Central European Journal of Operations Research. 2010; 19(4):547–69.
- Bandyopadhyay S, Bhattacharya R. Applying modified NSGA-II for bi-objective supply chain problem. Journal of Intelligent Manufacturing. 2011; 24(4):707–16.
- Talaei M, Farhang Moghaddam B, Pishvaee MS, Bozorgi-Amiri A, Gholamnejad S. A robust fuzzy optimization model for carbon-efficient closed-loop supply chain network design problem: a numerical illustration in electronics industry. Journal of Cleaner Production. 2016; 113:662–73.
- Ma R, Yao L, Jin M, Ren P, Lv Z. Robust environmental closed-loop supply chain design under uncertainty. Chaos, Solitons & Fractals. 2016; 89:195–202.
- Subulan K, Taşan AS, Baykasoğlu A. Designing an environmentally conscious tire closed-loop supply chain network with multiple recovery options using interactive fuzzy goal programming. Applied Mathematical Modelling. 2015; 39(9):2661–702.
- 41. Subulan K, Taşan AS, Baykasoğlu A. A fuzzy goal programming model to strategic planning problem of a lead/acid battery closed-loop supply chain. Journal of Manufacturing Systems. 2015; 37:243–64.
- Mota B, Gomes MI, Carvalho A, Barbosa-Povoa AP. Towards supply chain sustainability: economic, environmental and social design and planning. Journal of Cleaner Production. 2015; 105:14–27.
- 43. Ghayebloo S, Tarokh MJ, Venkatadri U, Diallo C. Developing a bi-objective model of the closed-loop supply chain network with green supplier selection and disassembly of products: The impact of parts reliability and product greenness on the recovery network. Journal of Manufacturing Systems. 2015; 36:76–86.
- Garg K, Kannan D, Diabat A, Jha PC. A multi-criteria optimization approach to manage environmental issues in closed loop supply chain network design. Journal of Cleaner Production. 2015; 100:297–314.
- **45.** Das K, Rao Posinasetti N. Addressing environmental concerns in closed loop supply chain design and planning. International Journal of Production Economics. 2015; 163:34–47.
- Ramezani M, Kimiagari AM, Karimi B, Hejazi TH. Closed-loop supply chain network design under a fuzzy environment. Knowledge-Based Systems. 2014; 59:108–20.
- Dubey R, Gunasekaran A. Sustainable supply chain network design: a case of Indian company. International Journal of Logistics Research and Applications. 2014:1–21.
- **48.** Deb K. Multi-objective optimization using evolutionary algorithms: John Wiley & Sons; 2001.
- 49. Zitzler E, Laumanns M, Thiele L. SPEA2: Improving the strength Pareto evolutionary algorithm. Tikreport; 2001.
- Deb K, Pratap A, Agarwal S, Meyarivan T. A fast and elitist multiobjective genetic algorithm: NSGA-II. IEEE transactions on evolutionary computation. 2002; 6(2):182–97.

- **51.** Fallah-Mehdipour E, Bozorg Haddad O, Rezapour Tabari MM, Mariño MA. Extraction of decision alternatives in construction management projects: Application and adaptation of NSGA-II and MOPSO. Expert Systems with Applications. 2012; 39(3):2794–803.
- **52.** Deb K, Pratap A, Agarwal S, Meyarivan T. A fast and elitist multiobjective genetic algorithm: NSGA-II. Evolutionary Computation, IEEE Transactions on. 2002; 6(2):182–97.
- Bandyopadhyay S, Bhattacharya R. Solving a tri-objective supply chain problem with modified NSGA-II algorithm. Journal of Manufacturing Systems. 2014; 33(1):41–50.
- 54. Shayeghi H, Ghasemi A. A modified artificial bee colony based on chaos theory for solving non-convex emission/economic dispatch. Energy Conversion and Management. 2014; 79:344–54.