

Citation: Xu X, Wang H, Zhang F, Hu Z, Liang S, Liu Z (2015) A Comparative Analysis of the Venom Gland Transcriptomes of the Fishing Spiders *Dolomedes mizhoanus* and *Dolomedes sulfurous*. PLoS ONE 10(10): e0139908. doi:10.1371/journal. pone.0139908

Editor: Israel Silman, Weizmann Institute of Science, ISRAEL

Received: April 1, 2015

Accepted: September 18, 2015

Published: October 7, 2015

Copyright: © 2015 Xu et al. This is an open access article distributed under the terms of the <u>Creative</u> <u>Commons Attribution License</u>, which permits unrestricted use, distribution, and reproduction in any medium, provided the original author and source are credited.

Data Availability Statement: All relevant data are within the paper and its Supporting Information files.

Funding: This work was supported by the National 973 Project of China under contract (2012CB22305); the National Science Foundation Project, grant nos. 31370783 and 31170746; the Science Fund for Distinguished Young Scholars of Hunan Province (No. 14JJ1018); the Cooperative Innovation Center of Engineering and New Products for Developmental Biology of Hunan Province (No. 20134486). The funders had no role in study design, data collection **RESEARCH ARTICLE**

A Comparative Analysis of the Venom Gland Transcriptomes of the Fishing Spiders *Dolomedes mizhoanus* and *Dolomedes sulfurous*

Xunxun Xu, Hengyun Wang, Fang Zhang, Zhaotun Hu, Songping Liang, Zhonghua Liu*

College of Life Sciences, Hunan Normal University, Changsha, 410081, Hunan, China

* liuzh@hunnu.edu.cn

Abstract

Dolomedes sulfurous and Dolomedes mizhoanus are predaceous arthropods catching and feeding on small fish. They live in the same area and have similar habits. Their venoms exhibit some similarities and differences in biochemical and electrophysiological properties. In the present work, we first performed a transcriptomic analysis by constructing the venom gland cDNA library of *D. sulfurous* and 127 novel putative toxin sequences were consequently identified, which were classified into eight families. This venom gland transcriptome was then compared with that of *D. mizhoanus*, which revealed that the putative toxins from both spider venoms might have originated from the same gene ancestors although novel toxins were evolved independently in the two spiders. The putative toxins from both spiders contain 6–12 cysteine residues forming seven cysteine patterns. As revealed by blast search, the two venoms are rich in neurotoxins targeting ion channels with pharmacological and therapeutic significance. This study provides insight into the venoms of two closely related species of spider, which will be of use for future investigations into the structure and function of their toxins.

Introduction

The spiders known to catch and feed on small fish and insects are particularly large, semiaquatic spiders (fishing spiders) [1, 2]. The genus *Dolomedes* are the most dominant group of fishing spiders, which are predators with a leg span of 6–9 cm and a weight of 0.5–2 g [3]. There are more than 90 species in *Dolomedes*. *Dolomedes sulfurous* and *Dolomedes mizhoanus*, mainly distributed in the south of China, live in the same geographical region and have the similar diet habits. The venoms from the two spiders have been investigated in our previous researches [4, 5]. They contain hundreds of peptides with different molecular weight distribution as revealed by off-line RP-HPLC/MALDI-TOF-MS analysis; they potentially inhibit voltage-activated Na⁺, K⁺, and Ca²⁺ channels in rat dorsal root ganglion neurons; and the intrathoracic injection of the two venoms at high concentrations caused severe neurotoxic and analysis, decision to publish, or preparation of the manuscript.

ONE

PLOS |

Competing Interests: The authors have declared that no competing interests exist.

symptom and death of zebrafish, respectively. It was also found that *D. mizhoanus* venom has lower inhibitory potency compared with *D. sulfurous* venom. These data indicate that the peptide toxins from the two venoms have some similarities and differences [4, 5]. A comparative analysis of their peptide toxins should provide insight into the diversity of the toxins from the two closely related species of spider.

Due to the limited crude venoms collected from the two spiders, it is hard to carry on the investigation of individual toxins through venom purification. Alternatively, venom gland transcriptomic analysis may be employed to determine the sequences of cDNA and therefore the encoded sequences of peptide toxins are derived [6]. In light of that, a comparative analysis of the venom gland transcriptomes of the two spiders was conducted in the present study. The transcriptomic information of the venom gland cDNA library of *D. mizhoanus* has been illustrated in our previous study [7]. Therefore, we constructed the venom gland cDNA library of *D. sulfurous* in this study. As a result, 267 high-quality expressed sequence tags (ESTs) were generated and 127 novel putative toxin sequences were identified.

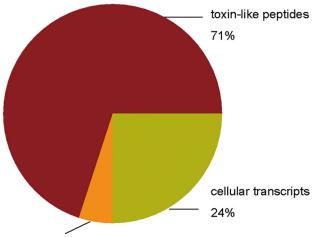
Materials and Methods

cDNA library construction

A directional full-length *D. sulfurous* venom gland cDNA library was constructed by the same method as that to the venom gland cDNA library of *D. mizhoanus* [7]. Four days after being milked via electrical stimulation, venom glands from ten female adult spiders were obtained and homogenized in liquid nitrogen. The spiders were collected by ourselves near the Xiushui River in Guilin in Guangxi province and maintained in our laboratory. The spiders are not endangered species and therefore no permission was required for the areas where the spiders were collected. Total RNA was extracted with RNAiso plus (TaKaRa biotechnology (Dalian) Co. Ltd.). 1.0 µg total RNA was used for library construction. The full-length cDNA library synthesis was completed according to the instructions for the Creator TM SMARTTM cDNA Library Construction Kit (Clontech Laboratories, Inc). The inserted cDNAs in the individual colonies were subjected to electrophoresis on a 1% agarose gel, which determined the size of each product. Selected clones with cDNA length being >400 base pairs were sequenced by using an ABI 3730 automatic DNA sequencer according to the manufacturer's instructions (Shanghai Sangon Biological Engineering Technology and Service Co., Ltd., Shanghai, China).

Expression sequence tags sequencing and bioinformatic analysis

After removing the PolyA tail, short sequences were discarded and high-quality sequences were assembled into clusters using SeqMan Pro module of DNASTAR Lasergene software suite. cDNA sequences (contigs and singletons) were used to search against public databases (nr/NCBI, Swissprot +TREMBL/EMBL) by using the BlastX program with the e-value cutoff set to $<10^{-5}$ to identify similar sequences and putative functions of the new ESTs [8,9]. Signal peptides were predicted with the SignalP 3.0 program [http://www.cbs.dtu.dk/services/SignalP/] [10]. The phylogenetic analysis of putative toxins was conducted by the MEGA 5 software using the neighbor-joining method and bootstrap values estimated from 1000 replicates [11]. Multiple sequence alignment was performed by the ClustalW2 program on the basis of amino acid sequence similarity [12, 13].



no match sequences 5%

Fig 1. Relative proportion of each transcript category from D. sulfurous venom gland cDNA library.

doi:10.1371/journal.pone.0139908.g001

Results

cDNA library and EST analysis

The directional full-length cDNA library was generated from the venom glands of D. sulfurous. The average length of the cDNA in the library was about 500 bp, ranging from 0.3 to 1.0 kb. After removing vector, short and poor-quality sequences, 267 high-quality ESTs were randomly generated from the cDNA library. Of the 267 ESTs, 71% (190 of 267 ESTs) might encode putative toxin precursors, 24% (65 of 267 ESTs) were similar to cellular transcripts, and 5% (12 of 267 ESTs) had no significant similarity to any known sequences (Fig 1). The average readable sequence length was approximately 599 bp. 204 non-redundancy sequences from the total 267 ESTs encoded 127 novel putative toxin precursors (GenBank accession numbers, KP777610-KP77736), 65 cellular body proteins (GenBank accession numbers, KP777737-KP777801) and 12 unknown proteins which had very low sequence similarity with any known proteins, respectively. Of the 127 putative toxin precursors, 90 non-redundant mature peptide sequences were obtained. The 267 ESTs assembling resulted in 83 clusters, including 25 contigs and 58 singletons. The abundance distribution of all ESTs was cataloged as follows (Fig 2): (1) Two clusters contained 20-70 ESTs, respectively, which represented 2.4% of the total clusters (2 of 83 clusters) and 32.6% of the total ESTs (87 of 267 ESTs). All of them were predicted to encode toxins. (2) Four clusters included 10-19 ESTs, respectively, which represented 4.8% of the total clusters (4 of 83 clusters) and 19.8% of the total ESTs (53 of 267 ESTs). They might encode toxins and cellular proteins. (3) 19 clusters included 2-9 ESTs, respectively, represented 22.9% of the total clusters (19 of 83 clusters) and 26% of the total ESTs (69 of 267 ESTs). (4) There were 58 singletons representing 21.6% of ESTs (58 of 267 ESTs) and 69.9% of the total clusters (58 of 83 clusters), which were unique ESTs and the occurrence rate of these clusters was only once in the library.

In our previous study, the venom of *D. sulfurous* was analyzed by RP-HPLC (S1 Fig) and the molecular weights of some peptide toxins were determined by MALDI-TOF MS. On the other hand, the molecular weights of cDNA-deduced peptide toxins could be calculated according to putative mature toxin sequences. By comparing these two kinds of molecular weights, the closest matching would be found and therefore the amino acid sequences corresponding to the determined molecular weights and eluted peaks in RP-HPLC could be

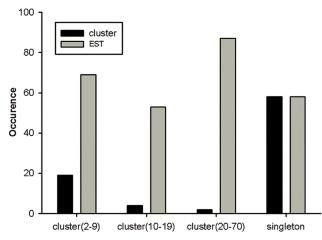
obtained. As shown in <u>S1 Table</u>, six mature peptide sequences are finally determined by closest matching. This also indicated that the real presence of the corresponding transcripts in the venom gland. It should be noted that the number of toxin sequences determined by this strategy was much less than that of putative toxin sequences derived from cDNA sequences. This might be caused by the reasons as follows: (1) some peptide toxins are present in very low amounts, which were not able to be detected by MALDI-TOF MS analysis; (2) some peptide toxins might have some post-translation modification, which causes the real molecular weights different from the calculated ones. In our further study, *de novo* sequencing of HPLC fractions by MS will be used to determine more peptide sequences based on our transcriptomic data.

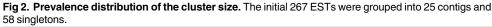
Classification of toxin-like precursors

All the putative toxin precursors from this cDNA library were classified into eight families (A-H) according to phylogenetic analysis and cysteine patterns (Figs $\underline{3}$ and $\underline{4}$).

Family A. The family A was composed of 32 putative toxin precursors (Fig 3), which was the most abundant cluster in this library and showed extremely high identity (85%) with DMTX-60 (GeneBank No., AGR53488) identified from *D. mizhoanus* [7]. It consisted of signal peptide and mature peptide and was absent of propeptide region. Some of the precursors contained a single residue "G" at the C-terminals, indicating C-terminal amidation during post-translational process. The mature sequences of this family were composed of 60–75 amino acid residues, including 10 cysteine residues and the same cysteine pattern ($-Cx_7-Cx_8-CCx_4-Cx_5-CCx_3-Cx_3-Cx_{17}-C-$) with two pairs of CC fragments, which were extremely rare in other spider toxins identified so far. This cysteine pattern was as same as that of U20-lyco-toxin-Ls1d(LSTX-Q4)(UniProtKB/Swiss-Prot No., B6DCY1) from the spider *L. singoriensis* and U7-agatoxin-Ao1a(AgorTX_A5)(UniProtKB/Swiss-Prot No., Q5Y4V) from the spider *A. orientalis* [14, 15]. It was interesting that the 10 cysteine residues were unevenly distributed along the amino acid sequences of this family, of which nine were located in the N-terminal and only one was in the C-terminal, indicating that the C-terminal structure was flexible with less disulfide bond constraints.

Family B. The family B contained two putative toxin precursors which had the same signal peptides and a single site mutation (F/S) in the propeptide region (Fig.3). They differed by only two amino acid residues in the mature peptides, implying that they were natural mutants. The





doi:10.1371/journal.pone.0139908.g002



amilyA	Signal peptide	Mature pept	tide						AA	Identity%
KP777648	MNSKIFGLFLLFAVATCVLSEL-Y	KTRHPTUNLGYKINDCCSQA	AE <mark>ORM</mark> GDV <mark>OC</mark>	VEACGNVCR	RGSDTAQGEKFV			SG <mark>WW</mark> G	- 92	
AGR53488	MNSTLFGLFLLFALATCVLSEI-Y		SDCRV GDVCC	VEACGNVCR	RGSDTPQGEKFV			SGWLGK	- 93	85
KP777620	MNSRIFGLFLLFAVATCVLSEL-YC			VQPCGTACR	RGSDTAGGEKFV			SGWYDIFG	- 95	84
KP777729	MNSRIFGLFLLFAVATCVLSEL-Y	KPRDPNCNLGYKINDCCSQ4			RGSDTAGGEKFV				- 80	87
KP777613		KPRDPNONLGYKINDCCS0/			RGSDTAGGERFV			SGWYDIFG	- 95	85
P777616										
	MNSRIFGLFLLFAVATCVLSEL-YOF	KPRDPNCNLGYKINDCRSQA		VQPCGTACR	RGSDTAGGEKFV				- 95	84
P777621	MNSRIFGLFLLFAVATCVLSEL-Y	KPRDPNCNLGYKINDCCSQA	AEORT GDVOF	VQPCGTACRI	RGSDTAGGEKFV	DGSECQL	GQVWK	SGWYDIFG	- 95	84
P777615	MNSRIFGLFLLFAVATCVLSEL-YOL	KPRDPNONLGYKIND <mark>CC</mark> SQA	AE <mark>C</mark> RT GDVCC	VQP <mark>C</mark> GTACRI	RGSDTAGGEKFV	DGSE <mark>C</mark> QL	GQVWK	SGWYDIFG	- 95	84
P777614	MNSRIFGLFLLFAVATCVLLEL-Y	KPRDPNONLGYKINDCCSQA	AE <mark>C</mark> RT GDVCC	VQPCGTACRI	RGSDTAGGEKFV	DGSECQL	GQVWK	SGWYDIFG	- 95	84
P777618	MNSRFFGLFLLFAVATCVLSEL-Y	KPSDPNCNLGYKINHCCSQ/	AECRT GDVCC	VQPCGTVCR	RGSNTGGGERFV	DGSECOL	GOVWR	SGWSDIFG	- 95	79
P777619	MNSRFFGLFLLFAVATCVLSEL-Y	KPSDPNCNLGYKINHCC5Q4			RGSNTGGGGKFV					80
P777612	MNSRFFGLFLLFAVATCVLSEL-YC	KPSDPNCNLGYKINHCCSQA			RGSNTGGGEKFV					81
P777611	MINISTITUEI ELI RAVATOVESEE TO				RGSNTGGGEKFV					80
P777610	MINSRFFGLFLLFAVAICVLSES-10	KPSDPNONLGYKINHCCSQ.		VQPCGTVCR						
	MNSRFFGLFLLFAVAACVLSEL-Y	KPSDPNCNLGYKINHCCSQ4			RGSNTGGGEKFV				95	80
P777622	MNSRFFGLFLLFAVATCVLSEL-Y			VHPCGTV <mark>C</mark> RI	RGSNTGGGEKFV	DGSECQL	GQV₩K	SGWSDIFG	- 95	80
P777617	MNSRFFGLFLLFAVATCVLSEL-YOF	KPSDPNCNLGYKINHCCSQA	AE <mark>C</mark> RT GDVCC	VQPCGTVFR	RGSSTGGGEKFV	DGSECQL	GQVWK	SGWSDIFG	- 95	80
P777710	MNSRFFGLFLLFAVATCVLSEL-Y	KPSDPNONLGYKINQCCSQA	AECOV GDVCC	VQPCGTVCR	RG-NTGGGEKFV	DGSECQL	GQVWK	SGWYDIFG	- 94	80
P777717	MNSRFFGLFLLFAVATCVLSEL-Y	KPSDPNCNLGYKINQCCSQ4	AECRV GDVCC	VQPCGTVCR	RGSNTGGGEKFV	DGSECOL	GOVWK	SGWYDIFG	95	80
P777713	MNSRFFGLFLLFAVATCVLSEL-Y	KPSDPNONLGYKINOCC50/			RGSNTGGGEKFV				- 95	79
P777712	MNSRFFGLFLLFAVATCVLSEL-Y	KPSDPNCNLGYKITQCCSQ/	AECOV GDVCC	VOPOGTVCR	RGSNTGGGEKFV					79
P777718	MDSRFFGLFLLFAVATCVLSEL-YC	KPSDPNCNLGYKINGCCSQ/		VQFCGTVCR	RGSNTGGGEKFV					79
P777711	MNSRFFGLFLLFAVATCVLSEL-YC	KPSDPNONLGYKINGCCSQ/			RGSNTGGGEKFV			SGWYDIFG	- 95	79
P777719	MNSRFFGLFLLFAVATCVLSEL-YG		AECQV GDVCC AECQV GDVCC						- 95	
P777721					RGSNTGGGEKFV			SGWYDIFG-		79
	MNSRFFGLFLLFAVATCVLSEL-YCF		AECQV GDVCC		RGSNTGGGEKFV				- 95	80
P777720	MNSRFFGLFLLFAVATCVLLEL-YCF	KPSDPNRNLGYKINGCCSQ/			RGSNTGGGEKFV					78
P777707	MNSRFFGLFLLFAMATCVLSEL-YCF	KPSDPNONLGYKINGCCSQ/			RGSSAGGGEKFV					78
P777716	MNSRFFGLFLLFAMATCVLSEL-YC	^P KPSDPN <mark>CNLGYKINQ</mark> SCSQ/			RGSSAGGGEKFV				- 95	76
P777709	MNSRFFGLFLLFAMATCVLLEL-YCF	KPSDPN <mark>CNLGYKINQ</mark> CCSQ/			RGSSAGGGEKFV	DGSECQL	GQVWK	SGWYDIFG	- 95	77
P777708	MNSRFFGLFLLFAVATCVLSEL-YCF	KPSDPNCNLGYKINGCCSQ/	AE <mark>CQV GDV</mark> CC	VQP <mark>o</mark> gtvor	RGSSAGGGEKFV	DGSECQL	GQVWK	SGWYDIFG	- 95	79
P777715		KPSDPNCNLGYKINGCCSQ/		VOPOGTVCR	RGSSAGGGEKFV				- 95	78
P777734		KPSDPNCNLGYKINGCCSQ/			RGSSAGGGEKFV			SGWYDIFG-		78
P777714		KPSDPNCNLGYKINQCCSQ/			RGSSAGGGEKFV					78
P777735		MRYKSNQCCSQ/			QESDIAEGEKFV				- 62	69
6DCY1	MFSTSDQVSKMNSRILSALLILGIATCVIAGG-FC	KSRHPQCNLSYKINDCCAQS			AESDTPLGEKFV			KKWYQFR	- 104	
5Y4V					VKSDTPLGFPAK					
0111	MTQAFFFLLLVSLVASTLSKEFNF	TAIDEVERVERANELSSI	ABUAP GEMOU	SEFUGINUM	VNSDIFLGFFAN	EDSINGAY	1CIVVVA16	VANOVI IVA	7 102	39
amily B	Signal peptide Propept	ide Matu	re peptide		AA lo	dentity%				
KP777722	MKTSILLGFCITAILLLSILDVSNAEEMNFQEA		HOTCRV	NSSRSNIV	_	100				
KP777704	MKTSTELGFCTTATELESTEDVSNAEEMNFGEA		LHCCTGLVCKC	NSSRSNUV		95				
AGR53500			LHCCTGLVCKC THCCSNLVCKC			95 77				
	MKIPILLGLCISGILLLSILHVSNAEEVNSQEV			DSSKSNUV						
P86269		GYCAEKGIRCDDI	IH <mark>CCTGLK</mark> CKC	NASGYNCV		74				
Q5Y4U8	MRTIISLLLLSAMVFAVIEAISLEEG-LQLF	EGERG- VGENQQ ADWAGL	HOOSGYY OT	R-YFPKCI	RKDSGK 73	31				
milu o	Oinnel neutide David									A A Idont
amily C	Signal peptide Prope	ptide	М	ature pep	otide					AA Ident
	Signal peptide Prope		M Thrgqk <mark>g</mark> qsi			TVNN <mark>gFD</mark> I	QKN <mark>U</mark> NGK <mark>P</mark> I			113 72
GR53458	MKTLLVFISVLYLAHSFSLEDEKEALELLEQLS	VRNAEILQAEDAVKEEARG		DCDCCADDWI	DKCNFWGTCVAG	TVNNUFDH TINNUFEH				113 72
GR53458 GR53459	MKTLLVFISVLYLAHSFSLEDEKEALELLEQLS MKTLLVFISVLYLAHSFSLEDEKEALELLEQLS	VRNAEILQAEDAVKEEARG	TH <mark>R</mark> GQK QQSI	DCDCCADDWI HCDCCADDWI	DKONFWGTOVAG DKONIFGTOVAG	T I NNC <mark>FE</mark> I		KK <mark>CTRPGQNR</mark>	RNQG	113 72 113 70
GR53458 GR53459 P777637	MKTLLVFISVLYLAHSFSLEDEKEALELLEQLS MKTLLVFISVLYLAHSFSLEDEKEALELLEQLS MKILLVFISVLYLVHSFSLEAEKEALELLEEIA	VRNAEILQAEDAVKEEARG VRNAEILQAEDAVKEEARG LRDAEPVQAEVAEEVEARA	THR GQK CQSI Thr GQS <mark>C</mark> KSF	DODOCADDWI HODOCADDWI DODOCAGDWI	DKONFWGTUVAG DKONIFGTOVAG DHONFRSTOVQG	TINNOFEH T <mark>ardofd</mark> h	QKI ONGKPI QKN <mark>CAVKP</mark> I	KK <mark>CTRPGQ</mark> NR KK <mark>CT</mark> TSSQNR	RNQG RNQG	113 72 113 70 113 99
GR53458 GR53459 P777637 P777676	MKTLLVFISVLYLAHSFSLEDEKEALELLEQLS MKTLLVFISVLYLAHSFSLEDEKEALELLEQLS MKILLVFISVLYLVHSFSLEAEKEALELLEEIA MKILLVFISVLYLVHSFSLEAEKEALELLEEIA	VRNAEILQAEDAVKEEARG VRNAEILQAEDAVKEEARG LRDAEPVQAEVAEEVEARA LRDAEPVQAEVAEEEEARA	THR GQK GQSI THR GQS CKSH VHR GQS CKSI VHR GQS YKSI	DCDCCADDWI HCDCCADDWI DCDCCAGDWI DCDCCAGDWI	DKONFWGTOVAG DKONIFGTOVAG DHONFRSTOVQG DHONFRSTOVQG	TINN <mark>OFE</mark> H TARDOFDH TARDOFDH	QK I CNGKPI QKNCAVKPI QKNCAVKPI	KKCIRPGQNR KKCITSSQNR KKCITSSQNR	RNQG RNQG RNQG	113 72 113 70 113 99 113 99
GR53458 GR53459 P777637 P777676 P777638	MKTLLVFISVLYLAHSFSLEDEKEALELLEOLS MKTLLVFISVLYLAHSFSLEDEKEALELLEOLS MKTLLVFISVLYLVHSFSLEAEKEALELLEEIA MKTLLVFISVLYLVHSFSLEAEKEALELLEEIA MKTLLVFISVLYLVHSFSLEAEKEALELLEEIA	VRNAE ILQAEDAVKEEARG VRNAE ILQAEDAVKEEARG LRDAEPVQAEVAEEVEARA LRDAEPVQAEVAEBEEARA LRDAEPVQAEVAEBEEARA	THR GQK CQSI THR GQS CKSH VHR GQS CKSI VHR GQS VKSI VHR GQS CKSI	DODOCADDWI HODOCADDWI DODOCAGDWI DODOCAGDWI DODOCAGDWI DODOCAGDWI	DKONFWGTOVAG DKONIFGTOVAG DHONFRSTOVQG DHONFRSTOVQG DHONFRSTOVQG DHONFRSTOVQG	TINNOFEH TARDOFDH TARDOFDH TARDOFDH TARDOFDH	QK I ONGKPI QKNOAVKPI QKNOAVKPI QKNOAVKPI	KKCIRPGQNR KKCITSSQNR KKCITSSQNR KKCITSSQNR	RNQG RNQG RNQG RNQG	113 72 113 70 113 99 113 99 113 91 113 10
GR53458 GR53459 P777637 P777676 P777638 P777624	MITILVFISVLYLAHSESLEDEKRALELLEQLS MITILVFISVLYLAHSESLEDEKRALELLEQLS MITILVFISVLYLAHSESLEDEKRALELLEETA MITILVFISVLYLVHSESLEARKRALELLEETA MITILVFISVLYVHSESLEARKRALELLEETA MITILVFISVLYLVHSESLEARKRALELLEETA	VRNAEILQAEDAVKEEARG VRNAEILQAEDAVKEEARG LRDAEPVQAEVAEEVEARA LRDAEPVQAEVAEEEEARA LRDAEPVQAEVAEEEEARA LRDAEPVQAEVAVEEEARA	THR GQK CQSL THR GQS CKSH VHR GQS CKSL VHR GQS VKSL VHR GQS CKSL VHR GQS CNSL	DCDCCADDWI HCDCCADDWI DCDCCAGDWI DCDCCAGDWI DCDCCAGDWI DCDCCAGDWI	DKONFWGTOVAG DKONIFGTOVAG DHONFRSTOVQG DHONFRSTOVQG DHONFRSTOVQG DHONIWGTOVQG	TINNOFEN TARDOFDN TARDOFDN TARDOFDN TARDOFDN TARDOFDN	QKIONGKPI QKNOAVKPI QKNOAVKPI QKNOAVKPI QKNOAVKPI	KKCIRPGQNR KKCITSSQNR KKCITSSQNR KKCITSSQNR KKCITSSQNR	RNQG RNQG RNQG RNQG RNQG	113 72 113 70 113 99 113 99 113 91 113 92 113 93 113 94
GR53458 GR53459 P777637 P777676 P777638 P777624 P777625	MKTLLVF ISVLYLAHSFSLEDEKEALELLEQLS MKTLLVF ISVLYLAHSFSLEDEKEALELLEQLS MKTLLVF ISVLYLAHSFSLEDEKEALELLEELA MKILLVF ISVLYLVHSFSLEAEKEALELLEELA MKILLVF ISVLYLVHSFSLEAEKEALELLEELA MKILLVF ISVLYLVHSFSLEAEKEALELLEELA MKILLVF ISVLYLVHSFSLEAEKEALELLEELA	VRNAE ILQAEDAVKEEARG VRNAE ILQAEDAVKEEARG LRDAEPVQAEVAEEVEARA LRDAEPVQAEVAEEEEARA LRDAEPVQAEVAEEEEARA LRDAEPVQAEVAVEEEARA LRDAEPVQAEVAVEEEARA	THR GQK QQSI THR GQS GKSI VHR GQS GKSI VHR GQS KKSI VHR GQS GKSI VHR GQS GNSI VHR GQS GNSI	DCDCCADDWI HCDCCADDWI DCDCCAGDWI DCDCCAGDWI DCDCCAGDWI DCDCCAGDWI DCDCCAGDWI DCDCCAGDWI	DKONFWGTOVAG DKONIFGTOVAG DHONFRSTOVQG DHONFRSTOVQG DHONFRSTOVQG DHONIWGTOVQG DHONIWGTOVQG	TINNOFEN TARDOFDN TARDOFDN TARDOFDN TARDOFDN TARDOFDN	QKICNGKPI QKNCAVKPI QKNCAVKPI QKNCAVKPI QKNCAVKPI QKNCAVKPI	KKCITSSONR KKCITSSONR KKCITSSONR KKCITSSONR KKCITSSONR KKCITSSONR	RNQG RNQG RNQG RNQG RNQG RNQG	113 72 113 70 113 99 113 99 113 91 113 94 113 95
GR53458 GR53459 P777637 P777676 P777638 P777624 P777625 P777633	MKTLLVF ISVLYLAHSFSLEDEKEALELLEQLS MKTLLVF ISVLYLAHSFSLEDEKEALELLEQLS MKILLVF ISVLYLAHSFSLEDEKEALELLEELA MKILLVF ISVLYLVHSFSLEAEKEALELLEETA MKILLVF ISVLYLVHSFSLEAEKEALELLEETA MKILLVF ISVLYLVHSFSLEAEKEALELLEETA MKILLVF ISVLYLVHSFSLEAEKEALELLEETA MKILLVF ISVLYLVHSFSLEAEKEALELLEETA	VRNAE I LQAEDAVKEEA IG VINAE I LQAEDAVKEEA IG LRDAEPVQAEVAEEVEA IA LIRDAEPVQAEVAEEEEA IA LIRDAEPVQAEVAEEEEA IA LIRDAEPVQAEVAVEEEA IA LIRDAEPVQAEVAVEEEA IA LIRDAEPVQAEVAVEEEA IA	THR GQK QQSL THR GQS KSH VHR GQS KSL VHR GQS KSL VHR GQS KSL VHR GQS NSL VHR GQS NSL VHR GQS NSL	DEDECADDWI HEDECADDWI DEDECAGDWI DEDECAGDWI DEDECAGDWI DEDECAGDWI DEDECAGDWI DEDECAGDWI DEDECAGDWI	DKUNFWGTUVAG DKONIFGTUVAG DHONFRSTUVQG DHONFRSTUVQG DHONFRSTUVQG DHONIWGTUVQG DHONIWGTUVQG DHONIWGTUVQG DHONIRGTUVQG	TINNOFEH TARDOFDH TARDOFDH TARDOFDH TARDOFDH TARDOFDH TARDOFDH	QKI CNGKPI QKNCAVKPI QKNCAVKPI QKNCAVKPI QKNCAVKPI QKNCAVKPI QKNCAVKPI	KKCIRPGQNR KKCITSSQNR KKCITSSQNR KKCITSSQNR KKCITSSQNR KKCITSSQNR	RNQG RNQG RNQG RNQG RNQG RNQG RNQG	113 72 113 70 113 99 113 99 113 10 113 94 113 95 113 95
GR53458 GR53459 P777637 P777676 P777676 P777638 P777624 P777625 P777623 P777633 P777623	MKTLLVFISVLYLAHSFSLEDEKEALELLEQLS MKTLLVFISVLYLAHSFSLEDEKEALELLEQLS MKTLLVFISVLYLHSFSLEAFKRALELLEEIA MKLLVFISVLYUHSFSLEAFKRALELLEEIA MKLLVFISVLYLVHSFSLEAFKRALELLEEIA MKLIFLVFISVLYLVHSFSLEAFKRALELLEEIA MKTIFLVFISVLYLVHSFSLEAFKRALELLEEIA MKTIFLVFISVLYLVHSFSLEAFKRALELLEEIA MKTIFLVFISVLYLVHSFSLEAFKRALELLEEIA	VRNAEILQAEDAVKEEARG VRNAEILQAEDAVKEEARG LRDAEPVQAEVAEEVAARA LRDAEPVQAEVAEEEARA LRDAEPVQAEVAEEEEARA LRDAEPVQAEVAVEEEARA LRDAEPVQAEVAVEEEARA FRDAEPVQAEVAVEEEARA	THR GQK QQSL THR GQS KSH VHR GQS KSL VHR GQS KSL VHR GQS KSL VHR GQS NSL VHR GQS NSL VHR GQS NSL VHR GQS NSL VHR GQS NSL	DEDCCADDWI HEDCCADDWI DEDCCAGDWI DEDCCAGDWI DEDCCAGDWI DEDCCAGDWI DEDCCAGDWI DEDCCAGDWI DEDCCAGDWI DEDCCAGDWI	DKONFWGTOVAG DKONIFGTOVAG DHONFRSTOVQG DHONFRSTOVQG DHONFRSTOVQG DHONIWGTOVQG DHONIWGTOVQG DHONIRGTOVQG DHONIWGTOVQG	TINNOFEH TARDOFDH TARDOFDH TARDOFDH TARDOFDH TARDOFDH TARDOFDH TARDOFDH	QKI CNGKPI QKNCAVKPI QKNCAVKPI QKNCAVKPI QKNCAVKPI QKNCAVKPI QKNCAVKPI QKNCAVKPI	KKCIRPGONR KKCITSSONR KKCITSSONR KKCITSSONR KKCITSSONR KKCITSSONR KKCITSSONR	RNQG RNQG RNQG RNQG RNQG RNQG RNQG RNQG	113 72 113 70 113 99 113 99 113 10 113 94 113 95 113 95 113 92
GR53458 GR53459 P777637 P777676 P777638 P777624 P777625 P777633 P777633 P777634	MKTLLVF ISVLYLAHSFSLEDEKEALELLEQLS MKTLLVF ISVLYLAHSFSLEDEKEALELLEQLS MKTLLVF ISVLYLAHSFSLEDEKEALELLEETA MKILLVF ISVLYLVHSFSLEAEKEALELLEETA MKILLVF ISVLYLVHSFSLEAEKEALELLEETA MKILLVF ISVLYLVHSFSLEAEKEALELLEETA MKILLVF ISVLYLVHSFSLEAEKEALELLEETA MKILLVF ISVLYLVHSFSLEAEKEALELLEETA MKILLVF ISVLYLVHSFFLEAEKEALELLEETA	VRNAETLQAEDAVKEEARG VRNAETLQAEDAVKEEARG LRDAEPVQAEVAEEVAARA LRDAEPVQAEVAEEEARA LRDAEPVQAEVAEEEARA LRDAEPVQAEVAVEEEARA LRDAEPVQAEVAVEEEARA LRDAEPVQAEVAVEEEARA FRDAEPVQAEVAVEEEARA FRDAEPVQAEVAVEEEARA	THR GQK QQSI THR GQS CKSH VHR GQS CKSI VHR GQS CKSI VHR GQS CKSI VHR GQS CNSI VHR GQS CNSI VHR GQS CNSI VHR GQS CNSI VHR GQS CNSI	DEDUCADOWI HEDUCADOWI DEDUCAGOWI DEDUCAGOWI DEDUCAGOWI DEDUCAGOWI DEDUCAGOWI DEDUCAGOWI DEDUCAGOWI DEDUCAGOWI	DKUNFWGTUVAG DKONIFGTUVAG DHONFRSTUVQG DHONFRSTUVQG DHONFRSTUVQG DHONIWGTUVQG DHONIWGTUVQG DHONIWGTUVQG DHONIWGTUVQG DHONIWGTUVQG	TINNCFEH TARDOFDH TARDOFDH TARDOFDH TARDOFDH TARDOFDH TARDOFDH TARDOFDH TPRDCLDH	QKICNGKPI QKNCAVKPI QKNCAVKPI QKNCAVKPI QKNCAVKPI QKNCAVKPI QKNCAVKPI QKNCAVKPI QKNCAVKPI	KKC TRPGQNK KKC TTSSQNK KKC TTSSQNK KKC TTSSQNK KKC TTSSQNK KKC TTSSQNK KKC TTSSQNK KKC TTSSQNK	RNQG RNQG RNQG RNQG RNQG RNQG RNQG RNQG	113 72 113 70 113 99 113 99 113 90 113 91 113 92 113 95 113 95 113 92 113 85
GR53458 GR53459 2777637 2777676 2777676 2777638 2777624 2777625 2777633 2777623 2777634	MKTLLVFISVLYLAHSFSLEDEKEALELLEQLS MKTLLVFISVLYLAHSFSLEDEKEALELLEQLS MKTLLVFISVLYLHSFSLEAFKRALELLEEIA MKLLVFISVLYUHSFSLEAFKRALELLEEIA MKLLVFISVLYLVHSFSLEAFKRALELLEEIA MKLIFLVFISVLYLVHSFSLEAFKRALELLEEIA MKTIFLVFISVLYLVHSFSLEAFKRALELLEEIA MKTIFLVFISVLYLVHSFSLEAFKRALELLEEIA MKTIFLVFISVLYLVHSFSLEAFKRALELLEEIA	VRNAETLQAEDAVKEEARG VRNAETLQAEDAVKEEARG LRDAEPVQAEVAEEVAARA LRDAEPVQAEVAEEEARA LRDAEPVQAEVAEEEARA LRDAEPVQAEVAVEEEARA LRDAEPVQAEVAVEEEARA LRDAEPVQAEVAVEEEARA FRDAEPVQAEVAVEEEARA FRDAEPVQAEVAVEEEARA	THR GQK QQSL THR GQS KSH VHR GQS KSL VHR GQS KSL VHR GQS KSL VHR GQS NSL VHR GQS NSL VHR GQS NSL VHR GQS NSL VHR GQS NSL	DEDUCADOWI HEDOCADOWI DEDUCAGOWI DEDUCAGOWI DEDUCAGOWI DEDUCAGOWI DEDUCAGOWI DEDUCAGOWI DEDUCAGOWI DEDUCAGOWI DEDUCAGOWI	DKONFWGTUVAG DKONFGTUVAG DHONFRSTUVQG DHONFRSTUVQG DHONFKSTUVQG DHONIWGTUVQG DHONIWGTUVQG DHONIWGTUVQG DHONIWGTUVQG DHONIWGTUVQG	TINNOFE TARDOFD TARDOFD TARDOFD TARDOFD TARDOFD TARDOFD TARDOFD TPRDCLD TARDOFD	QKI CNGKPI QKNCAVKPI QKNCAVKPI QKNCAVKPI QKNCAVKPI QKNCAVKPI QKNCAVKPI QKNCAVKPI	KKC TRPGQNK KKC TTSSQNK KKC TTSSQNK KKC TTSSQNK KKC TTSSQNK KKC TTSSQNK KKC TTSSQNK KKC TTSSQNK	RNQG RNQG RNQG RNQG RNQG RNQG RNQG RNQG	113 72 113 70 113 99 113 99 113 10 113 94 113 95 113 95 113 92
GR53458 GR53459 P777637 P777676 P777676 P777638 P777624 P777625 P777633 P777623 P777634 P777723	MKTLLVF ISVLYLAHSFSLEDEKEALELLEQLS MKTLLVF ISVLYLAHSFSLEDEKEALELLEQLS MKTLLVF ISVLYLAHSFSLEDEKEALELLEETA MKILLVF ISVLYLVHSFSLEAEKEALELLEETA MKILLVF ISVLYLVHSFSLEAEKEALELLEETA MKILLVF ISVLYLVHSFSLEAEKEALELLEETA MKILLVF ISVLYLVHSFSLEAEKEALELLEETA MKILLVF ISVLYLVHSFSLEAEKEALELLEETA MKILLVF ISVLYLVHSFFLEAEKEALELLEETA	VINAEILQAEDAVKEEARG VINAEILQAEDAVKEEARG LIDAEPVQAEVKEEVARA LIDAEPVQAEVAEVEEARA LIDAEPVQAEVAEVEEARA LIDAEPVQAEVAVEEEARA LIDAEPVQAEVAVEEEARA FRDAEPVQAEVAVEEEARA FRDGEPVQAEVAVEEEARA FRDGEPVQAEVAVEEEARA	THR GQK QQSI THR GQS CKSH VHR GQS CKSI VHR GQS CKSI VHR GQS CKSI VHR GQS CNSI VHR GQS CNSI VHR GQS CNSI VHR GQS CNSI VHR GQS CNSI	DEDUCADOWI HEDOCADOWI DEDUCAGOWI DEDUCAGOWI DEDUCAGOWI DEDUCAGOWI DEDUCAGOWI DEDUCAGOWI DEDUCAGOWI DEDUCAGOWI DEDUCAGOWI	DKUNFWGTUVAG DKONIFGTUVAG DHONFRSTUVQG DHONFRSTUVQG DHONFRSTUVQG DHONIWGTUVQG DHONIWGTUVQG DHONIWGTUVQG DHONIWGTUVQG DHONIWGTUVQG	TINNOFE TARDOFD TARDOFD TARDOFD TARDOFD TARDOFD TARDOFD TARDOFD TPRDCLD TARDOFD	QKICNGKPI QKNCAVKPI QKNCAVKPI QKNCAVKPI QKNCAVKPI QKNCAVKPI QKNCAVKPI QKNCAVKPI QKNCAVKPI	KKGTRPGQNR KKGTTSSQNR KKGTTSSQNR KKGTTSSQNR KKGTTSSQNR KKGTTSSQNR KKGTTSSQNR KKGTTSSQNR KKGTTSSQNR KKGTTSSQNR	RNQG RNQG RNQG RNQG RNQG RNQG RNQG RNQG	113 72 113 70 113 99 113 99 113 91 113 94 113 95 113 95 113 95 113 95 113 95 113 95 113 95 113 95 113 95 113 95 113 95 104 89
GR53458 GR53459 P777637 P777676 P777638 P777624 P777625 P777633 P777623 P777634 P777634 P777723 P777728	MITILVFISVLYLAHSFSLEDBERALELLEQL MITILVFISVLYLAHSFSLEDBERALELLEQL MITILVFISVLYLVHSFSLEABERALELLEELA MITILVFISVLYLVHSFSLEABERALELLEELA MITILVFISVLYLVHSFSLEABERALELLEELA MITILVFISVLYLVHSFSLEABERALELLEELA MITILVFISVLYLVHSFSLEABERALELLEELA MITILVFISVLYLVHSFSLEABERALELLEELA MITILVFISVLYLVHSFFLEABERALELLEELA MITILVFISVLYLVHSFFLEABERALELLEELA MITILVFISVLYLVHSFFLEABERALELLEELA MITILVFISVLYLVHSFFLEABERALELLEELA	VENAETLQAEDAVKEEARG VENAETLQAEDAVKEEARG LEDAEPVQAEVAEEVEARA LEDAEPVQAEVAEEVEARA LEDAEPVQAEVAEEEARA LEDAEPVQAEVAVEEEARA LEDAEPVQAEVAVEEEARA FFDDEPVQAEVAVEEEARA FFDDEPVQAEVAVEEEARA FFDDEPVQAEVAVEEEARA LEDAEPVQAEVAVEEEARA LEDAEPVQAEVAVEEEARA	THR GOK COSI THR GQS CKSE VHR GQS CKSE VHR GQS CKSE VHR GQS CKSE VHR GQS CNSE VHR GQS CNSE VHR GQS CNSE VHR GQS CNSE VHR GQS CNSE VHR GQS CNSE	DEDUCADOWI HEDCCADOWI DEDUCAGOWI DEDUCAGOWI DEDUCAGOWI DEDUCAGOWI DEDUCAGOWI DEDUCAGOWI DEDUCAGOWI DEDUCAGOWI DEDUCAGOWI	DKONFWGTUVAG DKONFGTUVAG DHONFRSTUVQG DHONFRSTUVQG DHONFKSTUVQG DHONIWGTUVQG DHONIWGTUVQG DHONIWGTUVQG DHONIWGTUVQG DHONIWGTUVQG	TINNOFE TARDOFD TARDOFD TARDOFD TARDOFD TARDOFD TARDOFD TARDOFD TARDOFD TARDOFD TARDOFD TARDOFD	QKI NGKPI QKN AVKPI QKN AVKPI QKN AVKPI QKN AVKPI QKN AVKPI QKN AVKPI QKN AVKPI QKN AVKPI QKN KVKPI	KKCIRPGQNR KKCITSSQNR KKCITSSQNR KKCITSSQNR KKCITSSQNR KKCITSSQNR KKCITSSQNR KKCITSSQNR KKCITSSQNR KKCITSSQNR KKCITSSQNR	RNQG RNQG RNQG RNQG RNQG RNQG RNQG RNQG	113 72 113 70 113 99 113 99 113 91 113 94 113 95 113 95 113 95 113 95 113 95 113 95 113 95 113 95 113 95 113 95 113 95 113 85 104 89 113 85
GR53458 GR53459 P777637 P777676 P777638 P777624 P777625 P777623 P777633 P777634 P7777634 P777723 P7777632 P7777632	MKTLLVF ISVLYLAHSFSLEDEKEALELLEQLS MKTLLVF ISVLYLAHSFSLEDEKEALELLEQLS MKTLLVF ISVLYLAHSFSLEDEKEALELLEETA MKILLVF ISVLYLVHSFSLEAEKEALELLEETA MKILLVF ISVLYLVHSFSLEAEKEALELLEETA MKILLVF ISVLYLVHSFSLEAEKEALELLEETA MKILLVF ISVLYLVHSFSLEAEKEALELLEETA MKILLVF ISVLYLVHSFSLEAEKEALELLEETA MKILLVF ISVLYLVHSFFLEAEKEALELLEETA MKILLVF ISVLYLVHSFFLEAEKEALELLEETA MKILLVF ISVLYLVHSFFLEAEKEALELLEETA MKILLVF ISVLYLVHSFFLEAEKEALELLEETA	VRNAETLQAEDAVKEEARG VRNAETLQAEDAVKEEARG LRDAEPVQAEVAEEVAARA LRDAEPVQAEVAEEEARA LRDAEPVQAEVAEEEARA LRDAEPVQAEVAEEEARA LRDAEPVQAEVAVEEEARA FRDAEPVQAEVAVEEEARA FRDAEPVQAEVAVEEEARA FRDAEPVQAEVAVEEEARA LRDAEPVQAEVAVEEEARA LRDAEPVQAEVAVEEEARA LRDAEPVQAEVAVEEEARA LRDAEPVQAEVAVEEEARA	THR GOK SQSI THR GQS (KSF VHR GQS (KSI VHR GQS (KSI VHR GQS (NSI VHR GQS (NSI	DEDUCADOWI 4 DOCADOWI 5 DOCAGOWI 5 DOCAGOWI	DRINFWGTI VAG DRINFRGTI VAG DHANFRGTI VAG DHANFRGTI VAG DHANFRGTI VAG DHANFRGTI VAG DHANFRGTI VAG DHANTRGTI VAG DHANTWGTI VAG DHANTWGTI VAG DHANTWGTI VAG DHANTWGTI VAG DHANTWGTI VAG	TINNOFEH TARDOFDH TARDOFDH TARDOFDH TARDOFDH TARDOFDH TARDOFDH TARDOFDH TARDOFDH TARDOFDH TARDOFDH TARNOFDH	QKI OGKPI QKN AVKPI QKN AVKPI QKN AVKPI QKN AVKPI QKN AVKPI QKN AVKPI QKN AVKPI QKN AVKPI QKN AVKPI QKN KVKPI	KKCIRPGQNR KKCITSSQNR KKCITSSQNR KKCITSSQNR KKCITSSQNR KKCITSSQNR KKCITSSQNR KKCITSSQNR KKCITSSQNR KKCITSSQNR KKCITHSQNR KKCITHSQNR	RNQG RNQG RNQG RNQG RNQG RNQG RNQG RNQG	113 72 113 70 113 99 113 99 113 91 113 94 113 95 113 95 113 95 113 95 113 95 113 95 113 95 113 95 113 95 113 85 104 89 113 88 113 85 104 89 113 88
GR53458 GR53459 P777637 P777676 P777638 P777624 P777623 P777623 P777634 P777634 P7777634 P777723 P777634 P7777634 P7777634 P7777632 P777632	MITILVFISVLYLAHSESLEDEKEALELLEQLS MITILVFISVLYLAHSESLEDEKEALELLEQLS MITILVFISVLYLVHSSELEARKEALELLEEIA MITILVFISVLYLVHSSELEARKEALELLEEIA MITILVFISVLYLVHSSELEARKEALELLEEIA MITILVFISVLYLVHSSELEARKEALELLEEIA MITILVFISVLYLVHSSELEARKEALELLEEIA MITILVFISVLYLVHSSELEARKEALELLEEIA MITILVFISVLYLVHSSELEARKEALELLEEIA MITILVFISVLYLVHSSELEARKEALELLEEIA MITILVFISVLYLVHSSELEARKEALELLEEIA MITILVFISVLYLVHSSELEARKEALELLEEIA MITILVFISVLYLVHSSELEARKEALELLEEIA MITILVFISVLYLVHSSELEARKEALELLEEIA MITILVFISVLYLVHSSELEARKEALELLEEIA MITILVFISVLYLVHSSELEARKEALELLEEIA MITILVFISVLYLVHSSELEARKEALELLEEIA MITILVFISVLYLVHSSELEARKEALELLEEIA MITILVFISVLYLVHSSELEEKEALELLEEIA MITILVFISVLYLVHSSELEEKEALELLEEIA	VENAEILQAEDAVKEEARG VENAEILQAEDAVKEEARG LEDAEPVQAEVAEEVEARA LEDAEPVQAEVAEEVEARA LEDAEPVQAEVAEEVEARA LEDAEPVQAEVAVEEEARA LEDAEPVQAEVAVEEEARA FRDAEPVQAEVAVEEEARA FRDAEPVQAEVAVEEEARA LEDAEPVQAEVAVEEEARA LEDAEPVQAEVAVEEEARA LEDAEPVQAEVAVEEEARA LEDAEPVQAEVAVEEEARA LEDAEPVQAEVAVEEEARA	THR GQK QQSI THR GQS CKSI VHR GQS CKSI VHR GQS CKSI VHR GQS CNSI VHR GQS CNSI VHR GQS CNSI VHR GQS CNSI VHR GQS CNSI VHR GQS CNSI VHR GQS CSI VHR GQS CSI VHR GQS CSI	DEDUCADOWI ADDCCADDWI DEDUCAGDWI DEDUCAGDWI DEDUCAGDWI DEDUCAGDWI DEDUCAGDWI DEDUCAGDWI DEDUCAGDWI DEDUCAGDWI DEDUCAGDWI DEDUCAGDWI DEDUCAGDWI DEDUCAGDWI DEDUCAGDWI DEDUCAGDWI	DRINFWGTUVAG DRINFWGTUVAG DHONFRSTUVQG DHONFRSTUVQG DHONFRSTUVQG DHONFRSTUVQG DHONFWGTUVQG DHONFWGTUVQG DHONFWGTUVQG DHONFWGTUVQG DHONFWGTUVQG DHONFWGTUVQG DHONFWGTUVQG DHONFYTUVQG	TINNEFEI TARDEFDI TARDEFDI TARDEFDI TARDEFDI TARDEFDI TARDEFDI TARDEFDI TARDEFDI TARDEFDI TARNEFDI TARNEFDI	QKI OGKPI QKN AVKPI QKN AVKPI QKN AVKPI QKN AVKPI QKN AVKPI QKN AVKPI QKN AVKPI QKN AVKPI QKN KVKPI QKN KVKPI	KKCI RPGQNR KKCI TSSQNR KKCI TSSQNR KKCI TSSQNR KKCI TSSQNR KKCI TSSQNR KKCI TSSQNR KKCI TSSQNR KKCI TSSQNR KKCI THSQNR KKCI THSQNR	RNQG RNQG RNQG RNQG RNQG RNQG RNQG RNQG	113 72 113 70 113 99 113 91 113 94 113 94 113 95 113 95 113 92 113 92 113 92 113 92 113 92 113 92 113 85 104 89 113 88 113 88 113 88 113 88
GR53458 GR53459 P777637 P777676 P777676 P777624 P777625 P777633 P777623 P777623 P777623 P777628 P777632 P777632 P777632 P777631 P777626	MKTLLVFISVLYLAHSFSLEDEKEALELLEQLS MKTLLVFISVLYLAHSFSLEDEKEALELLEQLS MKTLLVFISVLYLYHSFSLEAEKEALELLEETA MKILLVFISVLYLYHSFSLEAEKEALELLEETA MKILLVFISVLYLYHSFSLEAEKEALELLEETA MKILLVFISVLYLYHSFSLEAEKEALELLEETA MKIFLVFISVLYLYHSFSLEAEKEALELLEETA MKIFLVFISVLYLYHSFSLEAEKEALELLEETA MKIFLVFISVLYLYHSFSLEAEKEALELLEETA MKIFLVFISVLYLYHSFSLEAEKEALELLEETA MKIFLVFISVLYLYHSFSLEAEKEALELLEETA MKIFLVFISVLYLYHSFSLEAEKEALELLEETA MKIFLVFISVLYLYHSFTLEEEKEALELLEETA MKIFLVFISVLYLYHSFTLEEEKEALELLEETA MKIFLVFISVLYLYHSFTLEEEKEALELLEETA	VENAETLQAEDAVKEEARG VENAETLQAEDAVKEEARG LEDAEPVQAEVAEUEARG LEDAEPVQAEVAEUEARA LEDAEPVQAEVAEUEARA LEDAEPVQAEVAEUEARA LEDAEPVQAEVAVEEEARA LEDAEPVQAEVAVEEEARA FFDAEPVQAEVAVEEEARA LEDAEPVQAEVAVEEEARA LEDAEPVQAEVAVEEEARA LEDAEPVQAEVAVEEEARA LEDAEPVQAEVAVEEEARA LEDAEPVQAEVAVEEEARA	THR GQK QSI THR GQS (SSI VHR GQS (SSI	DEDECADDWI HEDECADDWI DEDECAGDWI DEDECAGDWI DEDECAGDWI DEDECAGDWI DEDECAGDWI DEDECAGDWI DEDECAGDWI DEDECAGDWI DEDECAGDWI DEDECAGDWI DEDECAGDWI DEDECAGDWI	DRINFWGT VAG' DRINFWGT VAG' DRINFRST VAG' DHONFRST VAG' DHONFRST VAG' DHONFWGT VAG'	TINNEE TARDEFDI TARDEFDI TARDEFDI TARDEFDI TARDEFDI TARDEFDI TARDEFDI TARDEFDI TARNEFDI TARNEFDI TARNEFDI TARNEFDI TARNEFDI TARNEFDI	QKI NGKPI QKN AVKPI QKN AVKPI QKN AVKPI QKN AVKPI QKN AVKPI QKN AVKPI QKN AVKPI QKN AVKPI QKN KVKPI QKN KVKPI QKN KVKPI	KKGIRPGQNR KKGITSSQNR KKGITSSQNR KKGITSSQNR KKGITSSQNR KKGITSSQNR KKGITSSQNR KKGITSSQNR KKGITSSQNR KKGITHSQNR KKGITHSQNR KKGITHSQNR	RNQG RNQG RNQG RNQG RNQG RNQG RNQG RNQG	113 72 113 70 113 99 113 91 113 91 113 94 113 95 113 95 113 95 113 95 113 95 113 95 113 85 104 89 113 88
5853458 5853459 7777637 7777637 7777638 7777624 7777623 7777623 7777623 7777623 7777623 7777628 7777628 7777628 7777629	MITILVFISVLYLASSSLEDEKALELLEGI. MITILVFISVLYLASSSLEDEKALELLEGI. MITLLVFISVLYLASSSLEDEKALELLEGI. MITLLVFISVLYLVSSSLEDEKALELLEELA MITLLVFISVLYLVSSSLEDEKALELLEELA MITLLVFISVLYLVSSSLEDEKALELLEELA MITLLVFISVLYLVSSSLEDEKALELLEELA MITLLVFISVLYLVSSSLEDEKKALELLEELA MITLLVFISVLYLVSSSLEDEKKALELLEELA MITLLVFISVLYLVSSSLEDEKKALELLEELA MITLLVFISVLYLVSSSLEDEKKALELLEELA MITLLVFISVLYLVSSSLEDEKKALELLEELA MITLLVFISVLYLVSSSLEDEKKALELLEELA MITLLVFISVLYLVSSSLEDEKKALELLEELA MITLLVFISVLYLVSSSLEDEKKALELLEELA MITLLVFISVLYLVSSSLEDEKKALELLEELA MITLLVFISVLYLVSSSLEDEKKALELLEELA MITLLVFISVLYLVSSTLEEKKALELLEELA MITLLVFISVLYLVSSTLEEKKALELLEELA MITLLVFISVLYLVSSTLEEKKALELLEELA	VINAEILQAEDAVKEEARG VINAEILQAEDAVKEEARG LIDAEPVQAEVKEEVARA LIDAEPVQAEVAEVEARG LIDAEPVQAEVAEVEEARA LIDAEPVQAEVAVEEEARA LIDAEPVQAEVAVEEEARA FRDAEPVQAEVAVEEEARA LIDAEPVQAEVAVEEEARA LIDAEPVQAEVAVEEEARA LIDAEPVQAEVAVEEEARA LIDAEPVQAEVAVEEEARA LIDAEPVQAEVAVEEEARA LIDAEPVQAEVAVEEEARA LIDAEPVQAEVAVEEEARA	THR GQK QSI THR GQS (SSI VHR GQS (SSI	DEDUCADDWT HEDCCADDWT DEDCCAGDWT DEDCCAGDWT DEDCCAGDWT DEDCCAGDWT DEDCCAGDWT DEDCCAGDWT DEDCCAGDWT DEDCCAGDWT DEDCCAGDWT DEDCCAGDWT DEDCCAGDWT DEDCCAGDWT DEDCCAGDWT DEDCCAGDWT DEDCCAGDWT DEDCCAGDWT	DRINFWGTIVAG DRINFRGTIVAG HANFRSTIVQG DHANFRSTIVQG HANFRSTIVQG HANFRGTIVQG HANTWGTIVQG DHANTWGTIVQG DHANTWGTIVQG DHANTWGTIVQG DHANTWGTIVQG DHANTWGTIVQG HANTWGTIVQG HANTWGTIVQG HANTWGTIVQG	TINNEE TARDED TARDED TARDED TARDED TARDED TARDED TARDED TARDED TARDED TARDED TARNED TARNED TARNED TARNED	QKI NGKPI QKN AVKPI QKN AVKPI QKN AVKPI QKN AVKPI QKN AVKPI QKN AVKPI QKN AVKPI QKN KVKPI QKN KVKPI QKN KVKPI QKN KVKPI	KKOTRPGQNF KKOTSSQNF KKOTSSQNF KKOTSSQNF KKOTSSQNF KKOTSSQNF KKOTSSQNF KKOTSSQNF KKOTSSQNF KKOTSSQNF KKOTHSQNF KKOTHSQNF KKOTHSQNF	RNQG RNQG RNQG RNQG RNQG RNQG RNQG RNQG	113 72 113 70 113 99 113 91 113 94 113 94 113 95 113 92 113 95 113 95 113 95 113 85 104 89 113 88 113 88 113 88 113 88 113 89
SR53458 SR53459 777637 7777676 7777676 7777676 7777624 7777623 7777623 7777633 7777634 7777634 7777634 7777632 7777632 7777631 7777629 7777629	MKTLLVFISVLYLAHSFSLEDEKEALELLEQLS MKTLLVFISVLYLAHSFSLEDEKEALELLEQLS MKTLLVFISVLYLHSFSLEAEKKALELLEELA MKILLVFISVLYLYHSFSLEAEKKALELLEETA MKILLVFISVLYLYHSFSLEAEKKALELLEETA MKILLVFISVLYLYHSFSLEAEKKALELLEETA MKIFLVFISVLYLYHSFSLEAEKKALELLEETA MKIFLVFISVLYLYHSFFLEAEKKPLELLEETA MKIFLVFISVLYLYHSFFLEAEKKPLELLEETA MKIFLVFISVLYLYHSFTLEEEKKALELLEETA MKIFLVFISVLYLYHSFTLEEEKKALELLEETA MKIFLVFISVLYLYHSFTLEEEKKALELLEETA MKIFLVFISVLYLYHSFTLEEEKKALELLEETA MKIFLVFISVLYLYHSFTLEEEKKALELLEETA	VENAETLQAEDAVKEEARG VENAETLQAEDAVKEEARG LEDAEPVQAEVAEEVEARA LEDAEPVQAEVAEEVEARA LEDAEPVQAEVAEEVEARA LEDAEPVQAEVAVEEEARA LEDAEPVQAEVAVEEEARA FRDAEPVQAEVAVEEEARA LEDAEPVQAEVAVEEEARA LEDAEPVQAEVAVEEEARA LEDAEPVQAEVAVEEEARA LEDAEPVQAEVAVEEEARA LEDAEPVQAEVAVEEEARA LEDAEPVQAEVAVEEEARA HEDAEPVQAEVAVEEEARA HEDAEPVQAEVAVEEEARA LEDAEPVQAEVAVEEEARA LEDAEPVQAEVAVEEEARA	THR GQK QSI THR GQS KSI VHR GQS SSI VHR GQS STI	DEDECADDWT DEDECADDWT DEDECADDWT DEDECAGDWT DEDECA	DRINEWGTING RENTEGTING DENTEGTING	TINNEE TARDED TARDED TARDED TARDED TARDED TARDED TARDED TARDED TARDED TARNED TARNED TARNED TARNED TARNED TARNED	QKI NGKPI QKN AVKPI QKN AVKPI QKN AVKPI QKN AVKPI QKN AVKPI QKN AVKPI QKN AVKPI QKN KVKPI QKN KVKPI QKN KVKPI QKN KVKPI QKN KVKPI QKN KVKPI QKN KVKPI	KKCITROON KKCITSSON KKCITSSON KKCITSSON KKCITSSON KKCITSSON KKCITSSON KKCITSSON KKCITSSON KKCITHSON KKCITHSON KKCITHSON KKCITHSON KKCITHSON	RNQG RNQG RNQG RNQG RNQG RNQG RNQG RNQG	113 72 113 70 113 99 113 90 113 91 113 94 113 95 113 92 113 92 113 92 113 85 104 89 113 88 113 88 113 88 113 88 113 88 113 88 113 88 113 88 113 88 113 88 113 88 113 88 113 88 113 88 113 88
SR53458 SR53459 777637 7777676 7777676 7777676 7777624 7777623 7777623 7777633 7777634 7777634 7777634 7777632 7777632 7777631 7777629 7777629	MKTLLVFISVLYLAHSFSLEDEKEALELLEQLS MKTLLVFISVLYLAHSFSLEDEKEALELLEQLS MKTLLVFISVLYLHSFSLEAEKKALELLEELA MKILLVFISVLYLYHSFSLEAEKKALELLEETA MKILLVFISVLYLYHSFSLEAEKKALELLEETA MKILLVFISVLYLYHSFSLEAEKKALELLEETA MKIFLVFISVLYLYHSFSLEAEKKALELLEETA MKIFLVFISVLYLYHSFFLEAEKKPLELLEETA MKIFLVFISVLYLYHSFFLEAEKKPLELLEETA MKIFLVFISVLYLYHSFTLEEEKKALELLEETA MKIFLVFISVLYLYHSFTLEEEKKALELLEETA MKIFLVFISVLYLYHSFTLEEEKKALELLEETA MKIFLVFISVLYLYHSFTLEEEKKALELLEETA MKIFLVFISVLYLYHSFTLEEEKKALELLEETA	VENAETLQAEDAVKEEARG VENAETLQAEDAVKEEARG LEDAEPVQAEVAEEVEARA LEDAEPVQAEVAEEVEARA LEDAEPVQAEVAEEVEARA LEDAEPVQAEVAVEEEARA LEDAEPVQAEVAVEEEARA FRDAEPVQAEVAVEEEARA LEDAEPVQAEVAVEEEARA LEDAEPVQAEVAVEEEARA LEDAEPVQAEVAVEEEARA LEDAEPVQAEVAVEEEARA LEDAEPVQAEVAVEEEARA LEDAEPVQAEVAVEEEARA HEDAEPVQAEVAVEEEARA HEDAEPVQAEVAVEEEARA LEDAEPVQAEVAVEEEARA LEDAEPVQAEVAVEEEARA	THR GQK QSI THR GQS (SSI VHR GQS (SSI	DEDECADDWT DEDECADDWT DEDECADDWT DEDECAGDWT DEDECA	DRINFWGTIVAG DRINFRGTIVAG HANFRSTIVQG DHANFRSTIVQG HANFRSTIVQG HANFRGTIVQG HANTWGTIVQG DHANTWGTIVQG DHANTWGTIVQG DHANTWGTIVQG DHANTWGTIVQG DHANTWGTIVQG HANTWGTIVQG HANTWGTIVQG HANTWGTIVQG	TINNEE TARDED TARDED TARDED TARDED TARDED TARDED TARDED TARDED TARDED TARNED TARNED TARNED TARNED TARNED TARNED	QKI NGKPI QKN AVKPI QKN AVKPI QKN AVKPI QKN AVKPI QKN AVKPI QKN AVKPI QKN AVKPI QKN KVKPI QKN KVKPI QKN KVKPI QKN KVKPI	KKCITROON KKCITSSON KKCITSSON KKCITSSON KKCITSSON KKCITSSON KKCITSSON KKCITSSON KKCITSSON KKCITHSON KKCITHSON KKCITHSON KKCITHSON KKCITHSON	RNQG RNQG RNQG RNQG RNQG RNQG RNQG RNQG	113 72 113 70 113 99 113 90 113 91 113 94 113 95 113 92 113 92 113 92 113 85 104 89 113 88 113 88 113 88 113 88 113 88 113 88 113 88 113 88 113 88 113 88 113 88 113 88 113 88 113 88 113 88
SR53458 SR53459 777637 7777676 7777676 7777676 7777624 7777623 7777623 7777633 7777634 7777634 7777634 7777632 7777632 7777631 7777629 7777629	MKTLLVFISVLYLAHSFSLEDEKEALELLEQLS MKTLLVFISVLYLAHSFSLEDEKEALELLEQLS MKTLLVFISVLYLHSFSLEAEKKALELLEELA MKILLVFISVLYLYHSFSLEAEKKALELLEETA MKILLVFISVLYLYHSFSLEAEKKALELLEETA MKILLVFISVLYLYHSFSLEAEKKALELLEETA MKIFLVFISVLYLYHSFSLEAEKKALELLEETA MKIFLVFISVLYLYHSFFLEAEKKPLELLEETA MKIFLVFISVLYLYHSFFLEAEKKPLELLEETA MKIFLVFISVLYLYHSFTLEEEKKALELLEETA MKIFLVFISVLYLYHSFTLEEEKKALELLEETA MKIFLVFISVLYLYHSFTLEEEKKALELLEETA MKIFLVFISVLYLYHSFTLEEEKKALELLEETA MKIFLVFISVLYLYHSFTLEEEKKALELLEETA	VENAETLQAEDAVKEEARG VENAETLQAEDAVKEEARG LEDAEPVQAEVAEEVEARA LEDAEPVQAEVAEEVEARA LEDAEPVQAEVAEEVEARA LEDAEPVQAEVAVEEEARA LEDAEPVQAEVAVEEEARA FRDAEPVQAEVAVEEEARA LEDAEPVQAEVAVEEEARA LEDAEPVQAEVAVEEEARA LEDAEPVQAEVAVEEEARA LEDAEPVQAEVAVEEEARA LEDAEPVQAEVAVEEEARA LEDAEPVQAEVAVEEEARA HEDAEPVQAEVAVEEEARA HEDAEPVQAEVAVEEEARA LEDAEPVQAEVAVEEEARA LEDAEPVQAEVAVEEEARA	THR GQK QSI THR GQS KSI VHR GQS SSI VHR GQS STI	DEDECADDWT DEDECADDWT DEDECADDWT DEDECAGDWT DEDECA	DRINEWGTING RENTEGTING DENTEGTING	TINNEE TARDED TARDED TARDED TARDED TARDED TARDED TARDED TARDED TARDED TARNED TARNED TARNED TARNED TARNED TARNED	QKI NGKPI QKN AVKPI QKN AVKPI QKN AVKPI QKN AVKPI QKN AVKPI QKN AVKPI QKN AVKPI QKN KVKPI QKN KVKPI QKN KVKPI QKN KVKPI QKN KVKPI QKN KVKPI QKN KVKPI	KKCITROON KKCITSSON KKCITSSON KKCITSSON KKCITSSON KKCITSSON KKCITSSON KKCITSSON KKCITSSON KKCITHSON KKCITHSON KKCITHSON KKCITHSON KKCITHSON	RNQG RNQG RNQG RNQG RNQG RNQG RNQG RNQG	113 72 113 70 113 99 113 90 113 91 113 94 113 95 113 92 113 92 113 92 113 85 104 89 113 88 113 88 113 88 113 88 113 88 113 88 113 88 113 88 113 88 113 88 113 88 113 88 113 88 113 88 113 88
SR53458 SR53459 P777637 P777636 P777638 P777624 P777623 P777633 P777633 P777634 P7777634 P777634 P777631 P777631 P777626 P777631 P777626 P777627 P777630	MKTLLVF ISVLYLAHSFSLEDEKEALELLEQLS MKTLLVF ISVLYLAHSFSLEDEKEALELLEQLS MKTLLVF ISVLYLVHSSSLEDEKEALELLEETA MKTLLVF ISVLYLVHSSSLEARKKALELLEETA MKTLLVF ISVLYLVHSSSLEARKKALELLEETA MKTLLVF ISVLYLVHSSSLEARKKALELLEETA MKTLLVF ISVLYLVHSSSLEARKKALELLEETA MKTFLVF ISVLYLVHSSFLEARKKALELLEETA MKTFLVF ISVLYLVHSSFLEARKKALELLEETA MKTFLVF ISVLYLVHSSFLEARKKALELLEETA MKTFLVF ISVLYLVHSSFLEARKKALELLEETA MKTFLVF ISVLYLVHSSFLEARKKALELLEETA MKTFLVF ISVLYLVHSSFLEARKKALELLEETA MKTFLVF ISVLYLVHSSFLEARKKALELLEETA MKTFLVF ISVLYLVHSSFLEARKKALELLEETA MKTFLVF ISVLYLVHSSFLEREKKALELLEETA MKTFLVF ISVLYLVHSSFLEREKKALELLEETA MKTFLVF ISVLYLVHSSFLEREKKALELLEETA MKTFLVF ISVLYLVHSSFLEREKKALELLEETA	VENAETLQAEDAVKEEARG VENAETLQAEDAVKEEARG LDAEPVQAEVAEEVEARA LEDAEPVQAEVAEEVEARA LEDAEPVQAEVAEEVEARA LEDAEPVQAEVAVEEEARA LEDAEPVQAEVAVEEEARA FFDDEEPVQAEVAVEEEARA FFDDEEPVQAEVAVEEEARA LEDAEPVQAEVAVEEEARA LEDAEPVQAEVAVEEEARA LEDAEPVQAEVAVEEEARA FFDAEPVQAEVAVEEEARA LEDAEPVQAEVAVEEEARA LEDAEPVQAEVAVEEEARA LEDAEPVQAEVAVEEEARA LEDAEPVQAEVAVEEEARA LEDADPVQAEVAVEEEARA LEDADPVQAEVAVEEEARA	THE GAN GOST THE GOS ASS WHE GOS ASS WHE GOS ASS WHE GOS ASS WHE GOS NET WHE GOS NET WHE GOS NET WHE GOS ST WHE GOS ST	DEDECADDWT DEDECADDWT DEDECADDWT DEDECAGDWT DEDECA	DRINEWGTING RENTEGTING DENTEGTING	TINN FEI TARDOFDI TARDOFDI TARDOFDI TARDOFDI TARDOFDI TARDOFDI TARDOFDI TARDOFDI TARDOFDI TARNOFDI TARNOFDI TARNOFDI TARNOFDI TARNOFDI TARNOFDI TARNOFDI TARNOFDI TARNOFDI	QKT NGKPJ QKN AVKPJ QKN AVKPJ QKN AVKPJ QKN AVKPJ QKN AVKPJ QKN AVKPJ QKN AVKPJ QKN AVKPJ QKN KVKPJ QKN KVKPJ QKN KVKPJ QKN KVKPJ QKN KVKPJ	KKCTRPOON KKCTSSON KKCTSSON KKCTSSON KKCTSSON KKCTSSON KKCTSSON KKCTSSON KKCTSSON KKCTSSON KKCTSSON KKCTHSON KKCTHSON KKCTHSON KKCTHSON KKCTHSON	RNQG RNQG RNQG RNQG RNQG RNQG RNQG RNQG	113 72 113 70 113 99 113 90 113 91 113 94 113 95 113 92 113 92 113 92 113 85 104 89 113 88 113 88 113 88 113 88 113 88 113 88 113 88 113 88 113 88 113 88 113 88 113 88 113 88 113 88 113 88
SR53458 SR53459 P777637 P777636 P777638 P777624 P777623 P777633 P777633 P777634 P7777634 P777634 P777631 P777631 P777626 P777631 P777626 P777627 P777630	MKTLLVFISVLYLAHSFSLEDEKEALELLEQLS MKTLLVFISVLYLAHSFSLEDEKEALELLEQLS MKTLLVFISVLYLHSFSLEAEKKALELLEELA MKILLVFISVLYLYHSFSLEAEKKALELLEETA MKILLVFISVLYLYHSFSLEAEKKALELLEETA MKILLVFISVLYLYHSFSLEAEKKALELLEETA MKIFLVFISVLYLYHSFSLEAEKKALELLEETA MKIFLVFISVLYLYHSFFLEAEKKPLELLEETA MKIFLVFISVLYLYHSFFLEAEKKPLELLEETA MKIFLVFISVLYLYHSFTLEEEKKALELLEETA MKIFLVFISVLYLYHSFTLEEEKKALELLEETA MKIFLVFISVLYLYHSFTLEEEKKALELLEETA MKIFLVFISVLYLYHSFTLEEEKKALELLEETA MKIFLVFISVLYLYHSFTLEEEKKALELLEETA	VENAETLQAEDAVKEEARG VENAETLQAEDAVKEEARG LEDAEPVQAEVAEEVEARA LEDAEPVQAEVAEEVEARA LEDAEPVQAEVAEEVEARA LEDAEPVQAEVAVEEEARA LEDAEPVQAEVAVEEEARA FRDAEPVQAEVAVEEEARA LEDAEPVQAEVAVEEEARA LEDAEPVQAEVAVEEEARA LEDAEPVQAEVAVEEEARA LEDAEPVQAEVAVEEEARA LEDAEPVQAEVAVEEEARA LEDAEPVQAEVAVEEEARA HEDAEPVQAEVAVEEEARA HEDAEPVQAEVAVEEEARA LEDAEPVQAEVAVEEEARA LEDAEPVQAEVAVEEEARA	THE GAN GOST THE GOS ASS WHE GOS ASS WHE GOS ASS WHE GOS ASS WHE GOS NET WHE GOS NET WHE GOS NET WHE GOS ST WHE GOS ST	DEDECADDWT DEDECADDWT DEDECADDWT DEDECAGDWT DEDECA	DRINEWGTING RENTEGTING DENTEGTING	TINN FEI TARDOFDI TARDOFDI TARDOFDI TARDOFDI TARDOFDI TARDOFDI TARDOFDI TARDOFDI TARDOFDI TARNOFDI TARNOFDI TARNOFDI TARNOFDI TARNOFDI TARNOFDI TARNOFDI TARNOFDI TARNOFDI	QKI NGKPI QKN AVKPI QKN AVKPI QKN AVKPI QKN AVKPI QKN AVKPI QKN AVKPI QKN AVKPI QKN KVKPI QKN KVKPI QKN KVKPI QKN KVKPI QKN KVKPI QKN KVKPI QKN KVKPI	KKCTRPOON KKCTSSON KKCTSSON KKCTSSON KKCTSSON KKCTSSON KKCTSSON KKCTSSON KKCTSSON KKCTSSON KKCTSSON KKCTHSON KKCTHSON KKCTHSON KKCTHSON KKCTHSON	RNQG RNQG RNQG RNQG RNQG RNQG RNQG RNQG	113 72 113 70 113 99 113 90 113 91 113 94 113 95 113 92 113 92 113 92 113 85 104 89 113 88 113 88 113 88 113 88 113 88 113 88 113 88 113 88 113 88 113 88 113 88 113 88 113 88 113 88 113 88
SR53458 SR53458 SR53459 Y77637 Y77637 Y77638 Y77625 Y77623 Y77633 Y77623 Y77634 Y77632 Y77632 Y77632 Y77632 Y77632 Y77632 Y77632 Y77632 Y77630 Camily D Y777620	MKTILVFISVLYLAHSFSLEDEKEALELLEQLS MKTILVFISVLYLAHSFSLEDEKEALELLEQLS MKTILVFISVLYLHSSSLEDEKEALELLEQLA MKTILVFISVLYLVHSSSLEARKKALELLEETA MKTILVFISVLYLVHSSSLEARKKALELLEETA MKTILVFISVLYLVHSSSLEARKKALELLEETA MKTILVFISVLYLVHSSSLEARKKALELLEETA MKTILVFISVLYLVHSSSLEARKKALELLEETA MKTILVFISVLYLVHSSFLEARKKALELLEETA MKTILVFISVLYLVHSSFLEARKKALELLEETA MKTILVFISVLYLVHSSFLEARKKALELLEETA MKTILVFISVLYLVHSSFLEARKKALELLEETA MKTILVFISVLYLVHSSFLEARKKALELLEETA MKTILVFISVLYLVHSSFLEARKKALELLEETA MKTILVFISVLYLVHSSFLEREKEALELLEETA MKTILVFISVLYLVHSSFLEERKKALELLEETA MKTIFLVFISVLYLVHSSFLEERKKALELLEETA MKTIFLVFISVLYLVHSSFLEERKKALELLEETA MKTIFLVFISVLYLVHSSFLEERKKALELLEETA MKTIFLVFISVLYLVHSSFLEERKKALELLEETA MKTIFLVFISVLYLVHSSFLEERKKALELLEETA MKTIFLVFISVLYLVHSSFLEERKKALELLEETA	VENAETLQAEDAVKEEARG VENAETLQAEDAVKEEARG LDAEPVQAEVAEEVEARA LDAEPVQAEVAEEVEARA LDAEPVQAEVAEEVEARA LDAEPVQAEVAEEEARA LDAEPVQAEVAVEEEARA FRDAEPVQAEVAVEEEARA FRDAEPVQAEVAVEEEARA LRDAEPVQAEVAVEEEARA LRDAEPVQAEVAVEEEARA LRDAEPVQAEVAVEEEARA LDAEPVQAEVAVEEEARA LDADEPVQAEVAVEEEARA LDADEPVQAEVAVEEEARA LDADEPVQAEVAVEEEARA LDADEPVQAEVAVEEEARA LRDAEPVQAEVAVEEEARA LRDAEPVQAEVAVEEEARA LRDAEPVQAEVAVEEEARA LRDAEPVQAEVAVEEEARA LRDAEPVQAEVAVEEEARA	THE GAK DOST THE GAK DOST WHE GAS AND WHE GAS NOST WHE GAS STT WHE GAS STT	DDC ac ADDWI DDC ac ADDWI DDC ac ADDWI DDC ac ADWI DDC AC ADWI DD	DRINERGTING BRITEGTING HONFRSTING HONFRSTING HONFRSTING HONFRSTING HONFRSTING HONFRSTING HONFRSTING HONFRSTING HONFRSTING HONFRSTING HONFRSTING HONFRSTING HONFRSTING HONFRSTING HONFRSTING HONFSTING HONFSTING HONFSTING	TINNEFE TARDEFDI TARDEFDI TARDEFDI TARDEFDI TARDEFDI TARDEFDI TARDEFDI TARDEFDI TARDEFDI TARNEFDI TARNEFDI TARNEFDI TARNEFDI TARNEFDI TARNEFDI TARNEFDI	QKT NGKPI QKN AVKPI QKN AVKPI QKN AVKPI QKN AVKPI QKN AVKPI QKN AVKPI QKN AVKPI QKN KVKPI QKN KVKPI	KKCTRPOON KKCTSSON KKCTSSON KKCTSSON KKCTSSON KKCTSSON KKCTSSON KKCTSSON KKCTSSON KKCTSSON KKCTSSON KKCTHSON KKCTHSON KKCTHSON KKCTHSON KKCTHSON	RNQG RNQG RNQG RNQG RNQG RNQG RNQG RNQG	113 72 113 70 113 99 113 90 113 91 113 94 113 95 113 92 113 92 113 92 113 85 104 89 113 88 113 88 113 88 113 88 113 88 113 88 113 88 113 88 113 88 113 88 113 88 113 88 113 88 113 88 113 88
SR53458 SR53458 SR53459 Y77637 Y77637 Y77638 Y77625 Y77623 Y77633 Y77623 Y77634 Y77632 Y77632 Y77632 Y77632 Y77632 Y77632 Y77632 Y77632 Y77632 Y77629 Y77630 Camily D Z777690	MKTILVFISVLYLAHSFSLEDEKEALELLEQLS MKTILVFISVLYLAHSFSLEDEKEALELLEQLS MKTILVFISVLYLHSSSLEDEKEALELLEQLA MKTILVFISVLYLVHSSSLEARKKALELLEETA MKTILVFISVLYLVHSSSLEARKKALELLEETA MKTILVFISVLYLVHSSSLEARKKALELLEETA MKTILVFISVLYLVHSSSLEARKKALELLEETA MKTILVFISVLYLVHSSSLEARKKALELLEETA MKTILVFISVLYLVHSSFLEARKKALELLEETA MKTILVFISVLYLVHSSFLEARKKALELLEETA MKTILVFISVLYLVHSSFLEARKKALELLEETA MKTILVFISVLYLVHSSFLEARKKALELLEETA MKTILVFISVLYLVHSSFLEARKKALELLEETA MKTILVFISVLYLVHSSFLEARKKALELLEETA MKTILVFISVLYLVHSSFLEREKEALELLEETA MKTILVFISVLYLVHSSFLEERKKALELLEETA MKTIFLVFISVLYLVHSSFLEERKKALELLEETA MKTIFLVFISVLYLVHSSFLEERKKALELLEETA MKTIFLVFISVLYLVHSSFLEERKKALELLEETA MKTIFLVFISVLYLVHSSFLEERKKALELLEETA MKTIFLVFISVLYLVHSSFLEERKKALELLEETA MKTIFLVFISVLYLVHSSFLEERKKALELLEETA	VENAETLQAEDAVKEEARG VENAETLQAEDAVKEEARG LDAEPVQAEVAEEVEARA LDAEPVQAEVAEEVEARA LDAEPVQAEVAEEVEARA LDAEPVQAEVAEEVEARA LDAEPVQAEVAVEEEARA FRDAEPVQAEVAVEEEARA LRDAEPVQAEVAVEEEARA LRDAEPVQAEVAVEEEARA LRDAEPVQAEVAVEEEARA LRDAEPVQAEVAVEEEARA LRDAEPVQAEVAVEEEARA LRDAEPVQAEVAVEEEARA LDADEPVQAEVAVEEEARA LRDAEPVQAEVAVEEEARA LRDAEPVQAEVAVEEEARA LRDAEPVQAEVAVEEEARA LRDAEPVQAEVAVEEEARA LRDAEPVQAEVAVEEEARA LRDAEPVQAEVAVEEEARA LRDAEPVQAEVAVEEEARA	THE GAK DOST THE GAK DOST WHE GAS AND WHE GAS NOST WHE GAS STT WHE GAS STT	DDC ac ADDWI DDC ac ADDWI DDC ac ADDWI DDC ac ADWI DDC AC ADWI DD	DRINERGTING BRITEGTING HONFRSTING HONFRSTING HONFRSTING HONFRSTING HONFRSTING HONFRSTING HONFRSTING HONFRSTING HONFRSTING HONFRSTING HONFRSTING HONFRSTING HONFRSTING HONFRSTING HONFRSTING HONFSTING HONFSTING HONFSTING	TINNEFE TARDEFDI TARDEFDI TARDEFDI TARDEFDI TARDEFDI TARDEFDI TARDEFDI TARDEFDI TARDEFDI TARNEFDI TARNEFDI TARNEFDI TARNEFDI TARNEFDI TARNEFDI TARNEFDI	QKT NGKPI QKN AVKPI QKN AVKPI QKN AVKPI QKN AVKPI QKN AVKPI QKN AVKPI QKN AVKPI QKN KVKPI QKN KVKPI	KKCTRPOON KKCTSSON KKCTSSON KKCTSSON KKCTSSON KKCTSSON KKCTSSON KKCTSSON KKCTSSON KKCTSSON KKCTSSON KKCTHSON KKCTHSON KKCTHSON KKCTHSON KKCTHSON	RNQG RNQG RNQG RNQG RNQG RNQG RNQG RNQG	113 72 113 70 113 99 113 90 113 91 113 94 113 95 113 92 113 92 113 92 113 85 104 89 113 88 113 88 113 88 113 88 113 88 113 88 113 88 113 88 113 88 113 88 113 88 113 88 113 88 113 88 113 88
SR53458 SR53458 SR53459 Y77637 Y77637 Y77638 Y77625 Y77623 Y77633 Y77623 Y77634 Y77632 Y77632 Y77632 Y77632 Y77632 Y77632 Y77632 Y77632 Y77632 Y77629 Y77630 Camily D Z777690	MKTILVFISVLYLAHSFSLEDEKEALELLEQLS MKTILVFISVLYLAHSFSLEDEKEALELLEQLS MKTILVFISVLYLHSSSLEDEKEALELLEQLA MKTILVFISVLYLVHSSSLEARKKALELLEETA MKTILVFISVLYLVHSSSLEARKKALELLEETA MKTILVFISVLYLVHSSSLEARKKALELLEETA MKTILVFISVLYLVHSSSLEARKKALELLEETA MKTILVFISVLYLVHSSSLEARKKALELLEETA MKTILVFISVLYLVHSSFLEARKKALELLEETA MKTILVFISVLYLVHSSFLEARKKALELLEETA MKTILVFISVLYLVHSSFLEARKKALELLEETA MKTILVFISVLYLVHSSFLEARKKALELLEETA MKTILVFISVLYLVHSSFLEARKKALELLEETA MKTILVFISVLYLVHSSFLEARKKALELLEETA MKTILVFISVLYLVHSSFLEREKEALELLEETA MKTILVFISVLYLVHSSFLEERKKALELLEETA MKTIFLVFISVLYLVHSSFLEERKKALELLEETA MKTIFLVFISVLYLVHSSFLEERKKALELLEETA MKTIFLVFISVLYLVHSSFLEERKKALELLEETA MKTIFLVFISVLYLVHSSFLEERKKALELLEETA MKTIFLVFISVLYLVHSSFLEERKKALELLEETA MKTIFLVFISVLYLVHSSFLEERKKALELLEETA	VENAETLQAEDAVKEEARG VENAETLQAEDAVKEEARG LDAEPVQAEVAEEVEARA LDAEPVQAEVAEEVEARA LDAEPVQAEVAEEVEARA LDAEPVQAEVAEEVEARA LDAEPVQAEVAVEEEARA FRDAEPVQAEVAVEEEARA LRDAEPVQAEVAVEEEARA LRDAEPVQAEVAVEEEARA LRDAEPVQAEVAVEEEARA LRDAEPVQAEVAVEEEARA LRDAEPVQAEVAVEEEARA LRDAEPVQAEVAVEEEARA LDADEPVQAEVAVEEEARA LRDAEPVQAEVAVEEEARA LRDAEPVQAEVAVEEEARA LRDAEPVQAEVAVEEEARA LRDAEPVQAEVAVEEEARA LRDAEPVQAEVAVEEEARA LRDAEPVQAEVAVEEEARA LRDAEPVQAEVAVEEEARA	THE GAK DOST THE GAK DOST WHE GAS AND WHE GAS NOST WHE GAS STT WHE GAS STT	DDC ac ADDWI DDC ac ADDWI DDC ac ADDWI DDC ac ADWI DDC AC ADWI DD	DRINERGTING BRITEGTING HONFRSTING HONFRSTING HONFRSTING HONFRSTING HONFRSTING HONFRSTING HONFRSTING HONFRSTING HONFRSTING HONFRSTING HONFRSTING HONFRSTING HONFRSTING HONFRSTING HONFRSTING HONFSTING HONFSTING HONFSTING	TINNEFE TARDEFDI TARDEFDI TARDEFDI TARDEFDI TARDEFDI TARDEFDI TARDEFDI TARDEFDI TARDEFDI TARNEFDI TARNEFDI TARNEFDI TARNEFDI TARNEFDI TARNEFDI TARNEFDI	QKT NGKPI QKN AVKPI QKN AVKPI QKN AVKPI QKN AVKPI QKN AVKPI QKN AVKPI QKN AVKPI QKN KVKPI QKN KVKPI	KKCTRPOON KKCTSSON KKCTSSON KKCTSSON KKCTSSON KKCTSSON KKCTSSON KKCTSSON KKCTSSON KKCTSSON KKCTSSON KKCTHSON KKCTHSON KKCTHSON KKCTHSON KKCTHSON	RNQG RNQG RNQG RNQG RNQG RNQG RNQG RNQG	113 72 113 70 113 99 113 90 113 91 113 94 113 95 113 92 113 92 113 92 113 85 104 89 113 88 113 88 113 88 113 88 113 88 113 88 113 88 113 88 113 88 113 88 113 88 113 88 113 88 113 88 113 88
SR53458 SR53459 2777637 2777636 2777638 2777624 2777623 2777623 2777623 2777633 2777623 2777633 2777632 2777632 2777632 2777632 2777630 2777629 2777630 2777630 2777630 2777630	MKTILVFISVLYLAHSFSLEDEKEALELLEQLS MKTILVFISVLYLAHSFSLEDEKEALELLEQLS MKTILVFISVLYLHSSSLEDEKEALELLEQLA MKTILVFISVLYLVHSSSLEARKKALELLEETA MKTILVFISVLYLVHSSSLEARKKALELLEETA MKTILVFISVLYLVHSSSLEARKKALELLEETA MKTILVFISVLYLVHSSSLEARKKALELLEETA MKTILVFISVLYLVHSSSLEARKKALELLEETA MKTILVFISVLYLVHSSFLEARKKALELLEETA MKTILVFISVLYLVHSSFLEARKKALELLEETA MKTILVFISVLYLVHSSFLEARKKALELLEETA MKTILVFISVLYLVHSSFLEARKKALELLEETA MKTILVFISVLYLVHSSFLEARKKALELLEETA MKTILVFISVLYLVHSSFLEARKKALELLEETA MKTILVFISVLYLVHSSFLEREKEALELLEETA MKTILVFISVLYLVHSSFLEERKKALELLEETA MKTIFLVFISVLYLVHSSFLEERKKALELLEETA MKTIFLVFISVLYLVHSSFLEERKKALELLEETA MKTIFLVFISVLYLVHSSFLEERKKALELLEETA MKTIFLVFISVLYLVHSSFLEERKKALELLEETA MKTIFLVFISVLYLVHSSFLEERKKALELLEETA MKTIFLVFISVLYLVHSSFLEERKKALELLEETA	VENAETLQAEDAVKEEARG VENAETLQAEDAVKEEARG LDAEPVQAEVAEEVEARA LDAEPVQAEVAEEVEARA LDAEPVQAEVAEEVEARA LDAEPVQAEVAEEVEARA LDAEPVQAEVAVEEEARA FRDAEPVQAEVAVEEEARA LRDAEPVQAEVAVEEEARA LRDAEPVQAEVAVEEEARA LRDAEPVQAEVAVEEEARA LRDAEPVQAEVAVEEEARA LRDAEPVQAEVAVEEEARA LRDAEPVQAEVAVEEEARA LDADEPVQAEVAVEEEARA LRDAEPVQAEVAVEEEARA LRDAEPVQAEVAVEEEARA LRDAEPVQAEVAVEEEARA LRDAEPVQAEVAVEEEARA LRDAEPVQAEVAVEEEARA LRDAEPVQAEVAVEEEARA LRDAEPVQAEVAVEEEARA	THE GAK DOST THE GAK DOST WHE GAS AND WHE GAS NOST WHE GAS STT WHE GAS STT	DDC ac ADDWI DDC ac ADDWI DDC ac ADDWI DDC ac ADWI DDC AC ADWI DD	DRINERGTING BRITEGTING HONFRSTING HONFRSTING HONFRSTING HONFRSTING HONFRSTING HONFRSTING HONFRSTING HONFRSTING HONFRSTING HONFRSTING HONFRSTING HONFRSTING HONFRSTING HONFRSTING HONFRSTING HONFSTING HONFSTING HONFSTING	TINNEFE TARDEFDI TARDEFDI TARDEFDI TARDEFDI TARDEFDI TARDEFDI TARDEFDI TARDEFDI TARDEFDI TARNEFDI TARNEFDI TARNEFDI TARNEFDI TARNEFDI TARNEFDI TARNEFDI	QKT NGKPI QKN AVKPI QKN AVKPI QKN AVKPI QKN AVKPI QKN AVKPI QKN AVKPI QKN AVKPI QKN KVKPI QKN KVKPI	KKCTRPOON KKCTSSON KKCTSSON KKCTSSON KKCTSSON KKCTSSON KKCTSSON KKCTSSON KKCTSSON KKCTSSON KKCTSSON KKCTHSON KKCTHSON KKCTHSON KKCTHSON KKCTHSON	RNQG RNQG RNQG RNQG RNQG RNQG RNQG RNQG	113 72 113 70 113 99 113 90 113 91 113 94 113 95 113 92 113 92 113 92 113 85 104 89 113 88 113 88 113 88 113 88 113 88 113 88 113 88 113 88 113 88 113 88 113 88 113 88 113 88 113 88 113 88
SR53458 SR53458 SR53459 Y77637 Y77637 Y77638 Y77625 Y77623 Y77633 Y77623 Y77634 Y77632 Y77632 Y77632 Y77632 Y77632 Y77632 Y77632 Y77632 Y77632 Y77629 Y77630 Camily D Z777690	MKTILVFISVLYLAHSFSLEDEKEALELLEQLS MKTILVFISVLYLAHSFSLEDEKEALELLEQLS MKTILVFISVLYLHSSSLEDEKEALELLEQLA MKTILVFISVLYLVHSSSLEARKKALELLEETA MKTILVFISVLYLVHSSSLEARKKALELLEETA MKTILVFISVLYLVHSSSLEARKKALELLEETA MKTILVFISVLYLVHSSSLEARKKALELLEETA MKTILVFISVLYLVHSSSLEARKKALELLEETA MKTILVFISVLYLVHSSFLEARKKALELLEETA MKTILVFISVLYLVHSSFLEARKKALELLEETA MKTILVFISVLYLVHSSFLEARKKALELLEETA MKTILVFISVLYLVHSSFLEARKKALELLEETA MKTILVFISVLYLVHSSFLEARKKALELLEETA MKTILVFISVLYLVHSSFLEARKKALELLEETA MKTILVFISVLYLVHSSFLEREKEALELLEETA MKTILVFISVLYLVHSSFLEERKKALELLEETA MKTIFLVFISVLYLVHSSFLEERKKALELLEETA MKTIFLVFISVLYLVHSSFLEERKKALELLEETA MKTIFLVFISVLYLVHSSFLEERKKALELLEETA MKTIFLVFISVLYLVHSSFLEERKKALELLEETA MKTIFLVFISVLYLVHSSFLEERKKALELLEETA MKTIFLVFISVLYLVHSSFLEERKKALELLEETA	VENAETLQAEDAVKEEARG VENAETLQAEDAVKEEARG LDAEPVQAEVAEEVEARA LDAEPVQAEVAEEVEARA LDAEPVQAEVAEEVEARA LDAEPVQAEVAEEVEARA LDAEPVQAEVAVEEEARA FRDAEPVQAEVAVEEEARA LRDAEPVQAEVAVEEEARA LRDAEPVQAEVAVEEEARA LRDAEPVQAEVAVEEEARA LRDAEPVQAEVAVEEEARA LRDAEPVQAEVAVEEEARA LRDAEPVQAEVAVEEEARA LDADEPVQAEVAVEEEARA LRDAEPVQAEVAVEEEARA LRDAEPVQAEVAVEEEARA LRDAEPVQAEVAVEEEARA LRDAEPVQAEVAVEEEARA LRDAEPVQAEVAVEEEARA LRDAEPVQAEVAVEEEARA LRDAEPVQAEVAVEEEARA	THE GAK DOST THE GAK DOST WHE GAS AND WHE GAS NOST WHE GAS STT WHE GAS STT	DDC ac ADDWI DDC ac ADDWI DDC ac ADDWI DDC ac ADWI DDC AC ADWI DD	DRINERGTING BRITEGTING HONFRSTING HONFRSTING HONFRSTING HONFRSTING HONFRSTING HONFRSTING HONFRSTING HONFRSTING HONFRSTING HONFRSTING HONFRSTING HONFRSTING HONFRSTING HONFRSTING HONFRSTING HONFSTING HONFSTING HONFSTING	TINNEFE TARDEFDI TARDEFDI TARDEFDI TARDEFDI TARDEFDI TARDEFDI TARDEFDI TARDEFDI TARDEFDI TARNEFDI TARNEFDI TARNEFDI TARNEFDI TARNEFDI TARNEFDI TARNEFDI	QKT NGKPI QKN AVKPI QKN AVKPI QKN AVKPI QKN AVKPI QKN AVKPI QKN AVKPI QKN AVKPI QKN KVKPI QKN KVKPI	KKCTRPOON KKCTSSON KKCTSSON KKCTSSON KKCTSSON KKCTSSON KKCTSSON KKCTSSON KKCTSSON KKCTSSON KKCTSSON KKCTHSON KKCTHSON KKCTHSON KKCTHSON KKCTHSON	RNQG RNQG RNQG RNQG RNQG RNQG RNQG RNQG	113 72 113 70 113 99 113 90 113 91 113 94 113 95 113 92 113 92 113 92 113 85 104 89 113 88 113 88 113 88 113 88 113 88 113 88 113 88 113 88 113 88 113 88 113 88 113 88 113 88 113 88 113 88
SR53458 SR53459 777637 7777637 7777627 7777624 7777625 7777633 7777633 7777633 7777633 7777632 7777632 7777632 7777632 7777632 7777632 7777630 emily D P777769 P777690 P7777691 P777728	MKTLLVF ISVLYLAHSFSLEDEKEALELLEQLS MKTLLVF ISVLYLAHSFSLEDEKEALELLEQLS MKTLLVF ISVLYLYHSSSLEAEKKALELLEQLA MKTLLVF ISVLYLYHSSSLEAEKKALELLEETA MKTLLVF ISVLYLYHSSSLEAEKKALELLEETA MKTLLVF ISVLYLYHSSSLEAEKKALELLEETA MKTLLVF ISVLYLYHSSSLEAEKKALELLEETA MKTFLVF ISVLYLYHSSFLEAEKKALELLEETA MKTFLVF ISVLYLYHSSFLEAEKKALELLEETA MKTFLVF ISVLYLYHSSFLEAEKKALELLEETA MKTFLVF ISVLYLYHSSFLEAEKKALELLEETA MKTFLVF ISVLYLYHSSFLEAEKKALELLEETA MKTFLVF ISVLYLYHSSFLEAEKKALELLEETA MKTFLVF ISVLYLYHSSFLEAEKKALELLEETA MKTFLVF ISVLYLYHSSFLEEKKALELLEETA MKTFLVF ISVLYLYHSSFTLEEKKALELLEETA MKTFLVF ISVLYLYHSSFTLEEKKALELLEETA MKTFLVF ISVLYLYHSSFTLEEKKALELLEETA MKTFLVF ISVLYLHSSFTLEEKKALELLEETA MKTFLVF ISVLYLHSSFTLEEKKALELLEETA MKTFLVF ISVLYLHSSFTLEEKKALELLEETA MKTFLVF ISVLYLHSSFTLEEKKALELLEETA MKTFLVF ISVLYLHSSFTLEEKKALELLEETA MKTFLVF ISVLYLHSSFTLEEKKALELLEETA MKTFLVF ISVLYLHSSFTLEEKKALELLEETA MKTFLVF ISVLYLHSSFTLEEKKALELLEETA MKTFLVF ISVLYLHSSFTLEEKKALELLEETA MKTFLVF ISVLYLHSSFTLEEKKALELLEETA	VENAETLQAEDAVKEEARG VENAETLQAEDAVKEEARG LDAEPVQAEVAEEVEARA LDAEPVQAEVAEEVEARA LDAEPVQAEVAEEVEARA LDAEPVQAEVAEEVEARA LDAEPVQAEVAVEEEARA LDAEPVQAEVAVEEEARA FRDAEPVQAEVAVEEEARA FRDAEPVQAEVAVEEEARA LRDAEPVQAEVAVEEEARA LRDAEPVQAEVAVEEEARA LRDAEPVQAEVAVEEEARA LDAEPVQAEVAVEEEARA LDAEPVQAEVAVEEEARA LDAEPVQAEVAVEEEARA LDAEPVQAEVAVEEEARA LDADEPVQAEVAVEEEARA LDADEPVQAEVAVEEEARA LDADEPVQAEVAVEEEARA LRDAEPVQAEVAVEEEARA LRDAEPVQAEVAVEEEARA LRDAEPVQAEVAVEEEARA LRDAEPVQAEVAVEEEARA LRDAEPVQAEVAVEEEARA LRDAEPVQAEVAVEEEARA LRDADPVQAEVAVEEEARA LRDAEPVQAEVAVEEEARA LRDAEPVQAEVAVEEEARA LRDAEPVQAEVAVEEEARA LRDAEPVQAEVAVEEEARA LRDAEPVQAEVAVEEEARA LRDAEPVQAEVAVEEEARA LRDAEPVQAEVAVEEEARA LRDAEPVQAEVAVEEEARA LRDAEPVQAEVAVEEEARA LRDAEPVQAEVAVEEEARA LRDAEPVQAEVAVEEEARA LRDAEPVQAEVAVEEEARA LRDAEPVQAEVAVEEEARA LRDAEPVQAEVAVEEEARA LRDAEPVQAEVAVEEEARA LRDAEPVQAEVAVEEEARA	THE GAN GOST THE GAN GOST WHE GAS NEST WHE GAS ST WHE GAS ST ST WHE GAS ST ST WHE GAS ST ST WHE GAS ST ST WHE GAS ST ST ST ST ST ST ST ST ST ST ST ST ST S	DDC ACDDWI HDC CADDWI DDC ACDWI DDC ACDWI DDC ACGWI DDC	DRINFWGTING BRNIFGTING DHONFRSTING DHONFRSTING DHONFRSTING DHONFRSTING DHONFRSTING DHONFRSTING DHONFWGTING DHONFWGTING DHONFWGTING DHONFYTING DHONFYTING DHONFYTING DHONFYTING DHONFYTING DHONFYTING DHONFYTING CHERPSQ-LIAI CHERPSQ-LIAI CHERPSQ-LIAI	TINN FER TARD FDB TARD FDB TARD FDB TARD FDB TARD FDB TARD FDB TARD FDB TARD FDB TARD FDB TARN FDB	QKT, NGKPI QKN, AVKPI QKN, AVKPI QKN, AVKPI QKN, AVKPI QKN, AVKPI QKN, AVKPI QKN, AVKPI QKN, AVKPI QKN, KVKPI QKN, XX, XX, XX, XX, XX, XX, XX, XX, XX, X	KKCTRPOON KKCTSSON KKCTSSON KKCTSSON KKCTSSON KKCTSSON KKCTSSON KKCTSSON KKCTSSON KKCTSSON KKCTSSON KKCTHSON KKCTHSON KKCTHSON KKCTHSON KKCTHSON	RNQG RNQG RNQG RNQG RNQG RNQG RNQG RNQG	113 72 113 70 113 99 113 90 113 91 113 94 113 95 113 92 113 92 113 92 113 85 104 89 113 88 113 88 113 88 113 88 113 88 113 88 113 88 113 88 113 88 113 88 113 88 113 88 113 88 113 88 113 88
SR53458 SR53459 777637 777667 777668 777625 777625 777623 777623 777623 777623 7777623 7777628 7777629 7777629 7777629 7777629 7777629 7777620 8 7777620 8 7777620 7777620 8 7777620 7777620 7777620 8 7777620 7777777777	MITILVFISVLYLASSSLEDEKBALELEGA MITILVFISVLYLASSSLEDEKBALELEGA MITLLVFISVLYLASSSLEDEKBALELLEGA MITLLVFISVLYLVSSSLEARKALELLEETA MITLLVFISVLYLVSSSLEARKALELLEETA MITLLVFISVLYLVSSSLEARKALELLEETA MITLLVFISVLYLVSSSLEARKALELLEETA MITLLVFISVLYLVSSSLEARKALELLEETA MITLLVFISVLYLVSSSLEARKALELLEETA MITLLVFISVLYLVSSSLEARKALELLEETA MITLLVFISVLYLVSSSLEARKALELLEETA MITLLVFISVLYLVSSSLEARKALELLEETA MITLLVFISVLYLVSSSLEARKALELLEETA MITLLVFISVLYLVSSSLEARKALELLEETA MITLLVFISVLYLVSSSLEARKALELLEETA MITLLVFISVLYLVSSSLEARKALELLEETA MITLLVFISVLYLVSSSLEARKALELLEETA MITLLVFISVLYLVSSSLEERKALELLEETA MITLLVFISVLYLVSSTLEERKALELLEETA MITLLVFISVLYLVSSTLEERKALELLEETA MITLLVFISVLYLVSSTLEERKALELLEETA MITLLVFISVLYLVSSTLEERKALELLEETA MITLLVFISVLYLVSSTLEERKALELLEETA MITLLVFISVLYLVSSTLEERKALELLEETA MITLLFVFISVLYLVSSTLEERKALELLEETA MITLLETASSLEETA MITLLFVFISVLYLVSSTLEERKALELLEETA MITLLFVFISVLYLVSSTLEERKALELLEETA MITLLFVFISVLYLVSSTLEERKALELLEETA MITLLFVFISVLILEVSSTLEERKALELLEETA MITLLFVFISVLILEVSSTLEERKALELLEETA MITLLFVFISVLILEVSSTLEERKALELLEETA	VENAETLQAEDAVKEEARG VENAETLQAEDAVKEEARG LDAEPYQAEVAEEVEARA LDAEPYQAEVAEEVEARA LDAEPYQAEVAEEVEARA LDAEPYQAEVAEEEARA LDAEPYQAEVAVEEEARA LDAEPYQAEVAVEEEARA LDAEPYQAEVAVEEEARA LDAEPYQAEVAVEEEARA LDAEPYQAEVAVEEEARA LDAEPYQAEVAVEEEARA LDAEPYQAEVAVEEEARA LDAEPYQAEVAVEEEARA LDAEPYQAEVAVEEEARA LDAEPYQAEVAVEEEARA LDADEPYQAEVAVEEEARA LDADEPYQAEVAVEEEARA LDADEPYQAEVAVEEEARA LDADEPYQAEVAVEEEARA LDADPYQAEVAVEEEARA LDADPYQAEVAVEEEARA LDADPYQAEVAVEEEARA LDADPYQAEVAVEEEARA LDADPYQAEVAVEEEARA LDADPYQAEVAVEEEARA LDADPYQAEVAVEEEARA LDADPYQAEVAVEEEARA LDADPYQAEVAVEEEARA LDADPYQAEVAVEEEARA LDADPYQAEVAVEEEARA LDADPYQAEVAVEEEARA LDADPYQAEVAVEEEARA LDADPYQAEVAVEEEARA LDADPYQAEVAVEEEARA	THE GOK OGSI THE GOK OSI THE GOS VISI VER GOS VISI VER GOS VISI VER GOS VISI VER GOS VISI VER GOS NISI VER GOS NISI VER GOS NISI VER GOS SIT VER GOS S	DDC ac ADWW DDC CA ADWW DDC CA ADWW DDC CA GOW DDC	DRINFWGT VAG BRNIFGT VAG BRNIFGT VAG HONFRST VAG HONFRST VAG HONIWGT VAG HONIWGT VAG HONIWGT VAG HONIWGT VAG HONIWGT VAG HONIWGT VAG HONFYT VAG	TINN FER TARD FDP TARD FDP TARD FDP TARD FDP TARD FDP TARD FDP TARD FDP TARD FDP TARD FDP TARN FDP	QKI: NGKPI QKN AVKPI QKN AVKPI QKN AVKPI QKN AVKPI QKN AVKPI QKN AVKPI QKN AVKPI QKN AVKPI QKN KVKPI QKN X	KKCTRPOON KKCTSSON KKCTSSON KKCTSSON KKCTSSON KKCTSSON KKCTSSON KKCTSSON KKCTSSON KKCTSSON KKCTSSON KKCTHSON KKCTHSON KKCTHSON KKCTHSON KKCTHSON	RNQG RNQG RNQG RNQG RNQG RNQG RNQG RNQG	113 72 113 70 113 99 113 90 113 91 113 94 113 95 113 92 113 92 113 92 113 85 104 89 113 88 113 88 113 88 113 88 113 88 113 88 113 88 113 88 113 88 113 88 113 88 113 88 113 88 113 88 113 88
SR53458 SR53459 777637 7777637 7777676 7777628 7777625 7777623 7777633 7777633 7777632 7777632 7777632 7777632 7777632 7777632 7777630 amily D P777629 P7777630 P7777691 P7777281 P777723 P777723	MKTLLVFISVLYLAHSFSLEDEKEALELLEQLS MKTLLVFISVLYLAHSFSLEDEKEALELLEQLS MKTLLVFISVLYLHSSSLEDEKEALELLEQLA MKTLLVFISVLYLVHSSSLEARKKALELLEETA MKTLLVFISVLYLVHSSSLEARKKALELLEETA MKTLLVFISVLYLVHSSSLEARKKALELLEETA MKTLLVFISVLYLVHSSSLEARKKALELLEETA MKTPLVFISVLYLVHSSSLEARKKALELLEETA MKTPLVFISVLYLVHSSFLEARKKALELLEETA MKTPLVFISVLYLVHSSFLEARKKALELLEETA MKTPLVFISVLYLVHSSFLEARKKALELLEETA MKTPLVFISVLYLVHSSFLEARKKALELLEETA MKTPLVFISVLYLVHSSFLEARKKALELLEETA MKTPLVFISVLYLVHSSFLEERKKALELLEETA MKTPLVFISVLYLVHSSFLEERKKALELLEETA MKTPLVFISVLYLVHSSFLEERKKALELLEETA MKTPLVFISVLYLVHSSFLEERKKALELLEETA MKTPLVFISVLYLVHSSFLEERKKALELLEETA MKTPLVFISVLYLVHSSFLEERKKALELLEETA MKTPLVFISVLYLVHSSFLEERKKALELLEETA MKTPLVFISVLYLVHSSFLEERKKALELLEETA MKTPLVFISVLYLVHSSFLEERKKALELLEETA MKTPLVFISVLYLVHSSFLEERKKALELLEETA MKTPLVFISVLYLVHSSFLEERKKALELLEETA MKTPLVFISVLYLVHSSFLEERKKALELLEETA MKTPLVFISVLYLVHSSFLEERKKALELLEETA MKTPLVFISVLYLVHSSFLEERKKALELLEETA MKTPLVFISVLYLVHSSFLEERKKALELLEETA MKTPLVFISVLYLVHSSFLEERKKALELLEETA MKTPLVFISVLYLVHSSFLEERKKALELLEETA MKTPLVFISVLYLVHSSFLEERKKALELLEETA MKTPLVFISVLYLUHSSFLEERKKALELLEETA MKTPLVFISVLYLUHSSFLEERKKALELLEETA MKTPLVFISVLYLUHSSFLEERKKALELLEETA MKTPLVFISVLTUHSSFLEERKKALELLEETA MKTPLVFISVLTUHSSFLEERKKALELLEETA MKTPLVFISVLTUHSSFLEERKKALELLEETA MKTPLVFISVLTUHSSFLEERKKALELLEETA MKTPLVFISVLTUHSSFLEERKKALELLEETA MKTPLVFISVLTUHSSFLEERKKALELLEETA MKTPLVFISVLTUHSSFLEERKKALELLEETA MKTPLVFISVLTUHSSFLEERKKALELLEETA	VENAETLQAEDAVKEEARG VENAETLQAEDAVKEEARG LDAEPYQAEVAEEVEARA LDAEPYQAEVAEEVEARA LDAEPYQAEVAEEVEARA LDAEPYQAEVAEEEARA LDAEPYQAEVAVEEEARA LDAEPYQAEVAVEEEARA LDAEPYQAEVAVEEEARA LDAEPYQAEVAVEEEARA LDAEPYQAEVAVEEEARA LDAEPYQAEVAVEEEARA LDAEPYQAEVAVEEEARA LDAEPYQAEVAVEEEARA LDAEPYQAEVAVEEEARA LDAEPYQAEVAVEEEARA LDADEPYQAEVAVEEEARA LDADEPYQAEVAVEEEARA LDADEPYQAEVAVEEEARA LDADEPYQAEVAVEEEARA LDADPYQAEVAVEEEARA LDADPYQAEVAVEEEARA LDADPYQAEVAVEEEARA LDADPYQAEVAVEEEARA LDADPYQAEVAVEEEARA LDADPYQAEVAVEEEARA LDADPYQAEVAVEEEARA LDADPYQAEVAVEEEARA LDADPYQAEVAVEEEARA LDADPYQAEVAVEEEARA LDADPYQAEVAVEEEARA LDADPYQAEVAVEEEARA LDADPYQAEVAVEEEARA LDADPYQAEVAVEEEARA LDADPYQAEVAVEEEARA	THE GOK OGSI THE GOK OSI THE GOS VISI VER GOS VISI VER GOS VISI VER GOS VISI VER GOS VISI VER GOS NISI VER GOS NISI VER GOS NISI VER GOS SIT VER GOS S	DDC ac ADWW DDC CA ADWW DDC CA ADWW DDC CA GOW DDC	DRINFWGT VAG BRNIFGT VAG BRNIFGT VAG HONFRST VAG HONFRST VAG HONIWGT VAG HONIWGT VAG HONIWGT VAG HONIWGT VAG HONIWGT VAG HONIWGT VAG HONFYT VAG	TINN FER TARD FDI TARD FDI TARD FDI TARD FDI TARD FDI TARD FDI TARD FDI TARD FDI TARD FDI TARN FDI TAR	QKT, NGKPI QKN, AVKPI QKN, AVKPI QKN, AVKPI QKN, AVKPI QKN, AVKPI QKN, AVKPI QKN, AVKPI QKN, AVKPI QKN, KVKPI QKN, KVKPI	KKCTRPOON KKCTSSON KKCTSSON KKCTSSON KKCTSSON KKCTSSON KKCTSSON KKCTSSON KKCTSSON KKCTSSON KKCTSSON KKCTHSON KKCTHSON KKCTHSON KKCTHSON KKCTHSON	RNQG RNQG RNQG RNQG RNQG RNQG RNQG RNQG	113 72 113 70 113 99 113 90 113 91 113 94 113 95 113 92 113 92 113 92 113 85 104 89 113 88 113 88 113 88 113 88 113 88 113 88 113 88 113 88 113 88 113 88 113 88 113 88 113 88 113 88 113 88
BR53458 BR53459 SR53459 SR53459 SR53459 SR53459 Y777637 SR53458 Y777637 SR77663 Y777633 SR777633 Y777624 SR777632 Y777625 SR777632 Y777626 SR777630 BR777609 F777630 BR777691 F7777631 Y777781 SR53496 Y777631 SR53496 Y777641 F777641	MKTLLVF ISVLYLAHSFSLEDEKEALELLEQLS MKTLLVF ISVLYLAHSFSLEDEKEALELLEQLS MKTLLVF ISVLYLHSSSLEDEKEALELLEQLA MKTLLVF ISVLYLVHSSSLEARKALELLEETA MKTLLVF ISVLYLVHSSSLEARKALELLEETA MKTLLVF ISVLYLVHSSSLEARKALELLEETA MKTLLVF ISVLYLVHSSSLEARKALELLEETA MKTLLVF ISVLYLVHSSSLEARKALELLEETA MKTFLVF ISVLYLVHSSTLEARKALELLEETA MKTFLVF ISVLYLVHSSTLEARKALELLEETA MKTFLVF ISVLYLVHSSTLEARKALELLEETA MKTFLVF ISVLYLVHSSTLEARKALELLEETA MKTFLVF ISVLYLVHSSTLEARKALELLEETA MKTFLVF ISVLYLVHSSTLEARKALELLEETA MKTFLVF ISVLYLVHSSTLEERKALELLEETA MKTFLVF ISVLYLVHSTLEEVRADOSSE	VENAETLQAEDAVKEEARG VENAETLQAEDAVKEEARG LDAEPYQAEVAEEVEARA LDAEPYQAEVAEEVEARA LDAEPYQAEVAEEVEARA LDAEPYQAEVAEEEARA LDAEPYQAEVAVEEEARA LDAEPYQAEVAVEEEARA LDAEPYQAEVAVEEEARA LDAEPYQAEVAVEEEARA LDAEPYQAEVAVEEEARA LDAEPYQAEVAVEEEARA LDAEPYQAEVAVEEEARA LDAEPYQAEVAVEEEARA LDAEPYQAEVAVEEEARA LDAEPYQAEVAVEEEARA LDADEPYQAEVAVEEEARA LDADEPYQAEVAVEEEARA LDADEPYQAEVAVEEEARA LDADEPYQAEVAVEEEARA LDADPYQAEVAVEEEARA LDADPYQAEVAVEEEARA LDADPYQAEVAVEEEARA LDADPYQAEVAVEEEARA LDADPYQAEVAVEEEARA LDADPYQAEVAVEEEARA LDADPYQAEVAVEEEARA LDADPYQAEVAVEEEARA LDADPYQAEVAVEEEARA LDADPYQAEVAVEEEARA LDADPYQAEVAVEEEARA LDADPYQAEVAVEEEARA LDADPYQAEVAVEEEARA LDADPYQAEVAVEEEARA LDADPYQAEVAVEEEARA	THE GOK OGSI THE GOK OSI THE GOS VISI VER GOS VISI VER GOS VISI VER GOS VISI VER GOS VISI VER GOS NISI VER GOS NISI VER GOS NISI VER GOS SIT VER GOS S	DDC ac ADWW DDC CA ADWW DDC CA ADWW DDC CA GOW DDC	DRINFWGT VAG BRNIFGT VAG BRNIFGT VAG HONFRST VAG HONFRST VAG HONIWGT VAG HONIWGT VAG HONIWGT VAG HONIWGT VAG HONIWGT VAG HONIWGT VAG HONFYT VAG	TINN FER TARD FDP TARD FDP TARD FDP TARD FDP TARD FDP TARD FDP TARD FDP TARD FDP TARD FDP TARD FDP TARN FDP	QKI: NGKPI QKN AVKPI QKN AVKPI QKN AVKPI QKN AVKPI QKN AVKPI QKN AVKPI QKN AVKPI QKN AVKPI QKN AVKPI QKN KVKPI QKN XVKPI QKN X	KKCTRPOON KKCTSSON KKCTSSON KKCTSSON KKCTSSON KKCTSSON KKCTSSON KKCTSSON KKCTSSON KKCTSSON KKCTSSON KKCTHSON KKCTHSON KKCTHSON KKCTHSON KKCTHSON	RNQG RNQG RNQG RNQG RNQG RNQG RNQG RNQG	113 72 113 70 113 99 113 90 113 91 113 94 113 95 113 92 113 92 113 92 113 85 104 89 113 88 113 88 113 88 113 88 113 88 113 88 113 88 113 88 113 88 113 88 113 88 113 88 113 88 113 88 113 88
R53458 R53458 R53459 Y77637 Y77637 Y77664 Y77623 Y77623 Y77624 Y77633 Y77627 Y77634 Y77628 Y77631 Y776266 Y77623 Y77627 Y77630 P777630 Y77629 Y777630 Y777630 P7777631 Y777630 Y777727 Y77690 Y777727 Y777642 Y777641 Y777641 Y777641 Y777644 Y777644 Y777644 Y777644 Y777644	MITLLVFISVLYLASSSLEDEKBALELLEGI MITLLVFISVLYLASSSLEDEKBALELLEGI MITLLVFISVLYLASSSLEDEKBALELLEGI MITLLVFISVLYLVSSSLEARKALELLEGI MITLLVFISVLYLVSSSLEARKALELLEGI MITLLVFISVLYLVSSSLEARKALELLEGI MITLLVFISVLYLVSSSLEARKALELLEGI MITLLVFISVLYLVSSSLEARKALELLEGI MITLLVFISVLYLVSSSLEARKALELLEGI MITLLVFISVLYLVSSSLEARKALELLEGI MITLLVFISVLYLVSSSLEARKALELLEGI MITLLVFISVLYLVSSSLEARKALELLEGI MITLLVFISVLYLVSSSLEARKALELLEGI MITLLVFISVLYLVSSSLEARKALELLEGI MITLLVFISVLYLVSSSLEARKALELLEGI MITLLVFISVLYLVSSSLEARKALELLEGI MITLLVFISVLYLVSSSLEARKALELLEGI MITLLVFISVLYLVSSTLEGEKRALELLEGI MITLLVFISVLYLVSSTLEGEKRALELLEGI MITLLVFISVLYLVSSTLEGEKRALELLEGI MITLLVFISVLYLVSSTLEGEKRALELLEGI MITLLVFISVLYLVSSTLEGEKRALELLEGI MITLLVFISVLYLVSSTLEGEKRALELLEGI MITLVFISVLYLVSSTLEGEKRALELLEGI MITLVFISVLYLVSSTLEGEKRALELLEGI MITLVFISVLYLVSSTLEGEKRALELLEGI MITLVFISVLYLVSSTLEGEKRALELLEGI MITLFVFISVLYLVSSTLEGEKRALELLEGI MITLFVFISVLYLVSSTLEGEKRALELLEGI MITLFVFISVLYLVSSTLEGEKRALELLEGI MITLFVFISVLYLVSSTLEGEKRALELLEGI MITLFVFISVLYLVSSTLEGEKRALELLEGI MITLFVFISVLYLVSSTLEGEKRALELLEGI MITLFVFISVLYLVSSTLEGEKRALELLEGI MITLFVFISVLYLVSSTLEGEKRALELLEGI MITLFVFISVLYLVSSTLEGEKRALELLEGI MITLFVFISVLYLVSSTLEGEKRALELLEGI MITLFVFISVLYLVSSTLEGEKRALELLEGI MITLFVFISVLYLVSSTLEGEKRALELLEGI MITLFVFISVLYLVSSTLEGEKRALELLEGI MITLFVFISVLYLVSSTLEGEKRALELLEGI MITLFVFISVLYLVSSTLEGEKRALELLEGI MITLFVFISVLYLVSSTLEGEKRALELLEGI MITFFVFISVLYLVSSTLEGEKRALELLEGI MITFFVFISVLYLVSSTLEGEKRALELLEGI MITFFVFISVLYLVSSTLEGEKRALELLEGI MITFFVFISVLYLVSSTLEGEKRALELLEGI MITFFVFISVLYVSSTLEGEKRALELLEGI MITFFVFISVLILGI MITFFVFISVLING MITFFVFISVLILGI MITFFVFISVLILGI MITFFVFISVLING MITFFVFISVLILGI MITFFVFISVLILGI MITFFVFISVLILGI MITFFVFISVLILGI MITFFVFISVLILGI MITFFVFISVLILGI MITFFVFISVLILGI MITFFVFISVLILGI MITFFVFISVLILGI MITFFVFISVLILGI MITFFVFISVLILGI MITFFYFISVLILGI MITFFVFISVLILGI MITFFYFISVLILGI MITFFYFISVLILGI MITFFYFISVLILGI MITFFYFISVLILGI MITFFYFISVLILGI MITFFYFISVLILGI MITFFYFISVLILGI MITFFYFISVLILGI MITFFYFISVLILGI MITFFYFISVLILGI MITFFYFISVLILGI MITFFYFISVLILGI MITFFYFISVLILGI MITFFYFISVI MITFFYFISVLIGI MITFFYFY	VENAETLQAEDAVKEEARG VENAETLQAEDAVKEEARG LDAEPYQAEVAEEVEARA LDAEPYQAEVAEEVEARA LDAEPYQAEVAEEVEARA LDAEPYQAEVAEEEARA LDAEPYQAEVAVEEEARA LDAEPYQAEVAVEEEARA LDAEPYQAEVAVEEEARA LDAEPYQAEVAVEEEARA LDAEPYQAEVAVEEEARA LDAEPYQAEVAVEEEARA LDAEPYQAEVAVEEEARA LDAEPYQAEVAVEEEARA LDAEPYQAEVAVEEEARA LDAEPYQAEVAVEEEARA LDADEPYQAEVAVEEEARA LDADEPYQAEVAVEEEARA LDADEPYQAEVAVEEEARA LDADEPYQAEVAVEEEARA LDADPYQAEVAVEEEARA LDADPYQAEVAVEEEARA LDADPYQAEVAVEEEARA LDADPYQAEVAVEEEARA LDADPYQAEVAVEEEARA LDADPYQAEVAVEEEARA LDADPYQAEVAVEEEARA LDADPYQAEVAVEEEARA LDADPYQAEVAVEEEARA LDADPYQAEVAVEEEARA LDADPYQAEVAVEEEARA LDADPYQAEVAVEEEARA LDADPYQAEVAVEEEARA LDADPYQAEVAVEEEARA LDADPYQAEVAVEEEARA	THE GOK OGSI THE GOK OSI THE GOS VISI VER GOS VISI VER GOS VISI VER GOS VISI VER GOS VISI VER GOS NISI VER GOS NISI VER GOS NISI VER GOS SIT VER GOS S	DDC ac ADWW DDC CA ADWW DDC CA ADWW DDC CA GOW DDC	DRINFWGT VAG BRNIFGT VAG BRNIFGT VAG HONFRST VAG HONFRST VAG HONIWGT VAG HONIWGT VAG HONIWGT VAG HONIWGT VAG HONIWGT VAG HONIWGT VAG HONFYT VAG	TINN FER TARD FDF TARD FDF TARD FDF TARD FDF TARD FDF TARD FDF TARD FDF TARD FDF TARD FDF TARN FDF TARN FDF TARN FDF TARN FDF TARN FDF TARN FDF TARN FDF TARN FDF TARN FDF TAR	QKI: NGKPI QKN AKVKPI QKN AVKPI QKN AVKPI QKN AVKPI QKN AVKPI QKN AVKPI QKN AVKPI QKN AVKPI QKN KVKPI QKN	KKCTRPOON KKCTSSON KKCTSSON KKCTSSON KKCTSSON KKCTSSON KKCTSSON KKCTSSON KKCTSSON KKCTSSON KKCTSSON KKCTHSON KKCTHSON KKCTHSON KKCTHSON KKCTHSON	RNQG RNQG RNQG RNQG RNQG RNQG RNQG RNQG	113 72 113 70 113 99 113 90 113 91 113 94 113 95 113 92 113 92 113 92 113 85 104 89 113 88 113 88 113 88 113 88 113 88 113 88 113 88 113 88 113 88 113 88 113 88 113 88 113 88 113 88 113 88
R53458 R53458 R53459 Y77637 Y77637 Y77664 Y77623 Y77623 Y77624 Y77633 Y77627 Y77634 Y77628 Y77631 Y776266 Y77623 Y77627 Y77630 P777630 Y77629 Y777630 Y777630 P7777631 Y777630 Y777727 Y77690 Y777727 Y777642 Y777641 Y777641 Y777641 Y777644 Y777644 Y777644 Y777644 Y777644	MKTLLVF ISVLYLAHSFSLEDEKEALELLEQLS MKTLLVF ISVLYLAHSFSLEDEKEALELLEQLS MKTLLVF ISVLYLHSSSLEDEKEALELLEQLA MKTLLVF ISVLYLVHSSSLEARKALELLEETA MKTLLVF ISVLYLVHSSSLEARKALELLEETA MKTLLVF ISVLYLVHSSSLEARKALELLEETA MKTLLVF ISVLYLVHSSSLEARKALELLEETA MKTLLVF ISVLYLVHSSSLEARKALELLEETA MKTFLVF ISVLYLVHSSTLEARKALELLEETA MKTFLVF ISVLYLVHSSTLEARKALELLEETA MKTFLVF ISVLYLVHSSTLEARKALELLEETA MKTFLVF ISVLYLVHSSTLEARKALELLEETA MKTFLVF ISVLYLVHSSTLEARKALELLEETA MKTFLVF ISVLYLVHSSTLEARKALELLEETA MKTFLVF ISVLYLVHSSTLEERKALELLEETA MKTFLVF ISVLYLVHSTLEEVRADOSSE	VENAETLQAEDAVKEEARG VENAETLQAEDAVKEEARG LDAEPYQAEVAEEVEARA LDAEPYQAEVAEEVEARA LDAEPYQAEVAEEVEARA LDAEPYQAEVAEEEARA LDAEPYQAEVAVEEEARA FRDAEPYQAEVAVEEEARA FRDAEPYQAEVAVEEEARA FRDAEPYQAEVAVEEEARA LRDAPPQAEVAVEEEARA LRDAPPQAEVAVEEEARA LRDAPPQAEVAVEEEARA LRDAPPQAEVAVEEEARA LRDAPPQAEVAVEEEARA LRDAPPQAEVAVEEEARA LRDAPPQAEVAVEEEARA LRDAPPQAEVAVEEEARA LRDAPPQAEVAVEEEARA LRDAPPQAEVAVEEEARA LRDAPPQAEVAVEEEARA LRDAPPQAEVAVEEEARA LRDAPPQAEVAVEEEARA LRDAPPQAEVAVEEEARA LRDAPPQAEVAVEEEARA LRDAPPQAEVAVEEEARA LRDAPPQAEVAVEEEARA LRDAPPQAEVAVEEARA	THE GAN GOST THE GAN GOST THE GAS ASA WHE GAS ASA WHE GAS ASA WHE GAS ASA WHE GAS ASA WHE GAS ASA WHE GAS NET WHE GAS NET WHE GAS STI WHE GAS STA WHE GAS STI WHE GAS STI WHE GAS STA WHE	DDCCADDWI DDCCADDWI DDCCADDWI DDCCACDWI DCCACDWI DCCACDWI<	DRINFWGT VAG BRNIFGT VAG BRNIFGT VAG HONFRST VAG HONFRST VAG HONIWGT VAG HONIWGT VAG HONIWGT VAG HONIWGT VAG HONIWGT VAG HONIWGT VAG HONFYT VAG	TINN FER TARD FDF TARD FDF TARD FDF TARD FDF TARD FDF TARD FDF TARD FDF TARD FDF TARD FDF TARN FDF TARN FDF TARN FDF TARN FDF TARN FDF TARN FDF TARN FDF TARN FDF TARN FDF TAR	QKI: NGKPI QKN AKVKPI QKN AVKPI QKN AVKPI QKN AVKPI QKN AVKPI QKN AVKPI QKN AVKPI QKN AVKPI QKN KVKPI QKN	KKCTRPOON KKCTSSON KKCTSSON KKCTSSON KKCTSSON KKCTSSON KKCTSSON KKCTSSON KKCTSSON KKCTSSON KKCTSSON KKCTHSON KKCTHSON KKCTHSON KKCTHSON KKCTHSON	RNQG RNQG RNQG RNQG RNQG RNQG RNQG RNQG	113 72 113 70 113 99 113 90 113 91 113 94 113 95 113 92 113 92 113 92 113 85 104 89 113 88 113 88 113 88 113 88 113 88 113 88 113 88 113 88 113 88 113 88 113 88 113 88 113 88 113 88 113 88
BR53458 BR53459 SR53459 SR53459 SR53459 SR53459 Y777637 SR53458 Y777637 SR53458 Y77624 SR777633 Y777623 SR737634 Y777624 SR737632 Y777630 SR777630 Barlity D S777630 Y777630 SR73496 Y777723 SR3496 Y7777641 S777641 Y777644 Y777642 Y777642 Y777644 Y777642 Y777644 Y777642 Y777644 Y777642 Y777644 Y777642 Y777644 Y777642 Y777644	MITLLVFISVLYLASSSLEDEKBALELLEGI MITLLVFISVLYLASSSLEDEKBALELLEGI MITLLVFISVLYLASSSLEDEKBALELLEGI MITLLVFISVLYLVSSSLEARKALELLEGI MITLLVFISVLYLVSSSLEARKALELLEGI MITLLVFISVLYLVSSSLEARKALELLEGI MITLLVFISVLYLVSSSLEARKALELLEGI MITLLVFISVLYLVSSSLEARKALELLEGI MITLLVFISVLYLVSSSLEARKALELLEGI MITLLVFISVLYLVSSSLEARKALELLEGI MITLLVFISVLYLVSSSLEARKALELLEGI MITLLVFISVLYLVSSSLEARKALELLEGI MITLLVFISVLYLVSSSLEARKALELLEGI MITLLVFISVLYLVSSSLEARKALELLEGI MITLLVFISVLYLVSSSLEARKALELLEGI MITLLVFISVLYLVSSSLEARKALELLEGI MITLLVFISVLYLVSSSLEARKALELLEGI MITLLVFISVLYLVSSTLEGEKRALELLEGI MITLLVFISVLYLVSSTLEGEKRALELLEGI MITLLVFISVLYLVSSTLEGEKRALELLEGI MITLLVFISVLYLVSSTLEGEKRALELLEGI MITLLVFISVLYLVSSTLEGEKRALELLEGI MITLLVFISVLYLVSSTLEGEKRALELLEGI MITLVFISVLYLVSSTLEGEKRALELLEGI MITLVFISVLYLVSSTLEGEKRALELLEGI MITLVFISVLYLVSSTLEGEKRALELLEGI MITLVFISVLYLVSSTLEGEKRALELLEGI MITLFVFISVLYLVSSTLEGEKRALELLEGI MITLFVFISVLYLVSSTLEGEKRALELLEGI MITLFVFISVLYLVSSTLEGEKRALELLEGI MITLFVFISVLYLVSSTLEGEKRALELLEGI MITLFVFISVLYLVSSTLEGEKRALELLEGI MITLFVFISVLYLVSSTLEGEKRALELLEGI MITLFVFISVLYLVSSTLEGEKRALELLEGI MITLFVFISVLYLVSSTLEGEKRALELLEGI MITLFVFISVLYLVSSTLEGEKRALELLEGI MITLFVFISVLYLVSSTLEGEKRALELLEGI MITLFVFISVLYLVSSTLEGEKRALELLEGI MITLFVFISVLYLVSSTLEGEKRALELLEGI MITLFVFISVLYLVSSTLEGEKRALELLEGI MITLFVFISVLYLVSSTLEGEKRALELLEGI MITLFVFISVLYLVSSTLEGEKRALELLEGI MITLFVFISVLYLVSSTLEGEKRALELLEGI MITFFVFISVLYLVSSTLEGEKRALELLEGI MITFFVFISVLYLVSSTLEGEKRALELLEGI MITFFVFISVLYLVSSTLEGEKRALELLEGI MITFFVFISVLYLVSSTLEGEKRALELLEGI MITFFVFISVLYVSSTLEGEKRALELLEGI MITFFVFISVLILGI MITFFVFISVLING MITFFVFISVLILGI MITFFVFISVLILGI MITFFVFISVLING MITFFVFISVLILGI MITFFVFISVLILGI MITFFVFISVLILGI MITFFVFISVLILGI MITFFVFISVLILGI MITFFVFISVLILGI MITFFVFISVLILGI MITFFVFISVLILGI MITFFVFISVLILGI MITFFVFISVLILGI MITFFVFISVLILGI MITFFYFISVLILGI MITFFVFISVLILGI MITFFYFISVLILGI MITFFYFISVLILGI MITFFYFISVLILGI MITFFYFISVLILGI MITFFYFISVLILGI MITFFYFISVLILGI MITFFYFISVLILGI MITFFYFISVLILGI MITFFYFISVLILGI MITFFYFISVLILGI MITFFYFISVLILGI MITFFYFISVLILGI MITFFYFISVLILGI MITFFYFISVI MITFFYFISVLIGI MITFFYFY	VINAETLQAEDAVKEEARG VINAETLQAEDAVKEEARG LDAEPYQAEVAEUEARG LDAEPYQAEVAEUEARG LDAEPYQAEVAEUEARG LDAEPYQAEVAEUEARG LDAEPYQAEVAEUEARG LDAEPYQAEVAUEUEARG FRDAEPYQAEVAUEUEARG FRDAEPYQAEVAUEUEARG FRDAEPYQAEVAUEUEARG LDAEPYQAEVAUEUEARG LDAEPYQAEVAUEUEARG LDAEPYQAEVAUEUEARG LDAEPYQAEVAUEUEARG LDAEPYQAEVAUEUEARG LDAEPYQAEVAUEUEARG LDAEPYQAEVAUEUEARG LDAEPYQAEVAUEUEARG LDAEPYQAEVAUEUEARG LDADPYQAEVAUEUEARG LDADPYQAEVAUEUEARG LDADPYQAEVAUEUEARG LDADPYQAEVAUEUEARG LDADPYQAEVAUEUEARG LDADPYQAEVAUEUEARG LDADPYQAUAUEUEARG CTTAGLYKE DAPRLPOU FTTAGLYKE DAPRLPOU	THE GOR OSSI THE GOR OSSI THE GOR SALE VER GOR SALE VE	DDC AGDWI DDC AGDWI COM CAGDWI DDC AGDWI COM CAGDWI COM CAGDWI CO	08 NFWGT 4/67 68 N1FGT 4/67 69 N1FGT 4/67 69 N1FGT 4/67 69 N1FGT 4/67 69 N1WGT 4/067 69 N1WGT 4/067 60 NFYT 4/077 60 NFYT 4/	TINN FER TARD FDF TARD FDF TARN FDF TARN FDF TARN FDF TARN FDF TARN FDF TARN FDF TAR	QKT, NGKPI QKN, AVKPI QKN, AVKPI QKN, AVKPI QKN, AVKPI QKN, AVKPI QKN, AVKPI QKN, AVKPI QKN, AVKPI QKN, AVKPI QKN, KVKPI QKN, KVKPI	KKCTRPOON KKCTSSON KKCTSSON KKCTSSON KKCTSSON KKCTSSON KKCTSSON KKCTSSON KKCTSSON KKCTSSON KKCTSSON KKCTHSON KKCTHSON KKCTHSON KKCTHSON KKCTHSON	RNQG RNQG RNQG RNQG RNQG RNQG RNQG RNQG	113 72 113 70 113 99 113 90 113 91 113 94 113 95 113 92 113 92 113 92 113 85 104 89 113 88 113 88 113 88 113 88 113 88 113 88 113 88 113 88 113 88 113 88 113 88 113 88 113 88 113 88 113 88
R53458 R53458 R53459 Y77637 Y777637 Y77637 Y77638 Y77624 Y77624 Y77623 Y777637 Y77634 Y777624 Y77632 Y777637 Y77634 Y777627 Y77637 Y77630 Y77630 amily D Y777630 Y777630 Y777630 Y777630 Y777630 Y777631 Y777634 Y777634 Y777630 Y777634 Y777634 Y777637 Y777634 Y777638 Y777630 Y777641 Y777641 Y777642 Y777644 Y777647 Y777647 Y777647 Y777647 Y777647 Y777647	MKTLLVF ISVLYLAHSFSLEDEKEALELLEQLS MKTLLVF ISVLYLAHSFSLEDEKEALELLEQLS MKTLLVF ISVLYLAHSFSLEDEKEALELLEQLA MKTLLVF ISVLYLVHSSSLEAEKEALELLEETA MKTPLVF ISVLYLVHSSSLEAEKEALELLEETA MKTPLVF ISVLYLVHSSSLEAEKEALELLEETA MKTPLVF ISVLYLVHSSTLEEEKEALELLEETA MKTPLVF ISVLYLVHSTLEEVERADOSSE MKTPLVF ISVLYLVHSSTLEEEKEALELLEETA MKTPLVF ISVLYLVHSSTLEEEKEALELLEETA	VINAETLQAEDAVKEEARG VINAETLQAEDAVKEEARG LDAEPYQAEVAEUEARG LDAEPYQAEVAEUEARG LDAEPYQAEVAEUEARG LDAEPYQAEVAEUEARG LDAEPYQAEVAEUEARG LDAEPYQAEVAUEUEARG FRDAEPYQAEVAUEUEARG FRDAEPYQAEVAUEUEARG FRDAEPYQAEVAUEUEARG LDAEPYQAEVAUEUEARG LDAEPYQAEVAUEUEARG LDAEPYQAEVAUEUEARG LDAEPYQAEVAUEUEARG LDAEPYQAEVAUEUEARG LDAEPYQAEVAUEUEARG LDAEPYQAEVAUEUEARG LDAEPYQAEVAUEUEARG LDAEPYQAEVAUEUEARG LDADPYQAEVAUEUEARG LDADPYQAEVAUEUEARG LDADPYQAEVAUEUEARG LDADPYQAEVAUEUEARG LDADPYQAEVAUEUEARG LDADPYQAEVAUEUEARG LDADPYQAUAUEUEARG CTTAGLYKE DAPRLPOU FTTAGLYKE DAPRLPOU	THE GOR OSSI THE GOR OSSI THE GOR SALE VER GOR SALE VE	DDC AGDWI DDC AGDWI COM CAGDWI DDC AGDWI COM CAGDWI COM CAGDWI CO	08 NFWGT 4/67 68 N1FGT 4/67 69 N1FGT 4/67 69 N1FGT 4/67 69 N1FGT 4/67 69 N1WGT 4/067 69 N1WGT 4/067 60 NFYT 4/077 60 NFYT 4/	TINN FER TARD FDF TARD FDF TARN FDF TARN FDF TARN FDF TARN FDF TARN FDF TARN FDF TAR	QKL NGKPI QKN AKVKPI QKN AVKPI QKN AVKPI QKN AVKPI QKN AVKPI QKN AVKPI QKN AVKPI QKN AVKPI QKN KVKPI QKN KVKN KVKPI QKN KVKPI QKN KVKPI QKN KVKPI QKN KVKPI QKN KVKPI	KKCTRPOON KKCTSSON KKCTSSON KKCTSSON KKCTSSON KKCTSSON KKCTSSON KKCTSSON KKCTSSON KKCTSSON KKCTSSON KKCTHSON KKCTHSON KKCTHSON KKCTHSON KKCTHSON	RNQG RNQG RNQG RNQG RNQG RNQG RNQG RNQG	113 72 113 70 113 99 113 90 113 91 113 94 113 95 113 92 113 92 113 92 113 85 104 89 113 88 113 88 113 88 113 88 113 88 113 88 113 88 113 88 113 88 113 88 113 88 113 88 113 88 113 88 113 88
R53458 R53458 R53459 Y77637 Y77637 Y77664 Y77623 Y77623 Y77633 Y77633 Y77624 Y77633 Y77627 Y77630 Y77628 Y77631 Y77629 Y77630 Y77630 Y777630 Y777630 Y777630 Y777631 Y777630 Y777630 Y777640 Y7777640 Y777640 Y7777641 Y777641 Y777642 Y777643 Y777643 Y777644 Y777643 Y777643 Y777643 Y777643 Y777643 Y777643 Y777643 Y777643 Y777643 Y777643 Y777643 Y777643	MITLLVFISVLYLAHSFSLEDEKEALELLEUS MITLLVFISVLYLAHSFSLEDEKEALELLEUS MITLLVFISVLYLVHSSSLEAEKKALELLEUS MITLLVFISVLYLVHSSSLEAEKKALELLEETA MITLLVFISVLYLVHSSSLEAEKKALELLEETA MITLLVFISVLYLVHSSSLEAEKKALELLEETA MITLLVFISVLYLVHSSSLEAEKKALELLEETA MITLLVFISVLYLVHSSSLEAEKKALELLEETA MITLLVFISVLYLVHSSSLEAEKKALELLEETA MITLLVFISVLYLVHSSTLEAEKKALELLEETA MITLLVFISVLYLVHSSTLEAEKKALELLEETA MITLLVFISVLYLVHSSTLEAEKKALELLEETA MITLLVFISVLYLVHSSTLEEEKKALELLEETA MITLLVFISVLYLVHSSTLEEEKKALELLEETA MITLLVFISVLYLVHSSTLEEEKKALELLEETA MITLLVFISVLYLVHSSTLEEEKKALELLEETA MITLLVFISVLYLVHSSTLEEEKKALELLEETA MITLLVFISVLYLVHSSTLEEEKKALELLEETA MITLLVFISVLYLVHSSTLEEEKKALELLEETA MITLLVFISVLYLVHSSTLEEEKKALELLEETA MITLLVFISVLYLVHSSTLEEEKKALELLEETA MITLLVFISVLYLVHSSTLEEEKKALELLEETA MITLLVFISVLYLVHSSTLEEEKKALELLEETA MITLLVFISVLYLVHSSTLEEEKKALELLEETA MITLLVFISVLYLVHSSTLEEEKKALELLEETA MITLLVFISVLYLVHSSTLEEEKKALELLEETA MITLLFVFISVLYLVHSSTLEEEKKALELLEETA MITLLFVFISVLYLVHSSTLEEEKKALELLEETA MITLLFVFISVLYLVHSSTLEEEKKALELLEETA MITLLFVFISVLIUSSST	VENAETLQAEDAVKEEARG VENAETLQAEDAVKEEARG LDAEPVQAEVAEUEARG LDAEPVQAEVAEUEARG LDAEPVQAEVAEUEARG LDAEPVQAEVAEUEARG LDAEPVQAEVAEUEARG LDAEPVQAEVAUEUEARG FDAEPVQAEVAUEUEARG FDAEPVQAEVAUEUEARG FDAEPVQAEVAUEUEARG FDAEPVQAEVAUEUEARG FDAEPVQAEVAUEUEARG FDAEPVQAEVAUEUEARG FDAEPVQAEVAUEUEARG LDAEPVQAEVAUEUEARG LDAEPVQAEVAUEUEARG LDAEPVQAEVAUEUEARG LDAEPVQAEVAUEUEARG LDAEPVQAEVAUEUEARG LDAEPVQAEVAUEUEARG LDAEPVQAEVAUEUEARG LDAEPVQAEVAUEUEARG LDAEPVQAEVAUEUEARG LDAEPVQAEVAUEUEARG LDADPVQAEVAUEUEARG LDADPVQAEVAUEUEARG LDADPVQAEVAUEUEARG LDADPVQAEVAUEUEARG LDADPVQAEVAUEUEARG LDADPVQAEVAUEUEARG FTGAGLYKE DAPRLPOO FTTAGLYKE DAPRLPOO	THE GOR OSSI THE GOR OSSI THE GOR SALE VHE VHE VHE VHE VHE VHE VHE VHE VHE VHE	DDC AGDWI CDC AGDWI DDC AGDWI CDC AGDWI DDC AGDWI CDC AGDWI DDC AGDWI CDC AGDWI	DR NFWGT 4/0; BRNTFGT 4/4; BRNTFGT 4/4; BRNFFG 4/4; BRNF	TINN FER TARD FDF TARD FDF TARD FDF TARD FDF TARD FDF TARD FDF TARD FDF TARD FDF TARD FDF TARD FDF TARN FDF SULFSGK 8 SULFSGK	QKLI NGKPI QKN AKVKPI QKN AKVKPI QKN AVKPI QKN AVKPI QKN AVKPI QKN AVKPI QKN AVKPI QKN AKVKPI QKN KKVPI QKN KKVPI QKN KKVPI QKN KVKPI QKN KVFI QKN	KKCTRPOON KKCTSSON KKCTSSON KKCTSSON KKCTSSON KKCTSSON KKCTSSON KKCTSSON KKCTSSON KKCTSSON KKCTSSON KKCTHSON KKCTHSON KKCTHSON KKCTHSON KKCTHSON	RNQG RNQG RNQG RNQG RNQG RNQG RNQG RNQG	113 72 113 70 113 99 113 90 113 91 113 94 113 95 113 92 113 92 113 92 113 85 104 89 113 88 113 88 113 88 113 88 113 88 113 88 113 88 113 88 113 88 113 88 113 88 113 88 113 88 113 88 113 88
R53458 R53458 R53459 R53459 R777637 P777634 P777624 P777624 P777625 P777633 P777627 P777634 P777628 P777632 P777629 P777630 P777630 P777630 P7777631 P777630 P7777632 P777630 P7777631 P777630 P7777631 P7777641 P777644 P777644 P777645 P777643 P777643 P777643 P777643 P777643 P777649 P777643 P777649 P777643 P777649 P777643 P777649 P777649 P777649 P777649	MKTLLVF ISVLYLAHSFSLEDEKEALELLEQLS MKTLLVF ISVLYLAHSFSLEDEKEALELLEQLS MKTLLVF ISVLYLAHSFSLEDEKEALELLEQLS MKTLLVF ISVLYLVHSSSLEARKALELLEEIA MKTPLVF ISVLYLVHSSSLEARKALELLEEIA MKTPLVF ISVLYLVHSSSLEARKALELLEEIA MKTPLVF ISVLYLVHSSFLEARKALELLEEIA MKTPLVF ISVLYLVHSSFLEARKALELLEEIA MKTPLVF ISVLYLVHSSFLEERKALELLEEIA MKTPLVF ISVLYLVHSSFLEERKALELLEEIA MKTPLVF ISVLYLVHSSFLEERKALELLEEIA MKTPLVF ISVLYLVHSSFLEERKALELLEEIA MKTPLVF ISVLYLVHSSFLEERKALELLEEIA MKTPLVF ISVLYLVHSSFLEERKALELLEEIA MKTPLVF ISVLYLVHSSTLEERKALELLEEIA MKTPLVF ISVLYLVHSSTLEERKALELLEEIA MKTPLVF ISVLYLVHSTLEERKALELLEEIA <	VENAETLQAEDAVKEEARG VENAETLQAEDAVKEEARG LDAEPVQAEVAEUEARG LDAEPVQAEVAEUEARG LDAEPVQAEVAEUEARG LDAEPVQAEVAEUEARG LDAEPVQAEVAEUEARG LDAEPVQAEVAUEUEARG FDAEPVQAEVAUEUEARG FDAEPVQAEVAUEUEARG FDAEPVQAEVAUEUEARG FDAEPVQAEVAUEUEARG FDAEPVQAEVAUEUEARG FDAEPVQAEVAUEUEARG FDAEPVQAEVAUEUEARG LDAEPVQAEVAUEUEARG LDAEPVQAEVAUEUEARG LDAEPVQAEVAUEUEARG LDAEPVQAEVAUEUEARG LDAEPVQAEVAUEUEARG LDAEPVQAEVAUEUEARG LDAEPVQAEVAUEUEARG LDAEPVQAEVAUEUEARG LDAEPVQAEVAUEUEARG LDAEPVQAEVAUEUEARG LDADPVQAEVAUEUEARG LDADPVQAEVAUEUEARG LDADPVQAEVAUEUEARG LDADPVQAEVAUEUEARG LDADPVQAEVAUEUEARG LDADPVQAEVAUEUEARG FTGAGLYKE DAPRLPOO FTTAGLYKE DAPRLPOO	THE GOR OSSI THE GOR OSSI THE GOR SALE VHE VHE VHE VHE VHE VHE VHE VHE VHE VHE	DDC AGDWI CDC AGDWI DDC AGDWI CDC AGDWI DDC AGDWI CDC AGDWI DDC AGDWI CDC AGDWI	DR NFWGT 4/0; BRNTFGT 4/4; BRNTFGT 4/4; BRNFFG 4/4; BRNF	TINN FER TARD FDF TARD FDF TARD FDF TARD FDF TARD FDF TARD FDF TARD FDF TARD FDF TARD FDF TARD FDF TARN FDF SULFSGK 8 SULFSGK	QKLI NGKPI QKN AKVKPI QKN AKVKPI QKN AVKPI QKN AVKPI QKN AVKPI QKN AVKPI QKN AVKPI QKN AKVKPI QKN KKVPI QKN KKVPI QKN KKVPI QKN KVKPI QKN KVFI QKN	KKCTRPOON KKCTSSON KKCTSSON KKCTSSON KKCTSSON KKCTSSON KKCTSSON KKCTSSON KKCTSSON KKCTSSON KKCTSSON KKCTHSON KKCTHSON KKCTHSON KKCTHSON KKCTHSON	RNQG RNQG RNQG RNQG RNQG RNQG RNQG RNQG	113 72 113 70 113 99 113 90 113 91 113 94 113 95 113 92 113 92 113 92 113 85 104 89 113 88 113 88 113 88 113 88 113 88 113 88 113 88 113 88 113 88 113 88 113 88 113 88 113 88 113 88 113 88
R53458 R53458 R53459 R53459 R53459 R53459 R53459 R53458 R77763 R777638 R777632 R777633 R777623 R777624 R777627 R777626 R777627 R777627 R777627 R777627 R777641 R7777643 R777644 R7777644 R777644 R777644 R777644 R777644 R777645 R777645 R777644 R777645 R7776467 R7776467 R7776467 R7776467 R7776467 R777645 R7777645 R777645 R7777645 R7777645 R7777645 R7777645 R7777645	MITLLVFISVLYLARSESLEDEKBALELLEGIS MITLLVFISVLYLARSESLEDEKBALELLEGIS MITLLVFISVLYLARSESLEDEKBALELLEGIS MITLLVFISVLYLVRSESLEARKALELLEETA MITLLVFISVLYLVRSESLEARKALELLEETA MITLLVFISVLYLVRSESLEARKALELLEETA MITLLVFISVLYLVRSESLEARKALELLEETA MITLLVFISVLYLVRSESLEARKALELLEETA MITLLVFISVLYLVRSESLEARKALELLEETA MITLLVFISVLYLVRSESLEARKALELLEETA MITLLVFISVLYLVRSESLEARKALELLEETA MITLLVFISVLYLVRSESLEARKALELLEETA MITLLVFISVLYLVRSESLEARKALELLEETA MITLLVFISVLYLVRSESLEARKALELLEETA MITLLVFISVLYLVRSESLEARKALELLEETA MITLLVFISVLYLVRSETLEERKALELLEETA MITLLVFISVLYLVRSETLEERKALELLEETA MITLLVFISVLYLVRSETLEERKALELLEETA MITLLVFISVLYLVRSETLEERKALELLEETA MITLLVFISVLYLVRSETLEERKALELLEETA MITLLVFISVLYLVRSETLEERKALELLEETA MITLLVFISVLYLVRSETLEERKALELLEETA MITLLVFISVLYLVRSETLEERKALELLEETA MITLLVFISVLYLVRSETLEERKALELLEETA MITLLVFISVLYLVRSETLEERKALELLEETA MITLLVFISVLYLVRSETLEERKALELLEETA MITLLEFVFISVLILVRSETLEERKALELLEETA MITLLFVFISVLILURSETLEERKALELLEETA MITLLFVFISVLILURSETLEERKALELLEETA MITLLFVFISVLILURSETLEERKALELLEETA	VENAETLQAEDAVKEEARG VENAETLQAEDAVKEEARG LDAEPVQAEVAEUEARG LDAEPVQAEVAEUEARG LDAEPVQAEVAEUEARG LDAEPVQAEVAEUEARG LDAEPVQAEVAEUEARG LDAEPVQAEVAUEUEARG FDAEPVQAEVAUEUEARG FDAEPVQAEVAUEUEARG FDAEPVQAEVAUEUEARG FDAEPVQAEVAUEUEARG FDAEPVQAEVAUEUEARG FDAEPVQAEVAUEUEARG FDAEPVQAEVAUEUEARG LDAEPVQAEVAUEUEARG LDAEPVQAEVAUEUEARG LDAEPVQAEVAUEUEARG LDAEPVQAEVAUEUEARG LDAEPVQAEVAUEUEARG LDAEPVQAEVAUEUEARG LDAEPVQAEVAUEUEARG LDAEPVQAEVAUEUEARG LDAEPVQAEVAUEUEARG LDAEPVQAEVAUEUEARG LDADPVQAEVAUEUEARG LDADPVQAEVAUEUEARG LDADPVQAEVAUEUEARG LDADPVQAEVAUEUEARG LDADPVQAEVAUEUEARG LDADPVQAEVAUEUEARG FTGAGLYKE DAPRLPOO FTTAGLYKE DAPRLPOO	THE GOR OSSI THE GOR OSSI THE GOR SALE VHE VHE VHE VHE VHE VHE VHE VHE VHE VHE	DDC AGDWI CDC AGDWI DDC AGDWI CDC AGDWI DDC AGDWI CDC AGDWI DDC AGDWI CDC AGDWI	DR NFWGT 4/0; BRNTFGT 4/4; BRNTFGT 4/4; BRNFFG 4/4; BRNF	TINN FER TARD FDF TARD FDF TARD FDF TARD FDF TARD FDF TARD FDF TARD FDF TARD FDF TARD FDF TARD FDF TARN FDF SULFSGK 8 SULFSGK	QKLI NGKPI QKN AKVKPI QKN AKVKPI QKN AVKPI QKN AVKPI QKN AVKPI QKN AVKPI QKN AVKPI QKN AKVKPI QKN KKVPI QKN KKVPI QKN KKVPI QKN KVKPI QKN KVFI QKN	KKCTRPOON KKCTSSON KKCTSSON KKCTSSON KKCTSSON KKCTSSON KKCTSSON KKCTSSON KKCTSSON KKCTSSON KKCTSSON KKCTHSON KKCTHSON KKCTHSON KKCTHSON KKCTHSON	RNQG RNQG RNQG RNQG RNQG RNQG RNQG RNQG	113 72 113 70 113 99 113 90 113 91 113 94 113 95 113 92 113 92 113 92 113 85 104 89 113 88 113 88 113 88 113 88 113 88 113 88 113 88 113 88 113 88 113 88 113 88 113 88 113 88 113 88 113 88
BR53458 BR53459 RR53459 P777637 P777637 P77763 P777638 P777633 P777624 P777632 P777627 P777632 P777628 P777632 P777629 P777630 Barling D P7777630 P7777639 P777630 Barling D P7777639 P7777639 P7777649 P77777649 P7777649 P777644 P777644 P7776459 P777644 P777640 P777646 P777640 P777640 P777640 P777640 P777640 P777640 P777645 P777640	MITLLVF ISVLYLAHSPSLEDEKEALELLEQLS MITLLVF ISVLYLAHSPSLEDEKEALELLEQLS MITLLVF ISVLYLAHSPSLEDEKEALELLEQLA MITLLVF ISVLYLVHSSPSLEARKAALELLEETA MITLLVF ISVLYLVHSPSLEARKAALELLEETA MITLLVF ISVLYLVHSPSLEARKAALELLEETA MITLLVF ISVLYLVHSPSLEARKAALELLEETA MITLLVF ISVLYLVHSPSLEARKAALELLEETA MITLLVF ISVLYLVHSPSLEARKAALELLEETA MITLLVF ISVLYLVHSPSLEARKAALELLEETA MITLLVF ISVLYLVHSPSLEARKAALELLEETA MITLLVF ISVLYLVHSPSLEARKAALELLEETA MITLLVF ISVLYLVHSPSLEARKAALELLEETA MITLLVF ISVLYLVHSPSTEARKAALELLEETA MITLLVF ISVLYLVHSPSTEARKAALELLEETA MITLLVF ISVLYLVHSPTLEERKAALELLEETA MITLLVF ISVLYLVHSPTLEERKAALELLEETA MITLLEVF ISVLIJUHSPTLEERKAALELLEETA MITLLFVF ISVLIJUHSPTLEERKAALELLEETA MITLLFVF ISVLIJUHSPTLEERKAALELLEETA MITLLFVF ISVLIJUHSPTLEERKAALELLEETA MITLLFVF ISVLIJUHSPTLEERKAALELLEETA MITLLFVF ISVLIJUHSPTLEERKAALELLEETA MITLLFVF ISVLIJUHSPTLEERKAALELLEETA MITLLFVF ISVLIJUHSPTLEERKAALELLEETA MITLLFVF ISVLIJUHSPTLEERKAALELLEETA MITLLFVF ISVLIJUHSPTLEERKAALELLEETA	VENAETLQAEDAVKEEARG VENAETLQAEDAVKEEARG LDAEPVQAEVAEUEARG LDAEPVQAEVAEUEARG LDAEPVQAEVAEUEARG LDAEPVQAEVAEUEARG LDAEPVQAEVAEUEARG LDAEPVQAEVAUEUEARG FDAEPVQAEVAUEUEARG FDAEPVQAEVAUEUEARG FDAEPVQAEVAUEUEARG FDAEPVQAEVAUEUEARG FDAEPVQAEVAUEUEARG FDAEPVQAEVAUEUEARG FDAEPVQAEVAUEUEARG LDAEPVQAEVAUEUEARG LDAEPVQAEVAUEUEARG LDAEPVQAEVAUEUEARG LDAEPVQAEVAUEUEARG LDAEPVQAEVAUEUEARG LDAEPVQAEVAUEUEARG LDAEPVQAEVAUEUEARG LDAEPVQAEVAUEUEARG LDAEPVQAEVAUEUEARG LDAEPVQAEVAUEUEARG LDADPVQAEVAUEUEARG LDADPVQAEVAUEUEARG LDADPVQAEVAUEUEARG LDADPVQAEVAUEUEARG LDADPVQAEVAUEUEARG LDADPVQAEVAUEUEARG FTGAGLYKE DAPRLPOO FTTAGLYKE DAPRLPOO	THE GOR OSSI THE GOR OSSI THE GOR SALE VHE VHE VHE VHE VHE VHE VHE VHE VHE VHE	DDC AGDWI CDC AGDWI DDC AGDWI CDC AGDWI DDC AGDWI CDC AGDWI DDC AGDWI CDC AGDWI	DR NFWGT VAG BRNTFGT VAG BRNTFGT VAG HCNFRST VQG HCNFRST VQG HCNFRST VQG HCNTWGT VQG HCNTWGT VQG HCNTWGT VQG HCNTWGT VQG HCNTWGT VQG HCNTWGT VQG HCNTWT VQG HCNFT T VQG HCNFT	TINN FER TARD FDF TARD FDF TARD FDF TARD FDF TARD FDF TARD FDF TARD FDF TARD FDF TARD FDF TARD FDF TARN FDF SULFSGK 8 SULFSGK	QKLI NGKPI QKN AKVKPI QKN AKVKPI QKN AVKPI QKN AVKPI QKN AVKPI QKN AVKPI QKN AVKPI QKN AKVKPI QKN KKVPI QKN KKVPI QKN KKVPI QKN KVKPI QKN KVFI QKN	KKCTRPOON KKCTSSON KKCTSSON KKCTSSON KKCTSSON KKCTSSON KKCTSSON KKCTSSON KKCTSSON KKCTSSON KKCTSSON KKCTHSON KKCTHSON KKCTHSON KKCTHSON KKCTHSON	RNQG RNQG RNQG RNQG RNQG RNQG RNQG RNQG	113 72 113 70 113 99 113 90 113 91 113 94 113 95 113 92 113 92 113 92 113 85 104 89 113 88 113 88 113 88 113 88 113 88 113 88 113 88 113 88 113 88 113 88 113 88 113 88 113 88 113 88 113 88
SR53458 SR53459 777637 7777637 7777637 7777624 7777625 7777633 7777633 7777633 7777633 7777632 7777632 7777632 7777632 7777627 7777637 7777627 7777630 amily D P777649 P7777641 P7777641 P7777642 P7777642 P7777643 P777644 P7777645 P7777649 P7777646 P7777646 P7777646 P7777646	MKTLLVF ISVLYLAHSFSLEDEKBALELLEQLS MKTLLVF ISVLYLAHSFSLEDEKBALELLEQLS MKTLLVF ISVLYLVHSSSLEDEKBALELLEQLA MKTLLVF ISVLYLVHSSSLEARKALELLEETA MKTLLVF ISVLYLVHSSSLEARKALELLEETA MKTLLVF ISVLYLVHSSSLEARKALELLEETA MKTLLVF ISVLYLVHSSSLEARKALELLEETA MKTLLVF ISVLYLVHSSSLEARKALELLEETA MKTFLVF ISVLYLVHSSSLEARKALELLEETA MKTFLVF ISVLYLVHSSSLEARKALELLEETA MKTFLVF ISVLYLVHSSFLEARKALELLEETA MKTFLVF ISVLYLVHSSFLEARKALELLEETA MKTFLVF ISVLYLVHSSFLEARKALELLEETA MKTFLVF ISVLYLVHSSFLEARKALELLEETA MKTFLVF ISVLYLVHSSFLEARKALELLEETA MKTFLVF ISVLYLVHSSFLEARKALELLEETA MKTFLVF ISVLYLVHSSFLEERKALELLEETA MKTFLVF ISVLYLVHSSTLEERKALELLEETA MKTFLVF ISVLYLVH STLEERKALELLEETA MKTFLVF ISVLYLVH STLEERKALELLEETA MKTFLVF ISVLVLVH STLEERKALELEETA MKTFLVF ISVLVLVH STLEERKALELEETA MKTFLVF ISVLVLVH STLEORA STLEERKALELEETA MKTFLVF ISVLVLVH STLEORA STLEERKALELEETA MKTFLVF STLVH STLEORA STLEERKALETA	VENAETLQAEDAVKEEARG VENAETLQAEDAVKEEARG LDAEPVQAEVAEUEARG LDAEPVQAEVAEUEARG LDAEPVQAEVAEUEARG LDAEPVQAEVAEUEARG LDAEPVQAEVAEUEARG LDAEPVQAEVAUEUEARG FDAEPVQAEVAUEUEARG FDAEPVQAEVAUEUEARG FDAEPVQAEVAUEUEARG FDAEPVQAEVAUEUEARG FDAEPVQAEVAUEUEARG FDAEPVQAEVAUEUEARG FDAEPVQAEVAUEUEARG LDAEPVQAEVAUEUEARG LDAEPVQAEVAUEUEARG LDAEPVQAEVAUEUEARG LDAEPVQAEVAUEUEARG LDAEPVQAEVAUEUEARG LDAEPVQAEVAUEUEARG LDAEPVQAEVAUEUEARG LDAEPVQAEVAUEUEARG LDAEPVQAEVAUEUEARG LDAEPVQAEVAUEUEARG LDADPVQAEVAUEUEARG LDADPVQAEVAUEUEARG LDADPVQAEVAUEUEARG LDADPVQAEVAUEUEARG LDADPVQAEVAUEUEARG LDADPVQAEVAUEUEARG FTGAGLYKE DAPRLPOO FTTAGLYKE DAPRLPOO	THE GOR OSSI THE GOR OSSI THE GOR SALE VHE VHE VHE VHE VHE VHE VHE VHE VHE VHE	DDC AGDWI CDC AGDWI DDC AGDWI CDC AGDWI DDC AGDWI CDC AGDWI DDC AGDWI CDC AGDWI	DR NFWGT VAG BRNTFGT VAG BRNTFGT VAG HCNFRST VQG HCNFRST VQG HCNFRST VQG HCNTWGT VQG HCNTWGT VQG HCNTWGT VQG HCNTWGT VQG HCNTWGT VQG HCNTWGT VQG HCNTWT VQG HCNFT T VQG HCNFT	TINN FER TARD FDF TARD FDF TARD FDF TARD FDF TARD FDF TARD FDF TARD FDF TARD FDF TARD FDF TARD FDF TARN FDF SULFSGK 8 SULFSGK	QKLI NGKPI QKN AKVKPI QKN AKVKPI QKN AVKPI QKN AVKPI QKN AVKPI QKN AVKPI QKN AVKPI QKN AKVKPI QKN KKVPI QKN KKVPI QKN KKVPI QKN KVKPI QKN KVFI QKN	KKCTRPOON KKCTSSON KKCTSSON KKCTSSON KKCTSSON KKCTSSON KKCTSSON KKCTSSON KKCTSSON KKCTSSON KKCTSSON KKCTHSON KKCTHSON KKCTHSON KKCTHSON KKCTHSON	RNQG RNQG RNQG RNQG RNQG RNQG RNQG RNQG	113 72 113 70 113 99 113 90 113 91 113 94 113 95 113 92 113 92 113 92 113 85 104 89 113 88 113 88 113 88 113 88 113 88 113 88 113 88 113 88 113 88 113 88 113 88 113 88 113 88 113 88 113 88
SR53458 SR53459 777637 7777637 7777637 7777624 7777625 7777633 7777633 7777633 7777633 7777632 7777632 7777632 7777632 7777627 7777637 7777627 7777630 amily D P777649 P7777641 P7777641 P7777642 P7777642 P7777643 P777644 P7777645 P7777649 P7777646 P7777646 P7777646 P7777646	MITLLVF ISVLYLAHSPSLEDEKEALELLEQLS MITLLVF ISVLYLAHSPSLEDEKEALELLEQLS MITLLVF ISVLYLAHSPSLEDEKEALELLEQLA MITLLVF ISVLYLVHSSPSLEARKAALELLEETA MITLLVF ISVLYLVHSPSLEARKAALELLEETA MITLLVF ISVLYLVHSPSLEARKAALELLEETA MITLLVF ISVLYLVHSPSLEARKAALELLEETA MITLLVF ISVLYLVHSPSLEARKAALELLEETA MITLLVF ISVLYLVHSPSLEARKAALELLEETA MITLLVF ISVLYLVHSPSLEARKAALELLEETA MITLLVF ISVLYLVHSPSLEARKAALELLEETA MITLLVF ISVLYLVHSPSLEARKAALELLEETA MITLLVF ISVLYLVHSPSLEARKAALELLEETA MITLLVF ISVLYLVHSPSTEARKAALELLEETA MITLLVF ISVLYLVHSPSTEARKAALELLEETA MITLLVF ISVLYLVHSPTLEERKAALELLEETA MITLLVF ISVLYLVHSPTLEERKAALELLEETA MITLLEVF ISVLIJUHSPTLEERKAALELLEETA MITLLFVF ISVLIJUHSPTLEERKAALELLEETA MITLLFVF ISVLIJUHSPTLEERKAALELLEETA MITLLFVF ISVLIJUHSPTLEERKAALELLEETA MITLLFVF ISVLIJUHSPTLEERKAALELLEETA MITLLFVF ISVLIJUHSPTLEERKAALELLEETA MITLLFVF ISVLIJUHSPTLEERKAALELLEETA MITLLFVF ISVLIJUHSPTLEERKAALELLEETA MITLLFVF ISVLIJUHSPTLEERKAALELLEETA MITLLFVF ISVLIJUHSPTLEERKAALELLEETA	VENAETLQAEDAVKEEARG VENAETLQAEDAVKEEARG LDAEPVQAEVAEUEARG LDAEPVQAEVAEUEARG LDAEPVQAEVAEUEARG LDAEPVQAEVAEUEARG LDAEPVQAEVAEUEARG LDAEPVQAEVAUEUEARG FDAEPVQAEVAUEUEARG FDAEPVQAEVAUEUEARG FDAEPVQAEVAUEUEARG FDAEPVQAEVAUEUEARG FDAEPVQAEVAUEUEARG FDAEPVQAEVAUEUEARG FDAEPVQAEVAUEUEARG LDAEPVQAEVAUEUEARG LDAEPVQAEVAUEUEARG LDAEPVQAEVAUEUEARG LDAEPVQAEVAUEUEARG LDAEPVQAEVAUEUEARG LDAEPVQAEVAUEUEARG LDAEPVQAEVAUEUEARG LDAEPVQAEVAUEUEARG LDAEPVQAEVAUEUEARG LDAEPVQAEVAUEUEARG LDADPVQAEVAUEUEARG LDADPVQAEVAUEUEARG LDADPVQAEVAUEUEARG LDADPVQAEVAUEUEARG LDADPVQAEVAUEUEARG LDADPVQAEVAUEUEARG FTGAGLYKE DAPRLPOO FTTAGLYKE DAPRLPOO	THE GOR OSSI THE GOR OSSI THE GOR SALE VHE VHE VHE VHE VHE VHE VHE VHE VHE VHE	DDC AGDWI CDC AGDWI DDC AGDWI CDC AGDWI DDC AGDWI CDC AGDWI DDC AGDWI CDC AGDWI	DR NFWGT VAG BRNTFGT VAG BRNTFGT VAG HCNFRST VQG HCNFRST VQG HCNFRST VQG HCNTWGT VQG HCNTWGT VQG HCNTWGT VQG HCNTWGT VQG HCNTWGT VQG HCNTWGT VQG HCNTWT VQG HCNFT T VQG HCNFT	TINN FER TARD FDF TARD FDF TARD FDF TARD FDF TARD FDF TARD FDF TARD FDF TARD FDF TARD FDF TARD FDF TARN FDF SULFSGK 8 SULFSGK	QKLI NGKPI QKN AKVKPI QKN AKVKPI QKN AVKPI QKN AVKPI QKN AVKPI QKN AVKPI QKN AVKPI QKN AKVKPI QKN KKVPI QKN KKVPI QKN KKVPI QKN KVKPI QKN KVFI QKN	KKCTRPOON KKCTSSON KKCTSSON KKCTSSON KKCTSSON KKCTSSON KKCTSSON KKCTSSON KKCTSSON KKCTSSON KKCTSSON KKCTHSON KKCTHSON KKCTHSON KKCTHSON KKCTHSON	RNQG RNQG RNQG RNQG RNQG RNQG RNQG RNQG	113 72 113 70 113 99 113 90 113 91 113 94 113 95 113 92 113 92 113 92 113 85 104 89 113 88 113 88 113 88 113 88 113 88 113 88 113 88 113 88 113 88 113 88 113 88 113 88 113 88 113 88 113 88
SR53458 SR53459 777637 777667 777667 777625 777625 777623 777623 777623 777623 777623 777623 777623 777623 777629 7777629 7777629 7777629 7777629 7777629 7777629 7777629 7777649 P7777641 P777641 P777649 P777645 P777646 P777646 P777646 P777646 P777646 P777646 P777646 P777646 P777646	MKTLLVF ISVLYLAHSFSLEDEKBALELLEQLS MKTLLVF ISVLYLAHSFSLEDEKBALELLEQLS MKTLLVF ISVLYLVHSSSLEDEKBALELLEQLA MKTLLVF ISVLYLVHSSSLEARKALELLEETA MKTLLVF ISVLYLVHSSSLEARKALELLEETA MKTLLVF ISVLYLVHSSSLEARKALELLEETA MKTLLVF ISVLYLVHSSSLEARKALELLEETA MKTLLVF ISVLYLVHSSSLEARKALELLEETA MKTFLVF ISVLYLVHSSSLEARKALELLEETA MKTFLVF ISVLYLVHSSSLEARKALELLEETA MKTFLVF ISVLYLVHSSFLEARKALELLEETA MKTFLVF ISVLYLVHSSFLEARKALELLEETA MKTFLVF ISVLYLVHSSFLEARKALELLEETA MKTFLVF ISVLYLVHSSFLEARKALELLEETA MKTFLVF ISVLYLVHSSFLEARKALELLEETA MKTFLVF ISVLYLVHSSFLEARKALELLEETA MKTFLVF ISVLYLVHSSFLEERKALELLEETA MKTFLVF ISVLYLVHSSTLEERKALELLEETA MKTFLVF ISVLYLVH STLEERKALELLEETA MKTFLVF ISVLYLVH STLEERKALELLEETA MKTFLVF ISVLVLVH STLEERKALELEETA MKTFLVF ISVLVLVH STLEERKALELEETA MKTFLVF ISVLVLVH STLEORA STLEERKALELEETA MKTFLVF ISVLVLVH STLEORA STLEERKALELEETA MKTFLVF STLVH STLEORA STLEERKALETA	VENAETLQAEDAVKEEARG VENAETLQAEDAVKEEARG LDAEPVQAEVAEUEARG LDAEPVQAEVAEUEARG LDAEPVQAEVAEUEARG LDAEPVQAEVAEUEARG LDAEPVQAEVAEUEARG LDAEPVQAEVAUEUEARG FDAEPVQAEVAUEUEARG FDAEPVQAEVAUEUEARG FDAEPVQAEVAUEUEARG FDAEPVQAEVAUEUEARG FDAEPVQAEVAUEUEARG FDAEPVQAEVAUEUEARG FDAEPVQAEVAUEUEARG LDAEPVQAEVAUEUEARG LDAEPVQAEVAUEUEARG LDAEPVQAEVAUEUEARG LDAEPVQAEVAUEUEARG LDAEPVQAEVAUEUEARG LDAEPVQAEVAUEUEARG LDAEPVQAEVAUEUEARG LDAEPVQAEVAUEUEARG LDAEPVQAEVAUEUEARG LDAEPVQAEVAUEUEARG LDADPVQAEVAUEUEARG LDADPVQAEVAUEUEARG LDADPVQAEVAUEUEARG LDADPVQAEVAUEUEARG LDADPVQAEVAUEUEARG LDADPVQAEVAUEUEARG FTGAGLYKE DAPRLPOO FTTAGLYKE DAPRLPOO	THE GOR OSSI THE GOR OSSI THE GOR SALE VHE VHE VHE VHE VHE VHE VHE VHE VHE VHE	DDC AGDWI CDC AGDWI DDC AGDWI CDC AGDWI DDC AGDWI CDC AGDWI DDC AGDWI CDC AGDWI	DR NFWGT VAG BRNTFGT VAG BRNTFGT VAG HCNFRST VQG HCNFRST VQG HCNFRST VQG HCNTWGT VQG HCNTWGT VQG HCNTWGT VQG HCNTWGT VQG HCNTWGT VQG HCNTWGT VQG HCNTWT VQG HCNFT T VQG HCNFT	TINN FER TARD FDF TARD FDF TARD FDF TARD FDF TARD FDF TARD FDF TARD FDF TARD FDF TARD FDF TARD FDF TARN FDF SULFSGK 8 SULFSGK	QKLI NGKPI QKN AKVKPI QKN AKVKPI QKN AVKPI QKN AVKPI QKN AVKPI QKN AVKPI QKN AVKPI QKN AKVKPI QKN KKVPI QKN KKVPI QKN KKVPI QKN KVKPI QKN KVFI QKN	KKCTRPOON KKCTSSON KKCTSSON KKCTSSON KKCTSSON KKCTSSON KKCTSSON KKCTSSON KKCTSSON KKCTSSON KKCTSSON KKCTHSON KKCTHSON KKCTHSON KKCTHSON KKCTHSON	RNQG RNQG RNQG RNQG RNQG RNQG RNQG RNQG	113 72 113 70 113 99 113 90 113 91 113 94 113 95 113 92 113 92 113 92 113 85 104 89 113 88 113 88 113 88 113 88 113 88 113 88 113 88 113 88 113 88 113 88 113 88 113 88 113 88 113 88 113 88
SR53458 SR53459 777637 777667 777667 777625 777625 777623 777623 777623 777623 777623 777623 777623 7777623 7777629 7777629 7777629 7777629 7777629 7777629 7777629 7777629 7777629 7777629 7777649 7777641 97777641 97777641 97777641 97777649 9777645 97777649 97777649 97777649 97777649 97777649 97777649 97777649 97777649 97777649 97777649 97777649 97777649 97777649 97777649 97777649 97777649	MITLLVF1SVLVLAHSFSLEDEKBALELLEQLS MITLLVF1SVLVLAHSFSLEDEKBALELLEQLS MITLLVF1SVLVLAHSFSLEDEKBALELLEQLA MITLLVF1SVLVLVHSSLEARKRALELLEETA MITLLVF1SVLVLVHSSLEARKRALELLEETA MITLLVF1SVLVLVHSSLEARKRALELLEETA MITLLVF1SVLVLVHSSLEARKRALELLEETA MITLLVF1SVLVLVHSSLEARKRALELLEETA MITLLVF1SVLVLVHSSLEARKRALELLEETA MITLLVF1SVLVLVHSSLEARKRALELLEETA MITLLVF1SVLVLVHSSLEARKRALELLEETA MITLLVF1SVLVLVHSSLEARKRALELLEETA MITLLVF1SVLVLVHSSLEARKRALELLEETA MITLLVF1SVLVLVHSSLEARKRALELLEETA MITLLVF1SVLVLVHSSTLEERKRALELLEETA MITLLVF1SVLVLVHSSTLEERKRALELLEETA MITLLVF1SVLVLVHSSTLEERKRALELLEETA MITLLVF1SVLVLVHSSTLEERKRALELLEETA MITLLVF1SVLVLVHSSTLEERKRALELLEETA MITLLVF1SVLVLVHSSTLEERKRALELLEETA MITLLVF1SVLVLVHSSTLEERKRALELLEETA MITLLVF1SVLVLVHSSTLEERKRALELLEETA MITLFVF1SVLVLVHSSTLEERKRALELLEETA MITLFVF1SVLVLVHSSTLEERKRALELLEETA MITLFVF1SVLVLVHSSTLEERKRALELLEETA MITLFVF1SVLVLVHSSTLEERKRALELLEETA MITLFVF1SVLULUSSTLEERKRALELLEETA MITLFVF1SVLULUSSTLEERKRALELLEETA MITLFVF1SVLULUSSTLEERKRALELLEETA MITLFVF1SVLULUSSTLEERKRALELLEETA MITLFVF1SVLULUSST MITLEVF1SVLULUSSTLEERKRALELLEETA MITLFVF1SVLULUSSTLEERKRALELLEETA MITLFVF1SVLULUSSTLEERKRALELLEETA MITLFVF1SVLULUSSTLEERKRALELLEETA MITLFVF1SVLULUSSTLEERKRALELLEETA MITLFVF1SVLULUSSTLEERKRALELLEETA MITLFVF1SVLULUSSTLEERKRALELLEETA MITLFVF1SVLULUSSTLEERKRALELLEETA MITLFVF1SVLULUSSTLEERKRALELLEETA MITLFVF1SVLULUSSTLEERKRALELLEETA MITLFVF1SVLULUSSTLEERKRALELLEETA MITLFVF1SVLULUSSTLEERKRALELLEETA	VENAETLQAEDAVKEEATIC VENAETLQAEDAVKEEATIC LDAEPYQAEVAEEVEATIG LDAEPYQAEVAEEVEATIG LDAEPYQAEVAEEVEATIG LDAEPYQAEVAEEVEATIG LDAEPYQAEVAVEEEATIG LDAEPYQAEVAVEEEATIG FROAEPYQAEVAVEEEATIG FROAEPYQAEVAVEEEATIG FROAEPYQAEVAVEEEATIG FROAEPYQAEVAVEEEATIG LDAEPYQAEVAVEEEATIG FROAEPYQAEVAVEEEATIG LDAEPYQAEVAVEEEATIG LDAEPYQAEVAVEEEATIG LDAEPYQAEVAVEEEATIG LDAEPYQAEVAVEEEATIG LDAEPYQAEVAVEEEATIG LDAEPYQAEVAVEEEATIG LDAEPYQAEVAVEEEATIG LDAEPYQAEVAVEEEATIG LDAEPYQAEVAVEEEATIG LDAEPYQAEVAVEEEATIG LDAEPYQAEVAVEEEATIG FDAEPYQAEVAVEEEATIG FDAGLYKE DAPRLPG RTFAGLYKE SK-TVNG RFFAGLSKE SK-TVNG RFFAGLSK	THE GON OSSI THE GON OSSI THE GON OSS VER GON OSSI VER	DDCCADDWI DDCCADDWI DDCCADDWI DDCCADWI DDCCAGDWI DDCAGDWI DDCAGDWI DCCAGDWI	DR NFWGT VAG BENIFGT VAG BENIFGT VAG HONFRST VQG HONFRST VQG HONIWGT VQG HONIWGT VQG HONIWGT VQG HONIWGT VQG HONIWGT VQG HONIWGT VQG HONFYT VQG KKTSE-IIS CKKTSE-IIS CKKTSE-IIS CKKTSE-IIS CKKTSE-IIS CKKTSE-IIS CKKTSE-IIS CKKTSE-IIS CKKTSE-IIS CKKTSE-IIS CKKTSE-IIS CKKTSE-IIS CKKTSE-IIS	TINN FER TARD FDF TARD FDF TARN FDF TARN FDF TARN FDF TARN FDF TAR	QKI: NGKPI QKN AVKPI QKN AVKPI QKN AVKPI QKN AVKPI QKN AVKPI QKN AVKPI QKN AVKPI QKN AVKPI QKN AVKPI QKN KVKPI QKN X	KKCTRPOON KKCTSSON KKCTSSON KKCTSSON KKCTSSON KKCTSSON KKCTSSON KKCTSSON KKCTSSON KKCTSSON KKCTSSON KKCTHSON KKCTHSON KKCTHSON KKCTHSON KKCTHSON	RNQG RNQG RNQG RNQG RNQG RNQG RNQG RNQG	113 72 113 70 113 99 113 90 113 91 113 94 113 95 113 92 113 92 113 92 113 85 104 89 113 88 113 88 113 88 113 88 113 88 113 88 113 88 113 88 113 88 113 88 113 88 113 88 113 88 113 88 113 88
SR53458 SR53459 777637 777667 777667 777625 777625 777623 777623 777623 777623 777623 777623 777623 7777623 7777629 7777629 7777629 7777629 7777629 7777629 7777629 7777629 7777629 7777629 7777649 7777641 97777641 97777641 97777641 97777649 9777645 97777649 97777649 97777649 97777649 97777649 97777649 97777649 97777649 97777649 97777649 97777649 97777649 97777649 97777649 97777649 97777649	MITLLVF1SVLVLAHSFSLEDEKBALELLEQLS MITLLVF1SVLVLAHSFSLEDEKBALELLEQLS MITLLVF1SVLVLAHSFSLEDEKBALELLEQLA MITLLVF1SVLVLVHSSLEARKRALELLEETA MITLLVF1SVLVLVHSSLEARKRALELLEETA MITLLVF1SVLVLVHSSLEARKRALELLEETA MITLLVF1SVLVLVHSSLEARKRALELLEETA MITLLVF1SVLVLVHSSLEARKRALELLEETA MITLLVF1SVLVLVHSSLEARKRALELLEETA MITLLVF1SVLVLVHSSLEARKRALELLEETA MITLLVF1SVLVLVHSSLEARKRALELLEETA MITLLVF1SVLVLVHSSLEARKRALELLEETA MITLLVF1SVLVLVHSSLEARKRALELLEETA MITLLVF1SVLVLVHSSLEARKRALELLEETA MITLLVF1SVLVLVHSSTLEERKRALELLEETA MITLLVF1SVLVLVHSSTLEERKRALELLEETA MITLLVF1SVLVLVHSSTLEERKRALELLEETA MITLLVF1SVLVLVHSSTLEERKRALELLEETA MITLLVF1SVLVLVHSSTLEERKRALELLEETA MITLLVF1SVLVLVHSSTLEERKRALELLEETA MITLLVF1SVLVLVHSSTLEERKRALELLEETA MITLLVF1SVLVLVHSSTLEERKRALELLEETA MITLFVF1SVLVLVHSSTLEERKRALELLEETA MITLFVF1SVLVLVHSSTLEERKRALELLEETA MITLFVF1SVLVLVHSSTLEERKRALELLEETA MITLFVF1SVLVLVHSSTLEERKRALELLEETA MITLFVF1SVLULUSSTLEERKRALELLEETA MITLFVF1SVLULUSSTLEERKRALELLEETA MITLFVF1SVLULUSSTLEERKRALELLEETA MITLFVF1SVLULUSSTLEERKRALELLEETA MITLFVF1SVLULUSST MITLEVF1SVLULUSSTLEERKRALELLEETA MITLFVF1SVLULUSSTLEERKRALELLEETA MITLFVF1SVLULUSSTLEERKRALELLEETA MITLFVF1SVLULUSSTLEERKRALELLEETA MITLFVF1SVLULUSSTLEERKRALELLEETA MITLFVF1SVLULUSSTLEERKRALELLEETA MITLFVF1SVLULUSSTLEERKRALELLEETA MITLFVF1SVLULUSSTLEERKRALELLEETA MITLFVF1SVLULUSSTLEERKRALELLEETA MITLFVF1SVLULUSSTLEERKRALELLEETA MITLFVF1SVLULUSSTLEERKRALELLEETA MITLFVF1SVLULUSSTLEERKRALELLEETA	VENAETLQAEDAVKEEATIC VENAETLQAEDAVKEEATIC LDAEPYQAEVAEEVEATIG LDAEPYQAEVAEEVEATIG LDAEPYQAEVAEEVEATIG LDAEPYQAEVAEEVEATIG LDAEPYQAEVAVEEEATIG LDAEPYQAEVAVEEEATIG FROAEPYQAEVAVEEEATIG FROAEPYQAEVAVEEEATIG FROAEPYQAEVAVEEEATIG FROAEPYQAEVAVEEEATIG LDAEPYQAEVAVEEEATIG FROAEPYQAEVAVEEEATIG LDAEPYQAEVAVEEEATIG LDAEPYQAEVAVEEEATIG LDAEPYQAEVAVEEEATIG LDAEPYQAEVAVEEEATIG LDAEPYQAEVAVEEEATIG LDAEPYQAEVAVEEEATIG LDAEPYQAEVAVEEEATIG LDAEPYQAEVAVEEEATIG LDAEPYQAEVAVEEEATIG LDAEPYQAEVAVEEEATIG LDAEPYQAEVAVEEEATIG FDAEPYQAEVAVEEEATIG FDAGLYKE DAPRLPG RTFAGLYKE SK-TVNG RFFAGLSKE SK-TVNG RFFAGLSK	THE GON OSSI THE GON OSSI THE GON OSS VER GON OSSI VER	DDC AGDWI DDC AGDWI CDC AGDWI	DR NFWGT VAG BRNIFGT VAG BRNIFGT VAG HENFRST VQG HENFRST VQG HENFRST VQG HENFRST VQG HENFRST VQG HENFRST VQG HENFRGT VQG HENFRGT VQG HENFFT VQG	TINN FER TARD FDF TARD FDF TARN FDF TARN FDF TARN FDF TAR	QKLI NGKPI QKN AKVKPI QKN AKVKPI QKN AKVKPI QKN AKVKPI QKN AKVKPI QKN AKVKPI QKN AKVKPI QKN AKVKPI QKN KKVKPI QKN KKVFI QKN KKV	KKCTRPOON KKCTSSON KKCTSSON KKCTSSON KKCTSSON KKCTSSON KKCTSSON KKCTSSON KKCTSSON KKCTSSON KKCTSSON KKCTHSON KKCTHSON KKCTHSON KKCTHSON KKCTHSON	RNQG RNQG RNQG RNQG RNQG RNQG RNQG RNQG	113 72 113 70 113 99 113 90 113 91 113 94 113 95 113 92 113 92 113 92 113 85 104 89 113 88 113 88 113 88 113 88 113 88 113 88 113 88 113 88 113 88 113 88 113 88 113 88 113 88 113 88 113 88
SR53458 SR53459 777637 777667 777667 777625 777625 777623 777623 777623 777623 777623 777623 777623 7777623 7777629 7777629 7777629 7777629 7777629 7777629 7777629 7777629 7777629 7777629 7777649 7777641 97777641 97777641 97777641 97777649 9777645 97777649 97777649 97777649 97777649 97777649 97777649 97777649 97777649 97777649 97777649 97777649 97777649 97777649 97777649 97777649 97777649	MITLLVF1SVLVLAHSFSLEDEKBALELLEQLS MITLLVF1SVLVLAHSFSLEDEKBALELLEQLS MITLLVF1SVLVLAHSFSLEDEKBALELLEQLA MITLLVF1SVLVLVHSSLEARKRALELLEETA MITLLVF1SVLVLVHSSLEARKRALELLEETA MITLLVF1SVLVLVHSSLEARKRALELLEETA MITLLVF1SVLVLVHSSLEARKRALELLEETA MITLLVF1SVLVLVHSSLEARKRALELLEETA MITLLVF1SVLVLVHSSLEARKRALELLEETA MITLLVF1SVLVLVHSSLEARKRALELLEETA MITLLVF1SVLVLVHSSLEARKRALELLEETA MITLLVF1SVLVLVHSSLEARKRALELLEETA MITLLVF1SVLVLVHSSLEARKRALELLEETA MITLLVF1SVLVLVHSSLEARKRALELLEETA MITLLVF1SVLVLVHSSTLEERKRALELLEETA MITLLVF1SVLVLVHSSTLEERKRALELLEETA MITLLVF1SVLVLVHSSTLEERKRALELLEETA MITLLVF1SVLVLVHSSTLEERKRALELLEETA MITLLVF1SVLVLVHSSTLEERKRALELLEETA MITLLVF1SVLVLVHSSTLEERKRALELLEETA MITLLVF1SVLVLVHSSTLEERKRALELLEETA MITLLVF1SVLVLVHSSTLEERKRALELLEETA MITLFVF1SVLVLVHSSTLEERKRALELLEETA MITLFVF1SVLVLVHSSTLEERKRALELLEETA MITLFVF1SVLVLVHSSTLEERKRALELLEETA MITLFVF1SVLVLVHSSTLEERKRALELLEETA MITLFVF1SVLULUSSTLEERKRALELLEETA MITLFVF1SVLULUSSTLEERKRALELLEETA MITLFVF1SVLULUSSTLEERKRALELLEETA MITLFVF1SVLULUSSTLEERKRALELLEETA MITLFVF1SVLULUSST MITLEVF1SVLULUSSTLEERKRALELLEETA MITLFVF1SVLULUSSTLEERKRALELLEETA MITLFVF1SVLULUSSTLEERKRALELLEETA MITLFVF1SVLULUSSTLEERKRALELLEETA MITLFVF1SVLULUSSTLEERKRALELLEETA MITLFVF1SVLULUSSTLEERKRALELLEETA MITLFVF1SVLULUSSTLEERKRALELLEETA MITLFVF1SVLULUSSTLEERKRALELLEETA MITLFVF1SVLULUSSTLEERKRALELLEETA MITLFVF1SVLULUSSTLEERKRALELLEETA MITLFVF1SVLULUSSTLEERKRALELLEETA MITLFVF1SVLULUSSTLEERKRALELLEETA	VENAETLQAEDAVKEEATIC VENAETLQAEDAVKEEATIC LDAEPYQAEVAEEVEATIG LDAEPYQAEVAEEVEATIG LDAEPYQAEVAEEVEATIG LDAEPYQAEVAEEVEATIG LDAEPYQAEVAVEEEATIG LDAEPYQAEVAVEEEATIG FROAEPYQAEVAVEEEATIG FROAEPYQAEVAVEEEATIG FROAEPYQAEVAVEEEATIG FROAEPYQAEVAVEEEATIG LDAEPYQAEVAVEEEATIG FROAEPYQAEVAVEEEATIG LDAEPYQAEVAVEEEATIG LDAEPYQAEVAVEEEATIG LDAEPYQAEVAVEEEATIG LDAEPYQAEVAVEEEATIG LDAEPYQAEVAVEEEATIG LDAEPYQAEVAVEEEATIG LDAEPYQAEVAVEEEATIG LDAEPYQAEVAVEEEATIG LDAEPYQAEVAVEEEATIG LDAEPYQAEVAVEEEATIG LDAEPYQAEVAVEEEATIG FDAEPYQAEVAVEEEATIG FDAGLYKE DAPRLPG RTFAGLYKE SK-TVNG RFFAGLSKE SK-TVNG RFFAGLSK	THE GON OSSI THE GON OSSI THE GON OSS VER GON OSSI VER	DDC ac ADWI DDC Ac ADWI DDC AC ADWI DDC AC AGWI DDC A	DR NFWGT 4/67 BK NFWT 4	TINNEED TARDEFDE TARDEFDE TARDEFDE TARDEFDE TARDEFDE TARDEFDE TARDEFDE TARDEFDE TARDEFDE TARDEFDE TARDEFDE TARDEFDE TARNEFDE TARNEFDE TARNEFDE TARNEFDE TARNEFDE TARNEFDE TARNEFDE TARNEFDE TARNEFDE TARNEFDE TARNEFDE TARNEFDE TARNEFDE TARNEFDE SUPSGK 85 SUFSGK 85 SUFS	QKT, NGKPI QKN, AVKPI QKN, AVKPI QKN, AVKPI QKN, AVKPI QKN, AVKPI QKN, AVKPI QKN, AVKPI QKN, AVKPI QKN, KVKPI QKN, KVKPI	KKCTRPOON KKCTSSON KKCTSSON KKCTSSON KKCTSSON KKCTSSON KKCTSSON KKCTSSON KKCTSSON KKCTSSON KKCTSSON KKCTHSON KKCTHSON KKCTHSON KKCTHSON KKCTHSON	RNQG RNQG RNQG RNQG RNQG RNQG RNQG RNQG	113 72 113 70 113 99 113 90 113 91 113 94 113 95 113 92 113 92 113 92 113 85 104 89 113 88 113 88 113 88 113 88 113 88 113 88 113 88 113 88 113 88 113 88 113 88 113 88 113 88 113 88 113 88
SR53458 SR53459 777637 777667 777667 777625 777625 777623 777623 777623 777623 777623 777623 777623 7777623 7777629 7777629 7777629 7777629 7777629 7777629 7777629 7777629 7777629 7777629 7777649 7777641 97777641 97777641 97777641 97777649 9777645 97777649 97777649 97777649 97777649 97777649 97777649 97777649 97777649 97777649 97777649 97777649 97777649 97777649 97777649 97777649 97777649	MITLLVF1SVLVLAHSFSLEDEKBALELLEQLS MITLLVF1SVLVLAHSFSLEDEKBALELLEQLS MITLLVF1SVLVLAHSFSLEDEKBALELLEQLA MITLLVF1SVLVLVHSSLEARKRALELLEETA MITLLVF1SVLVLVHSSLEARKRALELLEETA MITLLVF1SVLVLVHSSLEARKRALELLEETA MITLLVF1SVLVLVHSSLEARKRALELLEETA MITLLVF1SVLVLVHSSLEARKRALELLEETA MITLLVF1SVLVLVHSSLEARKRALELLEETA MITLLVF1SVLVLVHSSLEARKRALELLEETA MITLLVF1SVLVLVHSSLEARKRALELLEETA MITLLVF1SVLVLVHSSLEARKRALELLEETA MITLLVF1SVLVLVHSSLEARKRALELLEETA MITLLVF1SVLVLVHSSLEARKRALELLEETA MITLLVF1SVLVLVHSSTLEERKRALELLEETA MITLLVF1SVLVLVHSSTLEERKRALELLEETA MITLLVF1SVLVLVHSSTLEERKRALELLEETA MITLLVF1SVLVLVHSSTLEERKRALELLEETA MITLLVF1SVLVLVHSSTLEERKRALELLEETA MITLLVF1SVLVLVHSSTLEERKRALELLEETA MITLLVF1SVLVLVHSSTLEERKRALELLEETA MITLLVF1SVLVLVHSSTLEERKRALELLEETA MITLFVF1SVLVLVHSSTLEERKRALELLEETA MITLFVF1SVLVLVHSSTLEERKRALELLEETA MITLFVF1SVLVLVHSSTLEERKRALELLEETA MITLFVF1SVLVLVHSSTLEERKRALELLEETA MITLFVF1SVLULUSSTLEERKRALELLEETA MITLFVF1SVLULUSSTLEERKRALELLEETA MITLFVF1SVLULUSSTLEERKRALELLEETA MITLFVF1SVLULUSSTLEERKRALELLEETA MITLFVF1SVLULUSST MITLEVF1SVLULUSSTLEERKRALELLEETA MITLFVF1SVLULUSSTLEERKRALELLEETA MITLFVF1SVLULUSSTLEERKRALELLEETA MITLFVF1SVLULUSSTLEERKRALELLEETA MITLFVF1SVLULUSSTLEERKRALELLEETA MITLFVF1SVLULUSSTLEERKRALELLEETA MITLFVF1SVLULUSSTLEERKRALELLEETA MITLFVF1SVLULUSSTLEERKRALELLEETA MITLFVF1SVLULUSSTLEERKRALELLEETA MITLFVF1SVLULUSSTLEERKRALELLEETA MITLFVF1SVLULUSSTLEERKRALELLEETA MITLFVF1SVLULUSSTLEERKRALELLEETA	VENAETLQAEDAVKEEATIC VENAETLQAEDAVKEEATIC LDAEPYQAEVAEEVEATIG LDAEPYQAEVAEEVEATIG LDAEPYQAEVAEEVEATIG LDAEPYQAEVAEEVEATIG LDAEPYQAEVAVEEEATIG LDAEPYQAEVAVEEEATIG FROAEPYQAEVAVEEEATIG FROAEPYQAEVAVEEEATIG FROAEPYQAEVAVEEEATIG FROAEPYQAEVAVEEEATIG LDAEPYQAEVAVEEEATIG FROAEPYQAEVAVEEEATIG LDAEPYQAEVAVEEEATIG LDAEPYQAEVAVEEEATIG LDAEPYQAEVAVEEEATIG LDAEPYQAEVAVEEEATIG LDAEPYQAEVAVEEEATIG LDAEPYQAEVAVEEEATIG LDAEPYQAEVAVEEEATIG LDAEPYQAEVAVEEEATIG LDAEPYQAEVAVEEEATIG LDAEPYQAEVAVEEEATIG LDAEPYQAEVAVEEEATIG FDAEPYQAEVAVEEEATIG FDAGLYKE DAPRLPG RTFAGLYKE SK-TVNG RFFAGLSKE SK-TVNG RFFAGLSK	THE GOR GOST THE GOR GOST THE GOS ST THE GOS ST TH	DDC AGDWI DDC AGDWI CDC AGDWI	DR NFWGT VAG BRNIFGT VAG BRNIFGT VAG HENFRST VQG HENFRST VQG HENFRST VQG HENFRST VQG HENFRST VQG HENFRST VQG HENFRGT VQG HENFRGT VQG HENFT VQG HENFFS LIAI GKRFSS LIAI GKRFSS LIAI GKRFSS LIAI GKKTSE LISG GKKTSE LISG	TINN FER TARD FDF TARD FDF TARN FDF TAR	QKLI NGKPI QKN AKVKPI QKN AKVKPI QKN AKVKPI QKN AKVKPI QKN AKVKPI QKN AKVKPI QKN AKVKPI QKN XKVKPI QKN KKVKPI QKN KKVFI QKN KK	KKCTRPOON KKCTSSON KKCTSSON KKCTSSON KKCTSSON KKCTSSON KKCTSSON KKCTSSON KKCTSSON KKCTSSON KKCTSSON KKCTHSON KKCTHSON KKCTHSON KKCTHSON KKCTHSON	RNQG RNQG RNQG RNQG RNQG RNQG RNQG RNQG	113 72 113 70 113 99 113 90 113 91 113 94 113 95 113 92 113 92 113 92 113 85 104 89 113 88 113 88 113 88 113 88 113 88 113 88 113 88 113 88 113 88 113 88 113 88 113 88 113 88 113 88 113 88
GR53458 GR53458 GR53459 7777637 7777637 7777638 7777638 7777623 7777623 7777637 7777631 7777627 777626 7777628 7777623 7777629 7777629 7777629 7777629 7777629 7777629 7777629 7777629 7777629 7777629 7777629 7777629 7777729 GR53496 7777641 7777641 7777642 7777641 7777643 7777649 7777644 7777649 7777645 7777649 7777646 7777701 7777701 7777701 7777702 GR53499 777769 777701 7777701 7777701 7777701 7777701 7777701 7777701 7777701 7777701 7777701 7777701 7777701 7777701	MKTLLVF1SVLVLARSFSLEDEKBALELEQLS MKTLLVF1SVLVLARSFSLEDEKBALELEQLS MKTLLVF1SVLVLARSFSLEDEKBALELLEQLS MKTLLVF1SVLVLARSFSLEDEKBALELLEQLA MKTLLVF1SVLVLVRSSLEARKALELLEELA MKTLLVF1SVLVLVRSSLEARKALELLEELA MKTLLVF1SVLVLVRSSLEARKALELLEELA MKTLLVF1SVLVLVRSSLEARKALELLEELA MKTLLVF1SVLVLVRSSLEARKALELLEELA MKTPLVF1SVLVLVRSSLEARKALELLEELA MKTPLVF1SVLVLVRSSTLEARKALELLEELA MKTPLVF1SVLVLVRSSTLEARKALELLEELA MKTPLVF1SVLVLVRSSTLEARKALELLEELA MKTPLVF1SVLVLVRSSTLEERKALELLEELA MKTPLVF1SVLVLVRSSTLEERKALE	VENAETLQAEDAVKEEARG VENAETLQAEDAVKEEARG LDAEPYQAEVAEEVEARG LDAEPYQAEVAEEVEARG LDAEPYQAEVAEEVEARG LDAEPYQAEVAEEVEARG LDAEPYQAEVAVEEEARG LDAEPYQAEVAVEEEARG FRDAEPYQAEVAVEEEARG FRDAEPYQAEVAVEEEARG FRDAEPYQAEVAVEEEARG FRDAEPYQAEVAVEEEARG LDAEPYQAEVAVEEEARG LDAEPYQAEVAVEEEARG LDAEPYQAEVAVEEEARG LDAEPYQAEVAVEEEARG LDAEPYQAEVAVEEEARG LDAEPYQAEVAVEEEARG LDAEPYQAEVAVEEEARG LDAEPYQAEVAVEEEARG LDAEPYQAEVAVEEEARG LDAEPYQAEVAVEEEARG LDAEPYQAEVAVEEEARG LDAEPYQAEVAVEEEARG LDAEPYQAEVAVEEEARG FDAGLYKE DAPRLPCC RTFAGLYKE DAPRLPCC RTFAGLYKE DAPRLPCC RTFAGLYKE DAPRLPCC RTFAGLYKE DAPRLPCC RTFAGLYKE DAPRLPCC RTFAGLYKE DAPRLPCC RFFAGLSKE SK-TVNCC RFFAGLSKE SK-TVNCC RFFAGLSK	THE GOR GOST THE GOR GOST THE GOS ST THE GOS ST TH	DDC AGDWI DDC AGDWI CDC AGDWI	DR NFWGT VAG BRNIFGT VAG BRNIFGT VAG HENFRST VQG HENFRST VQG HENFRST VQG HENFRST VQG HENFRST VQG HENFRST VQG HENFRGT VQG HENFRGT VQG HENFT VQG HENFFS LIAI GKRFSS LIAI GKRFSS LIAI GKRFSS LIAI GKKTSE LISG GKKTSE LISG	TINN FER TARD FDF TARD FDF TARN FDF TAR	QKLI NGKPI QKN AKVKPI QKN AKVKPI QKN AKVKPI QKN AKVKPI QKN AKVKPI QKN AKVKPI QKN AKVKPI QKN XKVKPI QKN KKVKPI QKN KKVFI QKN KK	KKCTRPOON KKCTSSON KKCTSSON KKCTSSON KKCTSSON KKCTSSON KKCTSSON KKCTSSON KKCTSSON KKCTSSON KKCTSSON KKCTHSON KKCTHSON KKCTHSON KKCTHSON KKCTHSON	RNQG RNQG RNQG RNQG RNQG RNQG RNQG RNQG	113 72 113 70 113 99 113 90 113 91 113 94 113 95 113 92 113 92 113 92 113 85 104 89 113 88 113 88 113 88 113 88 113 88 113 88 113 88 113 88 113 88 113 88 113 88 113 88 113 88 113 88 113 88
GR53458 GR53459 7777637 7777637 7777637 7777627 7777624 7777625 7777623 7777623 7777623 7777623 7777623 7777623 7777627 7777630 amily D P777626 P777627 7777630 amily D P777763 P777763 P777763 P777763 P7777641 P7777642 P7777643 P7777643 P7777645 P7777645 P7777645 P7777649 P7777640 P7777649 P777769 P7777777777	MITLLVF ISVLYLAHSPSLEDEKEALELLEUG MITLLVF ISVLYLAHSPSLEDEKEALELLEUG MITLLVF ISVLYLAHSPSLEDEKEALELLEUG MITLLVF ISVLYLVHSSPSLEARKAALELLEU MITLLVF ISVLYLVHSSPSLEARKAALELLEU MITLLVF ISVLYLVHSPSLEARKAALELLEU MITLLVF ISVLYLVHSPSLEARKAALELLEU MITLLVF ISVLYLVHSPSLEARKAALELLEU MITLLVF ISVLYLVHSPSLEARKAALELLEU MITLLVF ISVLYLVHSPSLEARKAALELLEU MITLLVF ISVLYLVHSPSLEARKAALELLEU MITLLVF ISVLYLVHSPSLEARKAALELLEU MITLLVF ISVLYLVHSPSLEARKAALELLEU MITLLVF ISVLYLVHSPSLEARKAALELLEU MITLLVF ISVLYLVHSPSTEARKAALELLEU MITLLVF ISVLYLVHSPTLEERKAALELLEU MITLLVF ISVLYLVHSPTLEERKAALELLEU MITLLFVF ISVLYLVHSPTLEERKAALELLEU MITLLVF ISVLYLVHSPTLEERKAALELLEU MITLLVF ISVLYLVHSPTLEERKAALELLEU MITLLVF ISVLYLVHSPTLEERKAALELLEU MITLLFVF ISVLYLVH ISVLYLVHSPTLEERKAALELLEU MITLLFVF ISVLYLVH ISVLYLVHSPTLEERKAALELLEU MITLLFVF ISVLYLVHSPTLEU MITLLFVF ISVLYLVH ISVLYLVHSPTLEERKAALELLEU MITLLFVF ISVLYLVH ISVLYLVH MITLLFVF ISTLLFVF ISVLYLVHSPTLEERKAALELLEU MITLLFVF ISVLYLVH MITLLFVF ISTLLFVF ISVLYLVHSPTLEERKAALELLEU MITLLFVF ISTLITTUVHALEDSSEN TELAM MITLLFVF ISTLITTUVHALEDSS	VENAETLQAEDAVKEEATG VENAETLQAEDAVKEEATG LDAEPYQAEVAEEVEATA LDAEPYQAEVAEEVEATA LDAEPYQAEVAEEVEATA LDAEPYQAEVAEEVEATA LDAEPYQAEVAVEEEATA LDAEPYQAEVAVEEEATA LDAEPYQAEVAVEEEATA LDAEPYQAEVAVEEEATA LDAEPYQAEVAVEEEATA LDAEPYQAEVAVEEEATA LDAEPYQAEVAVEEEATA LDAEPYQAEVAVEEEATA LDAEPYQAEVAVEEEATA LDAEPYQAEVAVEEEATA LCDAEPYQAEVAVEEATA LCDAEPYCAEVAVEETATA LCSCOCCOCCOCCOCCOCCOCCOCCOCCOCCOCCOCCOCCO	THE GOR GOST THE GOR GOST THE GOS ST THE GOS ST TH	DDC AGDWI DDC AGDWI CDC AGDWI	DR NFWGT VAG BRNIFGT VAG BRNIFGT VAG HENFRST VQG HENFRST VQG HENFRST VQG HENFRST VQG HENFRST VQG HENFRST VQG HENFRGT VQG HENFRGT VQG HENFT VQG HENFFS LIAI GKRFSS LIAI GKRFSS LIAI GKRFSS LIAI GKKTSE LISG GKKTSE LISG	TINN FER TARD FDF TARD FDF TARN FDF TAR	QKLI NGKPI QKN AKVKPI QKN AKVKPI QKN AKVKPI QKN AKVKPI QKN AKVKPI QKN AKVKPI QKN AKVKPI QKN XKVKPI QKN KKVKPI QKN KKVFI QKN KK	KKCTRPOON KKCTSSON KKCTSSON KKCTSSON KKCTSSON KKCTSSON KKCTSSON KKCTSSON KKCTSSON KKCTSSON KKCTSSON KKCTHSON KKCTHSON KKCTHSON KKCTHSON KKCTHSON	RNQG RNQG RNQG RNQG RNQG RNQG RNQG RNQG	113 72 113 70 113 99 113 90 113 91 113 94 113 95 113 92 113 92 113 92 113 85 104 89 113 88 113 88 113 88 113 88 113 88 113 88 113 88 113 88 113 88 113 88 113 88 113 88 113 88 113 88 113 88
GR53458 GR53459 7777637 7777637 7777637 7777627 7777624 7777625 7777623 7777623 7777623 7777623 7777623 7777623 7777627 7777630 amily D P777626 P777627 7777630 amily D P777763 P777763 P777763 P777763 P7777641 P7777642 P7777643 P7777643 P7777645 P7777645 P7777645 P7777649 P7777640 P7777649 P777769 P7777777777	MKTLLVF1SVLVLARSFSLEDEKBALELEQLS MKTLLVF1SVLVLARSFSLEDEKBALELEQLS MKTLLVF1SVLVLARSFSLEDEKBALELLEQLS MKTLLVF1SVLVLARSFSLEDEKBALELLEQLA MKTLLVF1SVLVLVRSSLEARKALELLEELA MKTLLVF1SVLVLVRSSLEARKALELLEELA MKTLLVF1SVLVLVRSSLEARKALELLEELA MKTLLVF1SVLVLVRSSLEARKALELLEELA MKTLLVF1SVLVLVRSSLEARKALELLEELA MKTPLVF1SVLVLVRSSLEARKALELLEELA MKTPLVF1SVLVLVRSSTLEARKALELLEELA MKTPLVF1SVLVLVRSSTLEARKALELLEELA MKTPLVF1SVLVLVRSSTLEARKALELLEELA MKTPLVF1SVLVLVRSSTLEERKALELLEELA MKTPLVF1SVLVLVRSSTLEERKALE	VENAETLQAEDAVKEEATG VENAETLQAEDAVKEEATG LDAEPYQAEVAEEVEATA LDAEPYQAEVAEEVEATA LDAEPYQAEVAEEVEATA LDAEPYQAEVAEEVEATA LDAEPYQAEVAVEEEATA LDAEPYQAEVAVEEEATA LDAEPYQAEVAVEEEATA LDAEPYQAEVAVEEEATA LDAEPYQAEVAVEEEATA LDAEPYQAEVAVEEEATA LDAEPYQAEVAVEEEATA LDAEPYQAEVAVEEEATA LDAEPYQAEVAVEEEATA LCDAEPYQAEVAVEETATA LCSSSSTESSCO LCSSSSTESSCO LCSSSSTESSCO LCSSSSSTESSCO LCSSSSSTESSCO LCSSSSSTESSCO LCSSS LCSSS	THE GOK OGSI THE GQS OGSI THE GQS ISI VHE GQS ISI VIII HEGD TERVERT HGD TERVERT HGD TERVERT VHE GQS TERVERT VIII HGQS TERVERT VIIII HIGD TERVERT	DDC AGDWI DDC AGDWI	DR NFWGT VAG BENTFGT VAG BENTFGT VAG HENFRST VQG HENFRST VQG HENTKRST VQG HENTKGT VQG HENTKGT VQG HENTKGT VQG HENTKGT VQG HENTKGT VQG HENTKGT VQG HENTKGT VQG HENTKGT VQG HENTKGT VQG HENKFTT VQG HENKFTT VQG HENKFTT VQG HENKFTT VQG HENKFTT VQG HENKFTT VQG HENKFTT VQG HENKFTT VQG HENKFT V	TINN FER TARD FDF TARD FDF TARN FDF TAR	QKLI NGKPI QKN AVKPI QKN KVKPI QKN KVFI QKN XX QKN XX	KKCTRPOON KKCTSSON KKCTSSON KKCTSSON KKCTSSON KKCTSSON KKCTSSON KKCTSSON KKCTSSON KKCTSSON KKCTSSON KKCTHSON KKCTHSON KKCTHSON KKCTHSON KKCTHSON	RNQG RNQG RNQG RNQG RNQG RNQG RNQG RNQG	113 72 113 70 113 99 113 90 113 91 113 94 113 92 113 92 113 92 113 92 113 85 104 89 113 88 113 88 113 88 113 88 113 88 113 88 113 88 113 88 113 88 113 88 113 88 113 88 113 88 113 88 113 88
P777703 P777703 P777728 GR53496 P777727 GR53496 P777641 P777644 P777647 P777643 P777643 P777649 P777645 P777645 P7777639 GR53499 P777702 GR53499 P777700 P777700 P777700 P777708	MKTLLVF ISVLYLAHSFSLEDEKBALELLEQLS MKTLLVF ISVLYLAHSFSLEDEKBALELLEQLS MKTLLVF ISVLYLAHSFSLEDEKBALELLEQLS MKTLLVF ISVLYLVHSSSLEARKALELLEETA MKTLLVF ISVLYLVHSSSLEARKALELLEETA MKTLLVF ISVLYLVHSSSLEARKALELLEETA MKTLLVF ISVLYLVHSSSLEARKALELLEETA MKTLLVF ISVLYLVHSSSLEARKALELLEETA MKTLLVF ISVLYLVHSSSLEARKALELLEETA MKTPLVF ISVLYLVHSSSLEARKALELLEETA MKTPLVF ISVLYLVHSSSLEARKALELLEETA MKTPLVF ISVLYLVHSSSLEARKALELLEETA MKTPLVF ISVLYLVHSSFLEARKALELLEETA MKTPLVF ISVLYLVHSSFLEARKALELLEETA MKTPLVF ISVLYLVHSSTLEERKALELLEETA	VENAETLQAEDAVKEEAAG VENAETLQAEDAVKEEAAG LDAEPYQAEVAEEVEAAG LDAEPYQAEVAEEVEAAG LDAEPYQAEVAEEVEAAG LDAEPYQAEVAEEVEAAG LDAEPYQAEVAVEEEAAG LDAEPYQAEVAVEEEAAG FNDAEPYQAEVAVEEEAAG FNDAEPYQAEVAVEEEAAG FNDAEPYQAEVAVEEEAAG FNDAEPYQAEVAVEEEAAG FNDAEPYQAEVAVEEEAAG LNDAEPYQAEVAVEEEAAG LNDAEPYQAEVAVEEEAAG LNDAEPYQAEVAVEEEAAG LNDAEPYQAEVAVEEEAAG LNDAEPYQAEVAVEEEAAG LDAEPYQAEVAVEEEAAG LDAEPYQAEVAVEEEAAG LDAEPYQAEVAVEEEAAG LDAEPYQAEVAVEEEAAG LDAEPYQAEVAVEEEAAG LDAEPYQAEVAVEEEAAG LDADEPYQAEVAVEEEAAG RDAEPYQAEVAVEEEAAG LNDAEPYQAEVAVEEEAAG LNDAEPYQAEVAVEEEAAG RDAEPYQAEVAVEEEAAG LNDAEPYQAEVAVEEEAAG RDAEPYQAEVAVEEEAAG LNDAPPQAEVAVEEEAAG RDAEPYQAEVAVEEEAAG LNDAPPQAEVAVEEEAAG RDAEPYQAEVAVEEEAAG LNDAPPQAEVAVEEEAAG RDAEPYQAEVAVEEEAAG LNDAPPQAEVAVEEEAAG RDAEPYQAEVAVEEEAAG LNDAPPQAEVAVEEEAAG RDAGJYKE DAPRLPGG RDTAGLYKE DAPRLPGG RDTAGLSKE SK-TVNG RFFAGLSKE	TIPE GON OSSI THE GOS OSSI THE GOS SAL VER GOS NESI VER GOS STI	DDC ac ADWI DDC A	DR:NFWGT WAG: DR:NFWGT WAG: DH:NFWGT WAG: DH:NFWT WAG: <td< td=""><td>TINN FER TARD FDF TARD FDF TARN FDF TARN FDF TARN FDF TARN FDF TARN FDF TARN FDF TARN FDF TARN FDF TARN FDF SWW-GK 9 SWW-GK 9 SWW</td><td>QKT, NGKPI QKN, AVKPI QKN, AVKPI QKN, AVKPI QKN, AVKPI QKN, AVKPI QKN, AVKPI QKN, AVKPI QKN, AVKPI QKN, AVKPI QKN, KVKPI QKN, KVKPI</td><td>KKCTRPOON KKCTSSON KKCTSSON KKCTSSON KKCTSSON KKCTSSON KKCTSSON KKCTSSON KKCTSSON KKCTSSON KKCTSSON KKCTHSON KKCTHSON KKCTHSON KKCTHSON KKCTHSON</td><td>RNQG RNQG RNQG RNQG RNQG RNQG RNQG RNQG</td><td>113 72 113 70 113 99 113 90 113 91 113 94 113 92 113 92 113 92 113 92 113 85 104 89 113 88 113 88 113 88 113 88 113 88 113 88 113 88 113 88 113 88 113 88 113 88 113 88 113 88 113 88 113 88</td></td<>	TINN FER TARD FDF TARD FDF TARN FDF TARN FDF TARN FDF TARN FDF TARN FDF TARN FDF TARN FDF TARN FDF TARN FDF SWW-GK 9 SWW-GK 9 SWW	QKT, NGKPI QKN, AVKPI QKN, AVKPI QKN, AVKPI QKN, AVKPI QKN, AVKPI QKN, AVKPI QKN, AVKPI QKN, AVKPI QKN, AVKPI QKN, KVKPI QKN, KVKPI	KKCTRPOON KKCTSSON KKCTSSON KKCTSSON KKCTSSON KKCTSSON KKCTSSON KKCTSSON KKCTSSON KKCTSSON KKCTSSON KKCTHSON KKCTHSON KKCTHSON KKCTHSON KKCTHSON	RNQG RNQG RNQG RNQG RNQG RNQG RNQG RNQG	113 72 113 70 113 99 113 90 113 91 113 94 113 92 113 92 113 92 113 92 113 85 104 89 113 88 113 88 113 88 113 88 113 88 113 88 113 88 113 88 113 88 113 88 113 88 113 88 113 88 113 88 113 88
GR53458 GR53458 GR53459 777637 7777637 7777637 7777638 7777638 7777623 7777633 7777627 777628 7777627 777629 7777628 777629 7777629 7777629 7777629 7777629 7777629 7777629 7777629 7777629 7777629 7777629 7777727 GR53496 7777641 1 7777641 1 7777641 1 7777641 1 7777642 1 7777643 1 7777644 1 7777645 1 7777701 1 7777702 1 7777703 1 7777649 1 777761 1 7777701 1 7777708 1 777768 1 777768 1	MITLLVF1SVLYLARSSLEDEKBALELELGI MITLLVF1SVLYLARSSLEDEKBALELELGI MITLLVF1SVLYLARSSLEDEKBALELLEGI MITLLVF1SVLYLVRSSLEARKALELLEETA MITLLVF1SVLYLVRSSLEARKALELLEETA MITLLVF1SVLYLVRSSLEARKALELLEETA MITLLVF1SVLYLVRSSLEARKALELLEETA MITLLVF1SVLYLVRSSLEARKALELLEETA MITLLVF1SVLYLVRSSLEARKALELLEETA MITLLVF1SVLYLVRSSLEARKALELLEETA MITLLVF1SVLYLVRSSLEARKALELLEETA MITLLVF1SVLYLVRSSLEARKALELLEETA MITLLVF1SVLYLVRSSLEARKALELLEETA MITLLVF1SVLYLVRSSLEARKALELLEETA MITLLVF1SVLYLVRSSLEARKALELLEETA MITLLVF1SVLYLVRSSLEARKALELLEETA MITLLVF1SVLYLVRSSLEARKALELLEETA MITLLVF1SVLYLVRSSLEARKALELLEETA MITLLVF1SVLYLVRSSLEARKALELLEETA MITLLVF1SVLYLVRSSLEERKALELLEETA MITLLVF1SVLYLVRSSLEERKALELLEETA MITLLVF1SVLYLVRSSTLEERKALELLEETA MITLLVF1SVLYLVRSSTLEERKALELLEETA MITLLVF1SVLYLVRSSTLEERKALELLEETA MITLLVF1SVLYLVRSSTLEERKALELLEETA MITLLVF1SVLYLVRSSTLEERKALELLEETA MITLLVF1SVLYLVRSSTLEERKALELLEETA MITLLVF1SVLYLVRSSTLEERKALELLEETA MITLLVF1SVLYLVRSSTLEERKALELLEETA MITLLVF1SVLYLVRSSTLEERKALELLEETA MITLLVF1SVLYLVRSSTLEERKALELLEETA MITLLVF1SVLYLVRSSTLEERKALELLEETA MITLLVF1SVLYLVRSSTLEERKALELLEETA MITLLVF1SVLYLVRSSTLEERKALELLEETA MITLLVF1SVLYLVRSSTLEERKALELLEETA MITLLVF1SVLYLVRSSTLEERKALELLEETA MITLLVF1SVLYLVRSSTLEERKALELLEETA MITLLVF1SVLYLVRSSTLEERKALELLEETA MITLLVF1SVLYLVRSSTLEERKALELLEETA MITLLVRSSTLEVSLYLVRSSTLEERKALELLEETA MITLLFVF1SVLYLVRSSTLEERKALELLEETA MITLLFVF1SVLYLVRSSTLEERKALELLEETA	VENAETLQAEDAVKEEAAG VENAETLQAEDAVKEEAAG LDAEPYQAEVAEEVEAAG LDAEPYQAEVAEEVEAAG LDAEPYQAEVAEEVEAAG LDAEPYQAEVAEEVEAAG LDAEPYQAEVAVEEEAAA LCDADPYQAEVAVEEEAAA LCDADPYQAEVAVEEAAA LCDACHYC DAPKLPCC RCTAGLYKE	TIPE GON OSSI THE GOS OSSI THE GOS SAL VER GOS NESI VER GOS STI	DDC ac ADWI DDC A	DR NFWGT VAG BENTFGT VAG BENTFGT VAG BENTFGT VAG HENFRST VQG HENFRST VQG HENTKGT VQG HENTKGT VQG HENTKGT VQG HENTKGT VQG HENTKGT VQG HENTFT VQG HENKFTT VQG HENKFT HIS KKKTSE-11S CK	TINN FER TARD FDF TARD FDF TARN FDF TARN FDF TARN FDF TARN FDF TARN FDF TARN FDF TARN FDF TARN FDF TARN FDF SWW-GK 9 SWW-GK 9 SWW	QKT, NGKPI QKN, AVKPI QKN, AVKPI QKN, AVKPI QKN, AVKPI QKN, AVKPI QKN, AVKPI QKN, AVKPI QKN, AVKPI QKN, AVKPI QKN, KVKPI QKN, KVKPI	KKCTRPOON KKCTSSON KKCTSSON KKCTSSON KKCTSSON KKCTSSON KKCTSSON KKCTSSON KKCTSSON KKCTSSON KKCTSSON KKCTHSON KKCTHSON KKCTHSON KKCTHSON KKCTHSON	RNQG RNQG RNQG RNQG RNQG RNQG RNQG RNQG	113 72 113 70 113 99 113 90 113 91 113 94 113 92 113 92 113 92 113 92 113 85 104 89 113 88 113 88 113 88 113 88 113 88 113 88 113 88 113 88 113 88 113 88 113 88 113 88 113 88 113 88 113 88
GR53458 GR53459 777637 777637 777637 777626 7777624 7777625 7777633 7777633 7777633 7777632 7777632 7777632 7777632 7777632 7777632 7777632 7777629 7777630 amily D 7777629 7777630 amily D 7777639 7777639 7777641 7777642 7777643 7777644 7777644 7777644 7777644 7777645 7777645 7777649 7777645 7777649 7777649 7777647 7777639 7777619 7777645 7777702 GR53499 7777702	MKTLLVF ISVLYLAHSFSLEDEKBALELLEQLS MKTLLVF ISVLYLAHSFSLEDEKBALELLEQLS MKTLLVF ISVLYLAHSFSLEDEKBALELLEQLA MKTLLVF ISVLYLVHSSSLEAEKRALELLEETA MKTLLVF ISVLYLVHSSSLEAEKRALELLEETA MKTLLVF ISVLYLVHSSSLEAEKRALELLEETA MKTLLVF ISVLYLVHSSSLEAEKRALELLEETA MKTLLVF ISVLYLVHSSSLEAEKRALELLEETA MKTLLVF ISVLYLVHSSSLEAEKRALELLEETA MKTPLVF ISVLYLVHSSSLEAEKRALELLEETA MKTPLVF ISVLYLVHSSSLEAEKRALELLEETA MKTPLVF ISVLYLVHSSTLEEEKRALELLEETA MKTPLVF ISVLYLVHSSTLEEERRALELLEETA MKTPLVF ISVLYLVHSSTLEEERRALELLEETA MKTPLVF ISVLYLVHSSTLEEERRALELLEETA<	VENAETLQAEDAVKEEAAG VENAETLQAEDAVKEEAAG LDAEPYQAEVAEEVEAAG LDAEPYQAEVAEEVEAAG LDAEPYQAEVAEEVEAAG LDAEPYQAEVAEEVEAA LDAEPYQAEVAVEEEAA LDAEPYQAEVAVEEEAA FRDAEPYQAEVAVEEEAA FRDAEPYQAEVAVEEEAA FRDAEPYQAEVAVEEEAA FRDAEPYQAEVAVEEEAA LDAEPYQAEVAVEEEAA LDAEPYQAEVAVEEEAA LDAEPYQAEVAVEEEAA LDAEPYQAEVAVEEEAA LDAEPYQAEVAVEEEAA LDAEPYQAEVAVEEEAA LDAEPYQAEVAVEEEAA LDAEPYQAEVAVEEEAA LDAEPYQAEVAVEEEAA LDAEPYQAEVAVEEEAA LDAEPYQAEVAVEEEAA LDAEPYQAEVAVEEEAA LDAEPYQAEVAVEEEAA LDADEPYQAEVAVEEEAA LCDAEPYQAEVAVEEEAA LCDAEPYQAEVAVEEEAA LCDAEPYQAEVAVEEEAA LCDAEPYQAEVAVEEEAA LCDAEPYQAEVAVEEEAA LCDAEPYQAEVAVEEEAA LCDAEPYQAEVAVEEEAA LCDADPYQAEVAVEEEAA LCDADPYQAEVAVEEEAA LCDADPYQAEVAVEEEAA LCDADPYQAEVAVEEEAA LCDADPYQAEVAVEEEAA LCDADPYQAEVAVEEEAA LCDADPYQAEVAVEEEAA LCDADPYQAEVAVEEEAA LCDADPYQAEVAVEEEAA LCDADPYQAEVAVEEEAA LCDADPYQAEVAVEEEAA LCDADPYQAEVAVEEEAA LCDADPYQAEVAVEEAA LCDADPYQAEVAVEEAA LCDADPYQAEVAVEEAAA LCDADPYQAEVAVEEAAA LCDADPYQAEVAVEEAAA LCDADPYQAEVAVEEAAA LCDADPYQAEVAVEEAAA LCDADPYQAEVAVEEAAA LCDADPYQAEVAVEEAAA LCDADPYQAEVAVEEAAA LCDADPYQAEVAVEEAAA LCDADPYQAEVAVEEAAA LCDADPYQAEVAVEEAAA LCDADPYQAEVAVEEAAA LCDADPYQAEVAVEEAAA LCDADPYQAEVAVEEAAA LCDACHYQAEVAVEAAA LCDACHYQAEVAVEAAA LCDACHYQAEVAVEAAAA LCDACHYQAEVAVEAAAA LCDACHYQAEVAVEAAAA LCDACHYQAEVAVEAAAAA LCDACHYQAEVAVEAAAA LCDACHYQAEVAVEAAAAAAAAAAAAAAAAAAAAAAAAAAAAAAAA	TIPE GON OSSI THE GOS OSSI THE GOS SAL VER GOS NESI VER GOS STI	DDC ac ADWI DDC A	DR NFWGT VAG BENTFGT VAG BENTFGT VAG BENTFGT VAG HENFRST VQG HENFRST VQG HENTKGT VQG HENTKGT VQG HENTKGT VQG HENTKGT VQG HENTKGT VQG HENTFT VQG HENKFTT VQG HENKFT HIS KKKTSE-11S CK	TINN FER TARD FDF TARD FDF TARN FDF TARN FDF TARN FDF TARN FDF TARN FDF TARN FDF TARN FDF TARN FDF TARN FDF SWW-GK 9 SWW-GK 9 SWW	QKT, NGKPI QKN, AVKPI QKN, AVKPI QKN, AVKPI QKN, AVKPI QKN, AVKPI QKN, AVKPI QKN, AVKPI QKN, AVKPI QKN, AVKPI QKN, KVKPI QKN, KVKPI	KKCTRPOON KKCTSSON KKCTSSON KKCTSSON KKCTSSON KKCTSSON KKCTSSON KKCTSSON KKCTSSON KKCTSSON KKCTSSON KKCTHSON KKCTHSON KKCTHSON KKCTHSON KKCTHSON	RNQG RNQG RNQG RNQG RNQG RNQG RNQG RNQG	113 72 113 70 113 99 113 90 113 91 113 94 113 92 113 92 113 92 113 92 113 85 104 89 113 88 113 88 113 88 113 88 113 88 113 88 113 88 113 88 113 88 113 88 113 88 113 88 113 88 113 88 113 88
GR53458 GR53459 P777637 P777637 P777637 P777625 P777625 P777623 P777623 P777623 P777623 P777623 P777628 P777627 P777629 P777627 P777629 P777627 P777629 P777764 P7777641 P7777641 P7777641 P7777641 P7777641 P7777641 P7777645 P7777649 P7777649 P7777649 P7777649 P7777649 P7777649 P7777649 P7777649 P7777649 P7777649 P7777649 P7777649 P7777649 P7777649 P7777649 P7777689 P777769 P7777689 P7777689 P7777689 P7777689 P7777689 P7777689 P7777689 P7777689 P7777689 P7777689 P7777689	MITLLVF1SVLYLARSSLEDEKBALELELGI MITLLVF1SVLYLARSSLEDEKBALELELGI MITLLVF1SVLYLARSSLEDEKBALELLEGI MITLLVF1SVLYLVRSSLEARKALELLEETA MITLLVF1SVLYLVRSSLEARKALELLEETA MITLLVF1SVLYLVRSSLEARKALELLEETA MITLLVF1SVLYLVRSSLEARKALELLEETA MITLLVF1SVLYLVRSSLEARKALELLEETA MITLLVF1SVLYLVRSSLEARKALELLEETA MITLLVF1SVLYLVRSSLEARKALELLEETA MITLLVF1SVLYLVRSSLEARKALELLEETA MITLLVF1SVLYLVRSSLEARKALELLEETA MITLLVF1SVLYLVRSSLEARKALELLEETA MITLLVF1SVLYLVRSSLEARKALELLEETA MITLLVF1SVLYLVRSSLEARKALELLEETA MITLLVF1SVLYLVRSSLEARKALELLEETA MITLLVF1SVLYLVRSSLEARKALELLEETA MITLLVF1SVLYLVRSSLEARKALELLEETA MITLLVF1SVLYLVRSSLEARKALELLEETA MITLLVF1SVLYLVRSSLEERKALELLEETA MITLLVF1SVLYLVRSSLEERKALELLEETA MITLLVF1SVLYLVRSSTLEERKALELLEETA MITLLVF1SVLYLVRSSTLEERKALELLEETA MITLLVF1SVLYLVRSSTLEERKALELLEETA MITLLVF1SVLYLVRSSTLEERKALELLEETA MITLLVF1SVLYLVRSSTLEERKALELLEETA MITLLVF1SVLYLVRSSTLEERKALELLEETA MITLLVF1SVLYLVRSSTLEERKALELLEETA MITLLVF1SVLYLVRSSTLEERKALELLEETA MITLLVF1SVLYLVRSSTLEERKALELLEETA MITLLVF1SVLYLVRSSTLEERKALELLEETA MITLLVF1SVLYLVRSSTLEERKALELLEETA MITLLVF1SVLYLVRSSTLEERKALELLEETA MITLLVF1SVLYLVRSSTLEERKALELLEETA MITLLVF1SVLYLVRSSTLEERKALELLEETA MITLLVF1SVLYLVRSSTLEERKALELLEETA MITLLVF1SVLYLVRSSTLEERKALELLEETA MITLLVF1SVLYLVRSSTLEERKALELLEETA MITLLVF1SVLYLVRSSTLEERKALELLEETA MITLLVRSSTLEVSLYLVRSSTLEERKALELLEETA MITLLFVF1SVLYLVRSSTLEERKALELLEETA MITLLFVF1SVLYLVRSSTLEERKALELLEETA	VENAETLQAEDAVKEEATIC VINAETLQAEDAVKEEATIC LDAEPYQAEVAEEVEATIG LDAEPYQAEVAEEVEATIG LDAEPYQAEVAEEVEATIG LDAEPYQAEVAEEVEATIG LDAEPYQAEVAVEEEATIG LDAEPYQAEVAVEEEATIG LDAEPYQAEVAVEEEATIG FRDAEPYQAEVAVEEEATIG FRDAEPYQAEVAVEEEATIG FRDAEPYQAEVAVEEEATIG LDAEPYQAEVAVEEEATIG LDAEPYQAEVAVEEEATIG LDAEPYQAEVAVEEEATIG LDAEPYQAEVAVEEEATIG LDAEPYQAEVAVEEEATIG LDAEPYQAEVAVEEEATIG LDAEPYQAEVAVEEEATIG LDAEPYQAEVAVEEEATIG LDAEPYQAEVAVEEEATIG LDAEPYQAEVAVEEEATIG LDAEPYQAEVAVEEEATIG LDAEPYQAEVAVEEEATIG LDAEPYQAEVAVEEEATIG FDAGLYKE DAPRLPCC RTFAGLYKE SK-TVNCC RFFAGLSKE SK-TVNCC RFF	TIPE GON OSSI THE GOS OSSI THE GOS SAL VER GOS NESI VER GOS STI	DDC ac ADWI DDC A	DR NFWGT VAG BENTFGT VAG BENTFGT VAG BENTFGT VAG HENFRST VQG HENFRST VQG HENTWGT VQG HENTT VQG H	TINN FER TARD FDF TARD FDF TARN FDF TARN FDF TARN FDF TARN FDF TARN FDF TARN FDF TARN FDF TARN FDF TARN FDF SWW-GK 9 SWW-GK 9 SWW	QKT, NGKPI QKN, AVKPI QKN, AVKPI QKN, AVKPI QKN, AVKPI QKN, AVKPI QKN, AVKPI QKN, AVKPI QKN, AVKPI QKN, AVKPI QKN, KVKPI QKN, KVKPI	KKCTRPOON KKCTSSON KKCTSSON KKCTSSON KKCTSSON KKCTSSON KKCTSSON KKCTSSON KKCTSSON KKCTSSON KKCTSSON KKCTHSON KKCTHSON KKCTHSON KKCTHSON KKCTHSON	RNQG RNQG RNQG RNQG RNQG RNQG RNQG RNQG	113 72 113 70 113 99 113 90 113 91 113 94 113 92 113 92 113 92 113 92 113 85 104 89 113 88 113 88 113 88 113 88 113 88 113 88 113 88 113 88 113 88 113 88 113 88 113 88 113 88 113 88 113 88

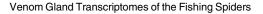


Fig 3. Multiple sequence alignment of putative toxin precursors from the cDNA library of *D. sulfurous***.** Cysteine residues are shaded in black. The signal peptides and propeptides are shown in boxes. The UniProtKB/Swiss-Prot accession numbers of the known toxins are as follows, LSTX-Q4, B6DCY1; AgorTX_A5, Q5Y4V; Purotoxin–1, P86269; Mu-2Aaga_12, Q5Y4U8; PNTx3-2, O76201. The GeneBank accession numbers of the known toxins are as follows, DMTX–60, AGR53488; DMTX–41, AGR53500; DMTX–154, AGR53458; DMTX–207, AGR53459; DMTX–3, AGR53496; DMTX–104, AGR53449.

doi:10.1371/journal.pone.0139908.g003

PLOS ONE

family exhibited high sequence identity (77%) with DMTX–41(GeneBank No, AGR53500) from *D. mizhoanus* [7]. The predicted mature peptides had 35 amino acid residues with 8 cysteines in the pattern of "-Cx₆C-CC-CxC-". The mature peptides showed 74% and 31%

Family E	Signal peptide	Propeptide		Mature p	peptide						AA lo	lentity%
KP777663	MKIVFVFISVLHLVHSISLD	EEIEAAELLGEVDPVQDSAAELLQAVGE	VKEEARSOVSLG Q	VICKDDCDCC	VNNNY	PLWGILGANSOT	CIEGDDEV	RERMGN	SRSRPOK	PNSRST RRF	G 124	100
KP777660		EEIEAAELLGEVDPVQDSAAELLQAVGE		VCKDDCDCC	VNNNVCVC	PLWGILGANSCT PLWGILGANSCT	CIEGDDEV	RERNGRO	SEVEPOK		G 124 9	
KP777661		EEIEAAELLGEVDPVQDSAAELLQAVGE		VCKDDCDCC	VNNNVCVC	PLWGTLGANSCT	CIEGDDEV	RERMGNC	SRNRPOK		G 124 9	
KP777665		EEIEAAELLGEVDPVQDSAAELLQAVGE		VCKDDCDCC	VNNNVCVC	PLWGTLCADSCT	CIECDDEV	PERMON	SRNRPQK	PNSRST RRF		
KP777654		EEIEAAELLGEVDPVQDSAAELLQAVGE		VCKDDCDCC	VININICIC	PLWGILGANSCT PLWGILGANSCT PLWGILGANSCT PLWGILGADSCT PLWGILGADSCT PLWGILGADSC PLWGILGADSCS	CIECDDEV	RERMGKC	SRNRPOK	PTSRST RRF		
KP777655				VENDEDEDEC	VINININICIU	PLWGILGADSCI	CIFGDDFVC	RERAIGNO				
		EEIEAAELLGEVDPVQDSAAELLQAVGE		VERDUCUCE	VNNNYCYC	PLWGILGADSCI	CIFGDDFVC	RERMGKC			G 124 9	
KP777635		EEIEAAELLGEVDPVQDSAAELLQAVGE		VCKDDCDCC	VNNNYCYC	PLWGILGADSCS	CIFGDDFVC	RERMGKC	SRNRPOK		G 124 9	
KP777651		EEIEAAELLGEVDPVQDSAAELLQAVGE			VNNNYCYC	PLWGILGA <mark>D</mark> SCS	CIFGDDFVC				G 124 9	
KP777650		EEIEAAELLGEVDPVQDSAAELLQAVGE		V <mark>CKDD</mark> CD <mark>C</mark> C	VNNNYCYC	PLWGILGADSCS	CIFGDDFVC		SRNR PO K		G 124 9	
KP777662		EEMEAAKLLDEEDPVQYSAAELLQAVGE				PLWGVFGVNS <mark>C</mark> T		KK RMG KC	KRNRPOK	PSSRST RRF	G 124 8	33
KP777677	MKIVFVFISVLYLVHSIPLD	EEMEAAELLDEEDPVQYSAAELLQAVGE	VKEEARSCVFPG Q	V <mark>CKDD</mark> CDCC	INNNYCHC	PLGGVLGVNSCI		KK RMG KC	KRNRPQK	PSSGST RRF	G 124 8	33
KP777675	MKIVFVFISVLYLVHSISLD	EEIEAAELLDEEDPVQYSAAELLQAVGE			INNNYCHC	PLWGVFGANSCT	CIFGDNIV	KK RMG KC	KRNRPQK	PSSRST RRF	G 124 8	36
KP777672	MKIVFVFISVLYLVHSISLD	EEIEAAELLDEEDPVQYSAAELLQAVGE	VKEEARSCVSPG Q	V <mark>CKDD</mark> CDCC	INNNYCHC	PLWGVFGANSCT	CIFGDNIV	KK RMG KC	KRNRPQK	PSSRST RRF	G 124 8	37
KP777674	MKIVFVFISVLYLVHSISLD	EEIEAAELLDEEDPVQYSAAELLQAVGE	VKEEARSCVSPG Q	VCKDDCDCC VCKDDCDCC	INNNYCHC	PLWGVFGANS <mark>C</mark> T	CIFGDNIV	KK RMG K <mark>C</mark>	KRNGPQK	PSSRST RRF	G 124 8	36
KP777673	MKIVFVFISVLYLVHSTSLD	EEIEAAELLDEEDPVQYSAAELLQAVGE	VKEEARSCVSPG Q	V <mark>CKDD</mark> CDCC	INNNYCHC	PLWGVFGANSCT	CIFGDNIV	KKRMGKC	KRNRPQK	PSSRST RRF	G 124 8	36
KP777666	MKIVFVFISVLYLVHSISLD	EEIEAAELLDEVDPVQDSAAELLQAVGE	VKEEARSCVFPG Q	V <mark>CKDD</mark> CDCC	VNNNYCHC	PFWGAFGANS <mark>C</mark> T	CIFGDNIV	KKRMGKC	KRNRPQK	PTSRST RRF	G 124 8	37
KP777667	MKIVFVFISVLYLVHSISLD	EEIEAAELLDEVDPVQDSAAELLQAVGE	VKEEARSCVSPG Q	V <mark>CKDD</mark> CDCC	VNNNYCHC	PFWGAFGANSCI	CIFGDNIV	KKRMGKC	KRNRPQK	PTSRST RRF	G 124 8	38
KP777658	MKIVFVFISVLYLVHSISLD	EEIEAAELLDEVDPVQDSAAELLQAVGE	VKEEARSCVSPG Q		VNNNYCHC	PLWGILGANS <mark>C</mark> S	CIFGDNIV	KKRMGKC	KRNRPOK	PTSRST RRF	G 124 9	90
KP777659		EEIEAAELLDEVDPVQDSAAELLQAVGE		VCK <mark>DD</mark> CDCC	VNNNYCHC	PLWGILGANSCS	CIFG <mark>D</mark> NIV	KKRMGKC	KRNRPOK	PTSRST RRF	G 124 8	39
KP777670		EEIEAAELLDEVDPVQDSAAELLQAVGE	WEELDCOUCDO O	ucuppop oc	INDATIO	DI WOTL CANCER	OTEODDIU	L'UNITATION OF	KRNRPOK	PTSRST RRF		
KP777671		EIEAAELLDEVDPVQDSAAELLQAVGE	VKEEARS VSPG Q	VCKDDCDCC	VNNNYCHC	PLWGILGANSOS	CIEGDDIV	KKRMGKC		PTSRST RRF		
KP777664		EIEAAELLDEVDPVQDSAAQLLQAVGE	VKEEARSOVSPG 0	VCKDDRDCC	VNNNYCHC	PLWGILGANSCS	CIFGDNIV	KKRMGKC		PTSRST RRE		
KP777657		EIEAAELLDEVDPVQDSAAQLLQAVGE	VKEEARS VSPG 0	VCKDDCDCC	VNNNYCHC	PLWGTLGANSOS	CIEGDNIV	KKRMGKC	KRNRPOK	PTSRST RRI		
KP777656		EIEAAELLDEVDPVQDSAAQLLQAVGE	VEEEARS VSPG 0	VCKDDCDCC	VNNNYCHC	PLWGTLGANSOS	CIEGDNIV	KKRMGKC		PTSRST RR		
KP777652		EIEAVELLDEVDPVQDSAAELLQAVG	VKEEARS VSPG 0	VCKDDCDCC	VNNNVCHC	PLWGTLGANSCT	CIEGDNIN	KKRMGKC		PTSRST RRI		
KP777653		EIE-VELLDEVDPVQDSAAELLQAVGE	VKEEARS VSPG 0	VCKDDCDCC	VVVVCHC	PLWGILGANSCT	CIEGDVIV	KKRMGKC		PTSRST RRI		
 B6DD28 		EDVDGAYLANELEPVEDINSEQYAALEP	KEEDERSCICUG O		INTATODO	-WECRVECS	CTECDVOT	LRKKGKC		PRSNLN RKI		
Family F	Signal peptide	Propeptide		ture pept		PLWGILGANSCS PLWGILGANSCS PLWGILGANSCS PLWGILGANSCS PLWGILGANSCT PLWGILGANSCT -WFGRYFCS		LINNON	AA Ide		120.	10
KP777724										,		
	KVLFVLISVFYLVHSFSLEEEKKAIE KVLFVLISVLYLVHSFSLEEENEAIE	LLDEIAVRDEEPLQAEVAVKEEARS TARGQS LHDEIAVRDEEPLQAEVAVKEEARS TARGQS	K-SDCECCDDDWDKC	CTLG-YFFCS CTLG-YFFCS CTLG-LFACS CTLGFFCS CTFGYFCS		YDKQKACSNK YDKQKTCSNK		NPRQHKRG NPRQHKRG				
		LLVDAAEGSLQAESAVKEEARACTSRGKS	K-SDCECCCHDWDSC	CTLC-LEACS		INKQKKCSNK			- 115 74			
		LLEEIAVRDAEPLQAEGAVGEEARACVHRGQS	N-NDCDCCAGDWDTC	CTLCFFCS	OVPOTARVICE	FEKQENCAVK		NKRNQG				
	KILIVSISVLYLVHSFSVPEEKEPLE	LLEEIAVRDAEPLQAEGPVGEEARACVHRVQS	N-NDCDCCVGDWDTC	CTFGYFCS	OVPGPARVCF	FEEQENCAVK		NKRNQG				
	KILFVFISAICLVHSFSQEEEKDALE	LVEEIALRHAEPLQAEVAVKEEARACKNTGES	D-NDCDCCAGEWNSC	CTLG-LFFCS	CVSGTMRDC)			NPROHENR				
	KVLFVFISAICLVHSFSQEEEKDALE	LVEEIALRHAEPLQAEVAVKEEARAGENTGES	D-NDCDCCAGEWNSC	CTLG-LFFCS	CVSGT <u>MRD</u> C)	JLKQEKCAVK	PK-VCKRPGQ	NPROHENR	P 121 66			
	KILFVFISAICLVHSFSQEEEKDALE	LVEETALRHAEPLQAEVAVKEEARACKNTGES	D-NDCDCCAGEWNSC	CTLC-LFFCS	CVSGTMR <mark>D</mark> CM				P 121 65			
	KILFVFISAICLVHSFSQEEEKDALE	LVEEIAFRHAEPLQAEVAVKEEARAGKNTGES	D-NDODCCAGEWNSC	CTLC-LFFCS	CVSGTMR <mark>D</mark> CM				P 121 65			
MITTO 21	KILFVFISAICLVHSFSQEEEKDALE	LVEEIVFRHAEPLQAEVAVKEEARAGKNTGES LVDDGALEVEEERSCVALGGE	D-NDCDCCAGEWNSC	CTFGYFCS CTLG-LFFCS CTLG-LFFCS CTLG-LFFCS CTLG-LFFCS CTLG-LFFCS CFLWGVLCCS CPLWGVLCCS	OVSGTMRDO			NPRQHENR				
KF111008	KTAVFFLCLLAVAYSTESEAEDTS KTAVFFLCLLAVAYSTENEAEDTS	LVDDGALEVEEERS VALGGE	NGNDCHCCN-MILLO	CPLNGVLGCS	CVFGDSMVCN CVFGDSMVCN	VRKRESCENPEVMDY VRKRESCENPEVMDY			- 113 37 - 113 37			
KP777669	MINVITEGELAVAISI ENEREDIS	LADDOALE ALGOL	K-SD CCDDDWDH K-SD CCDDDWDH K-SD CCGHOWDS X-ND CCGGWDT X-ND CCGGWNT D-ND CCGGEWNS D-ND CCGGEWNS D-ND CCGGEWNS D-ND CCGGEWNS NND CCGEWNS NND CCGEWNS NND CCGEWNS NND CCGEWNS NND CCGEWNS		0000000	ANNEO NA EVOLUT.	r noser sonn	0. And the	115 57			
Family G	Signal peptide	Mature peptide					AA Iden	tity%				
KP777695	MKCIIALTVLATLVLATQGK-	VISRSSDIDECVITCOSENRHIORI A	EDGRPORPNEVDH	VSTOPPOP			83 100					
KP777732	MKCIIALTVLATLVPATQGK-	YGSRSSDODEGMCCTGGSFNRHOQRLA YGSRSSDODEGMCCTGGSFNRHOQRLA YGSRSFDCDEGMCCTGGSFNRHOQGLA	EDGRECORENEVDO	VSTGCPCOF	CLICSTIN	VCOKA	83 97					
KP777696	MKCIIALTVLATLVLATQGK-	VESESEDEDEGVCCTGGSENRHCOGLA	EDGRPCORPNEYDH	VSTGCPCOF	GLIGSTIN	VCOKA	83 97					
KP777705	MKCIIALTVLATLVLATQGK-	YCSRSFDCDEGMCCTGGSFNRHCQGLA	EDGRPCORPNEYDO	VSPGCPCOF	GLIGSTIN	VCOKA	83 95					
KP777706		YCSRSSECGEGMCCTGGSFNRHCQRLA					83 95					
 AGR53493 	MKCTTALTVLATEVLATECK-	FOSSSA ECCECSCOTOGST NUMOSICA	ENGTROOPNKVDH	VSTOCPOKE	CL VOSA IN		83 81					
KP777726	MICTIAL TVLATEVEATEOR	FOSSAECGEGSCCTGGSFNRHCQSLA YCGNIPQCGEGTCCTGGSFNRHCQLLS SCTN-ADCGEGQCCTGGSYNRHCQSLS	EDCTDCEVDNVVNE	VPROCOCUT	CLICEDIE	VOVAOREOTOT	90 72					
• P83997	OWIPCD-	SOTN-ADOCEGOCOTOGSVNRHOOSI S	DOCKPOORPNKVDE	VKROCPCKE	CLYCOVIN		68 63					
 D2Y2C0 	MKVVLLECLVWMMAMMELVSC	ECWSQADCSDGHCCAGSSFSKNCQPYG	CDCECCEPPNEVEV	Vetooport	NLMCSVIN		84 40					
	MAYYLEBOLYMANAELYSC	Can Stand Sharing Adsst Skilled 10	GDGEQUEL MINTEY		IND. NICOVILI	IN QOA	04 40					
Family H	Signal peptide	Mature peptide						AA	Identity	%		
KP777681 MK	ATLAFLVLLGLVGISLAWTAGT	KOSDGAEDECCLDNLFFKRPYGEKRYG	AEQRUSATAVYKEE	KDLYYLT	EVQMYE	.GKGTTDENGNTV	MKNPKCIMF	TR 105	100			
KP777684 MK	ATFAFLVFLGLVGISLAWTACT	KQSDCAEDGCCLDNFFFKRPYCEKRYG	AEQR <mark>C</mark> SATAVYKEE			.GKGTTDENGNTV			95			
			AEQROSATA IYKEE		CVQMYE CL	GKGTTDENGNTV	MKDPKCIMF	TR 105	96			
	ATLAFLVLLGLVGISLAWTACT		AEQR <mark>CSATAIYKEE</mark>			GKGTTDENGNTV			95			
	ATLAFLVLLGLVGISLAWTAC		AEQRCSATAIYKEE			GKGTTDENGNTV			97			
	ATLAFLVLLGLVGISLAWTACT					GKGTTDENGNTV			96			
	ATLAFLVFLGLVGISLAWTAC	KQSDCEEDECCLDNFFFKRPYCEKRYG				.GKGTTDENGNT I			91			
	ATLAFLVFLGLVGISLAWTACT		AEQROSATATYKEE						90			
	ATLAFLVLLGLVGISLAWTACT	KQSDCEEDECCLDNLFFKRPYCEKRYG	AEORCSATAIYKEE	NDLYYFTCF	CVRMYECT	GKGTTDENGNTI	MKDPKCIME	TR 105				
• B3EWT5	WNACT	KQSDCEEDECCLDNLFFKRPYCEKRYG							89			
		-										

Fig 4. Multiple sequence alignment of putative toxin precursors from the cDNA library of *D. sulfurous*. Cysteine residues are shaded in black. The signal peptides and propeptides are shown in boxes. The UniProtKB/Swiss-Prot accession numbers of the known toxins are as follows, LSTX-L10, B6DD28; CSTX–20, B3EWT5; U19-CNTX-Pn1a, P83997; HNTX-XIV, D2Y2C0. The GeneBank accession numbers of the known toxins are as follows, DMTX–61, AGR53499; DMTX–12, AGR53493.

doi:10.1371/journal.pone.0139908.g004

sequence identities with purotoxin–1 (UniProtKB/Swiss-Prot No.,P86269) from the spider *Geolycosa sp.* and U3-AGTX-Ao1k (μ -2Aaga_12) (UniProtKB/Swiss-Prot No., Q5Y4U8) from the spider *Agelena orientalis*, respectively [15,16]. Purotoxin–1 selectively inhibits P2X3 receptor and has an analgesic effect in rats. μ -2Aaga_12 is an insecticidal neurotoxin that modulates the insect voltage-gated Na⁺ channels in a unique manner. The data suggest that the two putative toxins KP777704 and KP777722 in this family might possess the similar activities to purotoxin–1 or μ -2Aaga_12.

Family C. The family C contained 16 putative toxin precursors which showed 72% and 70% sequence identity to DMTX–154 (GeneBank No., AGR53458) and DMTX–207 (GeneBank No., AGR53459) from *D.mizhoanus* [7] (Fig 3). The predicted mature peptides had 53–62 amino acid residues, including 10 cysteine residues in the pattern of "-Cx₆-Cx₃-Cx-CCx₆-Cx₅-Cx₇-Cx₆-Cx₆-Cx₆-Cx⁻, expect KP777723 in which the last cysteine residue was replaced by methionine.

Family D. The family D contained 25 putative toxin precursors whose sequences were similar to DMTX–3 (GeneBank No., AGR53496) (82%) from *D. mizhoanus* [7] and ω -ctenitoxin-Pn1a (PNTx3-2) (UniProtKB/Swiss-Prot No., O76201) (47%) from *Phoneutria nigriventer*, an antagonist of L-type Ca²⁺ channels [17] (Fig.3). The predicted mature sequences were composed of 43–51 amino acid residues, of which eight cysteines formed the pattern of "Cx₆-Cx₆-CCx_{4/8}.CxC-x_{6/7}-CxC-". The mature peptides had a particularly large number of basic residues corresponding to PI values in 8–9 range. The consensus residues "GK" at the C-terminals of the mature peptides were trimmed through post-translational amidation modification. The sequence similarity between this family and PNTx3-2 indicated that they might possess the potential of Ca²⁺ channel inhibitory activity.

Family E. There were 26 putative toxin precursors in this family which was the second abundant cluster in this library (Fig 4). The mature sequences had 70 amino acid residues and the primary structure was similar to U13-lycotoxin-Ls1b (LSTX-L10) (UniProtKB/Swiss-Prot No., B6DD28) from the spider *L. singoriensis* (46%) [14]. They contained 12 cysteine residues in the pattern of "-Cx₆-Cx₃-Cx-CC-x₅-CxC-x₁₀-CxC-x₇-Cx₆-Cx₇-Cx_n-". It was noted that there was a single site mutation (C/R) in DSTX30 (GeneBank No., KP77664). This mutation led to the odd number of cysteine residues, which resulting in at least a pair of intrachain disulfide bond not to be formed.

Family F. There were 12 putative toxin precursors in this family (Fig_4). The predicted mature sequences were composed of 66–75 amino acid residues .12 cysteine residues formed the pattern of "- Cx_6 - $Cx_{3/4}$ -Cx-Cc- $x_{5/6}$ -CxC- x_7 - Cx_6 - $Cx_{6/12}$ - Cx_n -", which is similar to that of Family E, expect different residue numbers between two closed cysteine residues. The mature sequences showed 74% sequence identity to DMTX–104 (GeneBank No., AGR53449) from *D.mizhoanus* [7].

Family G. Six putative toxin precursors belonged to this family (Fig 4). It was also lack of propeptide region. The mature peptides (64 amino acid residues) included 10 cysteine residues which formed a consensus cysteine pattern "- Cx_5 - Cx_4 -CC- x_8 -C- x_9 -C- x_{12} -CxC- x_5 -C- x_5 -C-". These peptides were highly similar to DMTX-12 (GeneBank No., AGR53493) (81%) from *D. mizhoanus* [7]. Blast search presented homologous toxins Hainantoxin-XIV (HNTX-XIV) (UniProtKB/Swiss-Prot No., D2Y2C0) (40%) from the spider *Haplopelma hainanum* [18] and U19-ctenitoxin-Pn1a (PNTx16C1) (UniProtKB/Swiss-Prot No., P83997) (63%) from *Phoneutria nigriventer* which was non-toxic to mice and insects.

Family H. The family H that was also lack of propeptide region contained nine putative toxin precursors (Fig 4). The mature sequences had 86 amino acid residues, in which 10 cysteine residues were in the arrangement of $Cx_5-Cx_4-CC-x_{10}-Cx_9-Cx_{16}-CxC-x_5-Cx_{18}-Cx_n$. Unlike putative toxins from other families, the mature sequences in this family were rich in acidic

residues with the PI values in the 4–5 range. Another unique property of this family was that they had no similarity to the toxins from *D. mizhoanus*. They exhibited homology (89%) to CSTX–20 (UniProtKB/Swiss-Prot No., B3EWT5) from the spider *Cupiennius salei*. This spider was commonly called American wandering spider or hunting spider distributed in the tropical rainforest of South and Central America [19]. However, the function of this peptide remains unknown.

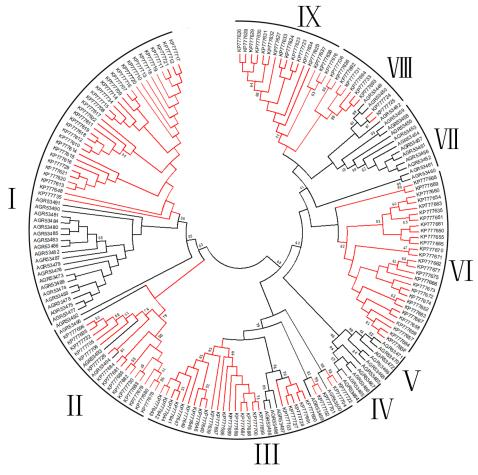
Phylogenetic analysis of putative toxins from the two spider venoms

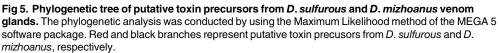
As indicated above, most putative toxin precursors from *D. sulfurous* share very high sequence similarity with those from *D. mizhoanus*. Therefore, all putative toxin precursors from the two spiders (127 from the former and 53 from the latter) were mixed and submitted to multiple sequence alignment and phylogenetic analyses. The multiple sequence alignment was performed by using ClustalW, indicating that all 180 precursors could be categorized into nine families (Family I-IX) (S2 Fig). Four families (Families I-III and VIII) contain precursors from the two spiders, showing these precursors of each family from the two spiders are very similar. On the other hand, three families (Families IV, V and VII) and two families (Families VI and IX) just included precursors from *D. mizhoanus* and *D. sulfurous*, respectively, indicating these precursors were different and had low sequence similarity.

The phylogenetic tree of all precursors was drawn by using neighbor-joining method (S3 Fig) or maximum likelihood method (Fig 5). It should note that using the two methods exported similar phylogenetic trees. Consistent with the multiple sequence alignment data, nine families were indicated as represented by nine small clades in the phylogenetic trees (red and black branches represent precursors from *D. mizhoanus* and *D. sulfurous*, respectively). Generally speaking, all precursors formed two main clades, which suggested that peptide toxins from the two spiders might originate from same gene ancestors. The families I and II belonged to first main clade, while the remaining families III-IX formed the second one. In the families (Families I-III and VIII) containing precursors from the two spiders, the red and black branches mixed together, indicating these precursors were conserved during evolution process. On the other hand, in the families (Families IV-VII and V) formed by precursors from each spider species, respectively, the red or black branches were isolated to form independent small clades, indicating these precursors had different evolution directions in two spiders.

Comparative analysis of cysteine patterns of putative toxins from the two spider venoms

Peptide toxins from venomous animals are commonly rich in cysteine residues; which play an indispensable role in stabilizing their spatial structures. The patterns of cysteine residue distribution in toxin sequences (cysteine patterns) are closely correlated with disulfide linkages and space structures [20]. All the putative mature toxins from the two spider venoms contained 8-12 cysteine residues probably forming 4–6 disulfide bonds, which were different from toxins having traditional inhibitor cysteine knot (ICK) motif commonly formed by three or four disulfide bridges [20–23]. It was proposed that some of the putative toxins from the two venoms might adopt novel spatial structure scaffolds that are distinct from ICK motif. Seven different cysteine patterns were present in the toxin sequences from the two venoms. The seven cysteine patterns, the corresponding families and the representative toxins from the two spiders, while the other two are specific to the toxins from *D. mizhoanus*. Generally speaking, the putative toxins containing the same cysteine pattern were distributed in the same families in the phylogenetic trees (Fig 5 and S3 Fig).





doi:10.1371/journal.pone.0139908.g005

The cysteine pattern (C-C-CC-CXC-CXC-) was shared by putative toxins in the family III (Fig 6) from the two spiders. The special characteristic was the presence of the primary structure motif such Principal Structural Motif (PSM) and the Extra Structural Motif (ESM). PSM stipulates the existence of 6 amino acid residues between the first and second cysteine residue and there are no amino acids between the third and fourth cysteine residues. ESM means there is the presence of a pair of CXC fragments in C-terminal region. These widely appear in the ion channel blocking toxins and are suggested for the identification of the spider's ion channel blocking toxins [15]. The presence of PSM and ESM in the putative toxins indicated above implied that they might function as blockers of ion channels, which are consistent with the blast analysis showing they share sequences similiarity with purotoxin–1 (P2X3 receptor antagonist) and PNTx3-2 (L-type Ca²⁺ channel blocker), respectively. Two patterns (C-CXC-CXC-CXC-CXC-CC-C-C and C-C-C-CC-CXC-CXC-C) were only found in putative toxins in the families IV and V from *D. mizhoanus*, respectively. Accordingly, these putative toxins were distributed in two independent clades in the phylogenetic trees (Fig 5 and S3 Fig) without incorporation of the putative toxins from *D. sulfurous*.

PLOS ONE

Pattern for C-C-C-CC-CXC-CXC-C-C-C-	Family VII, VI
AGR53449_A AGTSBORGSGKSGKSGKSGKSGKSGKSGKJALL KP777733_F Agnitgesgendergargensssgti-glfRgsvyggtindynallkork KP77762_E Sgvyggygggggggggingargenssgtingtynastrijtgenssgtigtingtysk	SS-NKPKQOFRPGQNIRNQG A-IKPKVOKRPGQNPRQHKNRP SKRNRPQKOP-SSRSTRRRG
Pattern for C-C-C-C-C-C-C-C-	Family Ⅷ, IX
KP777637_C MOVHRGQSSKSDGOCGAGDWDHONFRSTOVQGTARDEFDKQKNGAVKPKKST AGR53453_A AGIQRGQSSKSDGOCGADDWGQONFWGTOVAGTASDEFDKKKNGKVKPKKSV	TSSQNRRNQG VAGQNKRNQG
Pattern for C-C-CC-C-C-C-C-	Family 1
AGR53488_D EIYEPKTRHPTONLGYKIND CAQSDORVGDVGCVEAGNVARGSDTPQGE KP777610_A EIYEPKPSDPNONLGYKINHSSQAEORTGDVGCVOPGGTVGRGSNTGGGE	KFVDGTE©QEGQVWKSGWLGK KFVDGSE©QLGQVWKSGWSDIFG
Pattern for C-C-CC-CXC-CXC-	Family []]
KP777704 B GYSAENGIK SNDLH 497G LV9(SNSSENSVORSK	
Pattern for C-C-CC-X8/10-C-C-X12/16-CXC-C-X5/1	/ <mark>8-C-</mark> Family ∏
KP777732_G -KYSSRSSDDEGMCTGGSFNRHOORLAEDGRPBORPNEYDQYST AGR53493_E -KFOSSABOGEGSCOTGGSFNRHOOSLAENGTPOOQPNKYDHYST KP777685_H WTASTKOSDGEEDECCIDNLFFKRPYGEKRYGAEORSATATYEEEKDLYYL	GGP GOEGLIGS
Pattern for C-CXC-CXC-CXC-C-C-	Family _{IV}
AGR53464_B KSLPEGAEGDGDGSDGQ2YGKWHKGG9PFFWKMRGLKGHSTWGMKHTSITKLS	PNRGEWGLDWRSEESGRSP
Pattern for C-C-C-CC-CXC-CXC-C-C-	Family V

Fig 6. The total cysteine patterns of putative toxin peptides from *D. sulfurous* and *D. mizhoanus*. Within the cysteine patterns, the character "X" is any amino acid residues. The sequences are aligned using ClustalW2 and grouped based on the cysteine numbers and arrangement.

doi:10.1371/journal.pone.0139908.g006

Discussion

Spider venoms are comprised of diverse neurotoxins, which are considered as powerful tools for the research of ion channels and have potential applications as novel pharmaceutical drugs [24-27]. In the present study, the transcriptomic approach and bioinformatic analysis were applied to investigate peptide toxins from *D. sulfurous* venom, which might provide clues for identifying individual toxins from this venom in the future study. Thereafter, a comparative analysis was conducted to clarify the similarities and differences of the peptide toxins from the venoms of *D. sulfurous* and *D. mizhoanus*, which might provide information for understanding the evolutionary relationship of the toxins from the two spiders that live in the same region and have similar habits.

From the available data, putative toxins from the venom of *D. sulfurous* are of great diversity (S2 Table). A total of 127 novel putative toxin precursors were deduced from 267 cDNA sequences, which can be divided into eight families. The putative toxins are expressed as precursors consisting of signal peptide, an intervening propeptide sequence and mature toxin sequence, except for families A, G and H toxins without propeptide sequences. The signal peptides consist of 16-25 amino acid residues and are relatively conserved. The propeptide sequences ranging from 12 to 38 amino acids contain nine different types of cleavage signals for the propeptide processing enzymes, most of which are the Processing Quadruplet Motif (PQM) just before the mature peptides. The mature toxins include variable length of amino acid residues (35-86); most mature toxins are long chain toxins with more than 50 amino acid residues, which are distinct from many tarantula toxins with 30-40 amino acid residues [23,28]. The mature sequences have 8-12 cysteine residues forming 4-6 disulfide bonds and display a variety of cysteine patterns which are also distinguished from most tarantula toxins identified so far [20,29,30]. Most of mature toxins possess C-terminal sequence motifs such as "G", "GK", "GR", which are considered as amidation signals [31-33], indicating these putative toxins might be amidated in C-terminals during post-translational modifications.

To the point of toxin evolution, the putative toxins from the two spider venoms were close in the evolution distance and proposed to be derived from same gene ancestors as revealed by the phylogenetic analysis. Gene duplication and hypermutation, DNA insertion, deletion and replacement might generate novel sequences and structural motifs [34]. As a result, putative toxins with high sequence similarity are present in the two spider venom glands. On the other hand, the putative toxins from the two spiders might have distinct evolutionary directions, which consequently lead to produce very different putative toxins, respectively.

The cysteine pattern analysis highlights the structural diversities and specificity of the toxins from the two spiders. A total of seven cysteine patterns are observed among the putative toxins from the two spiders. Considering the important roles of cysteine patterns in stabilizing the spatial structures of peptide toxins, some of the putative toxins from the two spiders might adopt novel structure scaffolds, elucidation of which might expand our understanding of structural diversity of peptide toxins. In addition, of the seven cysteine patterns, five are shared by the putative toxins from the two spiders; the other two are only present in the putative toxins from *D. mizhoanus*, which further indicates that the spider *D. mizhoanus* might evolve some novel toxins during evolution.

Our previous studies indicated that the two venoms contain various neurotoxins targeting voltage-gated ion channels expressed in rat dorsal root ganglion neurons. In the present study, the activities of some putative toxins might be predicted according to their sequence identity to known toxins. Our data indicated that the venoms from the two spiders might be a useful source for identifying toxins with diverse functions. Most putative toxins might function as neurotoxins, for example, inhibitors of Ca^{2+} channels or P2X3 receptor. These channels and receptor are found to play important roles in some diseases, such as pain [35, 36], indicating that toxins targeting them might have therapeutic implications. In the future study, the cDNAs of these putative toxins will be synthesized and expressed in *E. coli* or yeast, and therefore their activities can be tested.

In summary, 127 novel putative toxin precursors were deduced from 267 cDNA sequences in *D. sulfurous* venom gland. The comparative analysis of the two spider venom gland transcriptomes indicated that their toxins might be derived from the common gene ancestors, but some novel toxins would be evolved independently in the two spiders during evolution. These toxins exhibited structural and functional diversity, which makes them a useful source for the identification of neurotoxins with pharmacological or therapeutic importance. The sequence determination and functional predication of these putative toxins might provide clues for the future studies.

Supporting Information

S1 Fig. RP-HPLC separation of the soluble venom from *D. sulfurous.* This was performed in an analytical C18 column equilibrated with solution A (distilled water in 0.1% TFA), using a gradient from 0 to 40% solution B (acetonitrile in 0.1% TFA) over 50 min, with a flow rate of 1 mL/min and absorbance at 215 nm. The fractions labelled with retention times show they might contain peptide toxins indicated in supplementary <u>S1 Table</u>. (DOCX)

S2 Fig. Multiple sequence alignment of putative toxin precursors from the cDNA library of *D. sulfurous and D. mizhoanus.* Cysteine residues are shaded in black. The signal peptides and propeptides are shown in boxes. (DOCX)

S3 Fig. Phylogenetic tree of putative toxin precursors from *D. sulfurous* and *D. mizhoanus*. The phylogenetic analysis was conducted by using the Neighbor-Joining method of the MEGA 5 software package. *D. sulfurous* and *D. mizhoanus* toxin precursors were marked with red and

black lines, respectively. (DOCX)

S1 Table. Closest matches between molecular weights of peptide toxins determined by MALDI-TOF MS and calculated from putative mature toxin sequences of *D. sulfurous* (DOCX)

S2 Table. Molecular characters of the representative toxins in the families from the spider *D. sulfurous*.

(DOCX)

Acknowledgments

This work was supported by the National 973 Project of China under contract (2012CB22305); the National Science Foundation Project, grant nos. 31370783 and 31170746; the Science Fund for Distinguished Young Scholars of Hunan Province (No. 14JJ1018); the Cooperative Innovation Center of Engineering and New Products for Developmental Biology of Hunan Province (No. 20134486).

Author Contributions

Conceived and designed the experiments: ZL SL. Performed the experiments: XX HW FZ ZH. Analyzed the data: XX HW ZL. Contributed reagents/materials/analysis tools: ZL SL. Wrote the paper: XX ZL.

References

- 1. Gertsch WJ. American spiders. 2nd ed. New York, Van Nostrand Reinhold Press; 1979. 196p.
- Suter RB. Trichobothrial mediation of an aquatic escape response, Directional jumps by the fishing spider, *Dolomedes triton*, foil frog attacks. J Insect Sci. 2003; 3,19. PMID: <u>15841235</u>
- Platnick NI. The world spider catalog, version 14.0. American Museum of Natural History. 2013; Available: http://research.amnh.org/iz/spiders/catalog/.
- Li J, Li D, Zhang F, Wang H, Yu H, Liu Z, et al. A comparative study of the molecular composition and electrophysiological activity of the venoms from two fishing spiders *Dolomedes mizhoanus* and *Dolomedes sulfurous*. Toxicon. 2014; 83, 35–42. doi: 10.1016/j.toxicon.2014.02.014 PMID: 24593962
- Wang H, Zhang F, Li D, Xu S, He J, Yu H, et al. The venom of the fishing spider *Dolomedes sulfurous* contains various neurotoxins acting on voltage-activated ion channels in rat dorsal root ganglion neurons. Toxicon. 2013; 65, 68–75. doi: <u>10.1016/j.toxicon.2013.01.014</u> PMID: <u>23391637</u>
- Satake H, Villegas E, Oshiro N, Terada K, Shinada T, Corzo G. Rapid and efficient identification of cysteine-rich peptides by random screening of a venom gland cDNA library from the hexathelid spider *Macrothele gigas*. Toxicon. 2004; 44, 149–156. PMID: <u>15246762</u>
- Jiang L, Liu C, Duan Z, Deng M, Tang X, Liang S. Transcriptome analysis of venom glands from a single fishing spider *Dolomedes mizhoanus*. Toxicon. 2013; 73, 23–32. doi: <u>10.1016/j.toxicon.2013.07</u>. <u>005</u> PMID: <u>23851222</u>
- Benson DA, Karsch-Mizrachi I, Lipman DJ, Ostell J, Wheeler DL. GenBank. Nucleic Acids Res. 2005; 33, D34–D38. PMID: <u>15608212</u>
- Nishikawa T, Ota T, Kawai Y, Ishii S, Saito K, Yamamoto J, et al. Database and analysis system for cDNA clones obtained from full-length enriched cDNA libraries. In Silico Biol. 2002; 2, 5–18. PMID: <u>11808872</u>
- Bendtsen JD, Nielsen H, von Heijne G, Brunak S. Improved prediction of signal peptides, SignalP 3.0. J Mol Biol. 2004; 340, 783–795. PMID: <u>15223320</u>
- Kumar CG, LeDuc R, Gong G, Roinishivili L, Lewin HA, Liu L. ESTIMA, a tool for EST management in a multi-project environment. BMC Bioinformatics. 2004; 5, 176. PMID: <u>15527510</u>
- Whitton C, Daub J, Thompson M, Blaxter M. Expressed sequence tags, medium-throughput protocols. Methods Mol Biol. 2004; 270, 75–92. PMID: <u>15153623</u>

- Higgins DG, Thompson JD, Gibson TJ. Using CLUSTAL for multiple sequence alignments. Methods Enzymol. 1996; 266, 383–402. PMID: <u>8743695</u>
- 14. Zhang Y, Chen J, Tang X, Wang F, Jiang L, Xiong X, et al. Transcriptome analysis of the venom glands of the Chinese wolf spider *Lycosa singoriensis*. Zoology (Jena). 2009; 113, 10–18.
- Kozlov S, Malyavka A, McCutchen B, Lu A, Schepers E, Herrmann R, et al. A novel strategy for the identification of toxin like structures in spider venom. Proteins. 2005; 59, 131–140. PMID: <u>15688451</u>
- Grishin EV, Savchenko GA, Vassilevski AA, Korolkova YV, Boychuk YA, Viatchenko-Karpinski VY, et al. Novel peptide from spider venom inhibits P2X3 receptors and inflammatory pain. Annals of Neurology. 2010; 67, 680–683. doi: 10.1002/ana.21949 PMID: 20437566
- Kalapothakis E, Penaforte CL, Leão RM, Cruz JS, Prado VF, Cordeiro MN, et al. Cloning, cDNA sequence analysis and patch clamp studies of a toxin from the venom of the armed spider (*Phoneutria nigriventer*). Toxicon. 1998; 36, 1971–1980. PMID: 9839681
- Tang X, Zhang Y, Hu W, Xu D, Tao H, Yang X, et al. Molecular diversification of peptide toxins from the tarantula *Haplopelma hainanum* (*Ornithoctonus hainana*) venom based on transcriptomic, peptidomic, and genomic analyses. Journal of Proteome Research. 2010; 9, 2550–2564. doi: <u>10.1021/pr1000016</u> PMID: 20192277
- Trachsel C, Siegemund D, Kampfer U, Kopp LS, Buhr C, Grossmann J, et al. Multicomponent venom of the spider *Cupiennius salei*, a bioanalytical investigation applying different strategies. FEBS J. 2012; 279, 2683–2694. doi: 10.1111/j.1742-4658.2012.08650.x PMID: 22672445
- Escoubas P, Rash L. Tarantulas, eight-legged pharmacists and combinatorial chemists. Toxicon. 2004; 43, 555–574. PMID: <u>15066413</u>
- Li DL, Xiao YC, Hu WJ, Xie JY, Bosmans F, Tytgat J, et al. Function and solution structure of hainantoxin-I, a novel insect sodium channel inhibitor from the Chinese bird spider Selenocosmia hainana. FEBS Lett. 2003; 555, 616–622. PMID: <u>14675784</u>
- Luo J, Zhang Y, Gong M, Lu S, Ma Y, Zeng X, et al. Molecular surface of JZTX-V (β-Theraphotoxin-Cj2a) interacting with voltage-gated sodium channel subtype Na_V1.4. Toxins (Basel). 2014; 6, 2177– 93.
- Liang S. An overview of peptide toxins from the venom of the Chinese bird spider Selenocosmia huwena Wang [= Ornithoctonus huwena (Wang)]. Toxicon. 2004; 43, 575–585. PMID: <u>15066414</u>
- Rash LD, Hodgson WC. Pharmacology and biochemistry of spider venoms. Toxicon. 2002; 40, 225– 254. PMID: <u>11711120</u>
- Corzo G, Escoubas P. Pharmacologically active spider peptide toxins. Cell Mol Life Sci. 2003; 60, 2409–2426. PMID: <u>14625686</u>
- Estrada G, Villegas E, Corzo G. Spider venoms, a rich source of acylpolyamines and peptides as new leads for CNS drugs. Nat Prod Rep. 2007; 24, 145–161. PMID: <u>17268611</u>
- Craik DJ, Daly NL, Waine C. The cystine knot motif in toxins and Implycations for drug design. Toxicon. 2001; 39, 43–60. PMID: <u>10936622</u>
- **28.** Escoubas P. Molecular diversification in spider venoms, a web of combinatorial peptide libraries. Mol Divers. 2006; 4, 545–554.
- Wang X, Connor M, Smith R, Maciejewski MW, Howden ME, Nicholson GM. Discovery and characterization of a family of insecticidal neurotoxins with a rare vicinal disulfide bridge. Nat Struct Biol. 2000; 7, 505–513. PMID: <u>10881200</u>
- Corzo G, Sabo JK, Bosmans F, Billen B, Villegas E, Tytgat J, et al. Solution structure and alanine scan of a spider toxin that affects the activation of mammalian voltage-gated sodium channels. J Biol Chem. 2007; 282, 4643–4652. PMID: <u>17148449</u>
- Chaim OM, Trevisan-Silva D, Chaves-Moreira D, Wille AC, Ferrer VP, Matsubara, et al. Brown spider (*Loxosceles genus*) Venom Toxins, Tools for Biological. Toxins. 2011; 3, 309–344. doi: <u>10.3390/</u> toxins3030309 PMID: <u>22069711</u>
- 32. Pimenta AM, Rates B, Bloch C Jr, Gomes PC, Santoro MM, de Lima ME, et al. Electrospray ionization quadrupole time-of-flight and matrix-assisted laser desorption/ionization tandem time-of-flight mass spectrometric analyses to solve micro-heterogeneityin post-translationally modified peptides from *Phoneutria nigriventer* (Aranea, Ctenidae) venom. Rapid Commun Mass Spectrom. 2005; 19, 31–37. PMID: <u>15573368</u>
- Tedford HW, Sollod BL, Maggio F, King GF. Australian funnel-web spiders, master insecticide chemists. Toxicon. 2004; 43, 601–618. PMID: <u>15066416</u>
- Wong ES, Belov K. Venom evolution through gene duplications. Gene. 2012; 496, 1–7. doi: <u>10.1016/j.</u> gene.2012.01.009 PMID: <u>22285376</u>

- **35.** O'Hare Doig RL, Fitzgerald M. Novel combinations of ion channel inhibitors for treatment of neurotrauma. Discov Med. 2015; 19, 41–7. PMID: <u>25636960</u>
- 36. Nair A, Simonetti M, Birsa N, Ferrari MD, van den Maagdenberg AM, Giniatullin R, et al. Familial hemiplegic migraine Ca(v)2.1 channel mutation R192Q enhances ATP-gated P2X3 receptor activity of mouse sensory ganglion neurons mediating trigeminal pain. Mol Pain. 2010; 6, 48. doi: <u>10.1186/1744-8069-6-48</u> PMID: <u>20735819</u>