

G OPEN ACCESS

Citation: Stevanovic A, Schmitz S, Rossaint R, Schürholz T, Coburn M (2015) CONSORT Item Reporting Quality in the Top Ten Ranked Journals of Critical Care Medicine in 2011: A Retrospective Analysis. PLoS ONE 10(5): e0128061. doi:10.1371/ journal.pone.0128061

Academic Editor: Antje Timmer, Carl von Ossietzky University of Oldenburg, GERMANY

Received: September 21, 2014

Accepted: April 23, 2015

Published: May 28, 2015

Copyright: © 2015 Stevanovic et al. This is an open access article distributed under the terms of the <u>Creative Commons Attribution License</u>, which permits unrestricted use, distribution, and reproduction in any medium, provided the original author and source are credited.

Data Availability Statement: All relevant data are within the paper and its Supporting Information files.

Funding: These authors have no support or funding to report.

Competing Interests: The authors have declared that no competing interests exist.

RESEARCH ARTICLE

CONSORT Item Reporting Quality in the Top Ten Ranked Journals of Critical Care Medicine in 2011: A Retrospective Analysis

Ana Stevanovic¹°, Sabine Schmitz¹°, Rolf Rossaint¹, Tobias Schürholz², Mark Coburn¹*

1 Department of Anaesthesiology, University Hospital Aachen, Aachen, Germany, 2 Department of Intensive Care and Intermediate Care, University Hospital Aachen, Aachen, Germany

 $\ensuremath{\mathfrak{O}}$ These authors contributed equally to this work.

* mcoburn@ukaachen.de

Abstract

Introduction

Reporting randomised controlled trials is a key element in order to disseminate research findings. The CONSORT statement was introduced to improve the reporting quality. We assessed the adherence to the CONSORT statement of randomised controlled trials published 2011 in the top ten ranked journals of critical care medicine (ISI Web of Knowledge 2011, Thomson Reuters, London UK).

Methods

Design. We performed a retrospective cross sectional data analysis. **Setting.** This study was executed at the University Hospital of RWTH, Aachen. **Participants.** We selected the following top ten listed journals according to ISI Web of Knowledge (Thomson Reuters, London, UK) critical care medicine ranking in the year 2011: American Journal of Respiratory and Critical Care Medicine, Critical Care Medicine, Intensive Care Medicine, CHEST, Critical Care, Journal of Neurotrauma, Resuscitation, Pediatric Critical Care Medicine, Shock and Minerva Anestesiologica. **Main outcome measures.** We screened the online table of contents of each included journal, to identify the randomised controlled trials. The adherence to the items of the CONSORT Checklist in each trial was evaluated. Additionally we correlated the citation frequency of the articles and the impact factor of the respective journal with the amount of reported items per trial.

Results

We analysed 119 randomised controlled trials and found, 15 years after the implementation of the CONSORT statement, that a median of 61,1% of the checklist-items were reported. Only 55.5% of the articles were identified as randomised trials in their titles. The citation frequency of the trials correlated significantly (rs = 0,433; p<0,001 and r = 0,331; p<0,001) to the CONSORT statement adherence. The impact factor showed also a significant correlation to the CONSORT adherence (r = 0,386; p<0,001).

Conclusion

The reporting quality of randomised controlled trials in the field of critical care medicine remains poor and needs considerable improvement.

Introduction

Background

Randomised controlled trials (RCTs) are known to provide the best quality research evidence [1,2]. Therefore RCTs should evince the best possible quality of methodology [2,3]. Qualitative reporting is closely linked with methodological quality [3] and poor reporting leads to an overestimation of the trial effect [4,5]. The CONSORT (Consolidated Standards of Reporting Trials) statement was developed (first 1998, revised 2001 and 2010) [6-8] to maximize the reporting quality of RCTs and increase the transparency of the quality of findings to the readers. The CONSORT statement enables structured reporting of RCTs, simplifies comparisons of the trials and reduces bias [9]. Since its implementation, several studies have investigated the effect of the CONSORT statement on the quality of new published RCTs in specific medical disciplines [10-13]. They recommend the obligatory use of the CONSORT statement when designing the RCTs, pertinent to the submissions procedures of journals [2,14].

Objectives

Our aim was to analyse the reporting quality of RCTs in the top ten ranked journals in the field of critical care medicine (via ISI Web of Knowledge 2011, Thomson Reuters, London, UK) according to the CONSORT statement published in 2010 [9]. The potential surrogate marker for the quality of publications, like paper citation frequency and the impact factor of the journal, was correlated to the adherence of each RCT to the CONSORT statement.

Methods

Study design

We performed a retrospective cross sectional analysis of data published in the entire year of 2011 and reported the data according to the STROBE statement (S1 Checklist) [15].

Setting

This analysis was conducted at the University Hospital of RWTH Aachen.

Unit of analyses

We selected the listed top ten ranked journals in the category of critical care medicine according to their impact factor in 2011 (identified via ISI Web of Knowledge, journal citation reports). One author (SS) screened all articles published in 2011 in the aforementioned journals, to identify RCTs. We excluded by screening the titles and abstracts, all other types of publications (Fig 1). Discrepancies regarding the study allocation were discussed with a second author (MC) and in the event of remaining discrepancies a further author (AS) was involved. All primary reports of prospective randomised controlled trials in human participants were included.






Fig 1. Flowchart. Flowchart showing the screening and inclusion process for randomised controlled trials, which were included or excluded in the current study.

doi:10.1371/journal.pone.0128061.g001

Data extraction and variable definition

To minimize subjective interpretations, clear default categories of the CONSORT items were established (SS and MC). A data sheet was drafted, which implemented these defaults and the CONSORT checklist and elaboration document. Every RCT was analysed by screening the full text and all supplements (SS) to identify each of the 37 CONSORT items, thus every RCT could achieve a maximum score of 37. Every item was marked, with "positive", if reported, and if not, "negative". A further option "not applicable" applied to item 11b "similarity of interventions", since not all trials were blinded. We only analysed the quantity of reported items, we did not analyse the quality of the reported content. The decision defaults for allocation of each item are shown in <u>S1 Table</u>. The citation frequency of every included RCT article was assessed, in the period from 01.01.2012–31.12.2014, on the ISI Web of Knowledge website for correlation analyses.

Bias

To minimize selection bias, we screened the online table of content directly on each journals' website and not only online databases. Every uncertainty arising from the correct assignment of the CONSORT items to the included RCTs was clarified consistently with the other authors in the full text (MC, AS). Furthermore, a second author (AS) crosschecked a random sample of 12 RCTs (10% of all included RCTs), to validate an unambiguous allocation of the checklist items. The inter-rater reliability was assessed by the kappa statistic for these random samples. Blinding to the authors' and journals' names during the assessment process was not performed, due to practicability and the lack of evidence for this method to exclude bias [16].

Statistical Methods

We performed all our statistical analyses using SPSS 21 Statistics Software (IBM Corporation, Armonk, NY, USA). At the article level we computed the percentage of all RCTs reporting each CONSORT item and the percentage adherence of each RCT to all CONSORT items. For the summary statistic, we computed the mean and standard deviation, the median and range and the Huber M-estimate with Huber weights as the adherence proportion showed long tails [17]. At the journal level we assigned all RCTs to the respective journals and calculated the percentage of reporting each item for the respective journals. Additionally the previously described summary statistic was also calculated for the total percentage-reporting adherence, of all journals to each item. All CONSORT items were weighted equally. Three categories of fulfilling the checklist items (below 50%, between 50% and 80% and above 80%) have been created to distinguish between the respective journals' adherence. The distribution of RCTs depending on the proportion of reported items (%) was derived using the Gaussian kernel density estimation [18]. Finally, we assessed whether there is any correlation, at the article level, between the adherence to the CONSORT items and the number of citations from 01.01.2012-31.12.2014. For these correlation studies we have used the Spearman's rank correlation (computing the coefficient r_s) and the Pearson's correlation analysis (computing the coefficient r). A p-value of <0.05 was set to be significant. The correlation analysis of the respective journal's impact factor in 2011 and the adherence to the CONSORT items was performed by using the Spearman's rank correlation.

Results

Articles

We identified a total of 4218 publications directly on the table of contents of each included "top ten" journal, for the entire year 2011. Through a manually screening process of titles and abstracts (SS), we excluded 4055 publications, as they were not RCTs. Additional 44 publications were excluded, as they were only subgroup analyses and not primary studies. The remaining 119 studies were identified as RCTs and were included in our analysis (Fig 1).

Main results

The percentage adherence of all 119 RCTs, published 2011 in the top-ten critical care medicine journals, to each CONSORT item respective the total of items is shown in Table 1. Furthermore we show the summary statistic for the adherence of each RCT to all CONSORT items in Table 1. The included RCTs reported in a median of 61,1% of all required CONSORT checklist items with a range of 33,3-86,5%. The standard robust estimator, Huber's M-estimate, showed the same result with 61,1% and precludes a potential skewness of the adherence in the checklist. The percentages of trials belonging to one journal and reporting each CONSORT item are shown in Table 2. The total reporting adherence of all journals to each CONSORT item is additionally shown in Table 2. The total percentage of reporting adherence per journal was most frequent in the 50-80% range (Fig 2). Most articles reported 50-60% of the CONSORT items (Fig 3). Only two items (2a = scientific background and rationale and 22 = interpretation of the study results) were reported in every included RCT. Eight items were reported in more than 90% (Table 1): 1b = structured abstract, 2b = specific objectives/hypotheses, 4a = eligibility criteria for participants, 5 = detailed intervention description for each group, 6a = detailed description of primary and secondary outcome measures, 11b = similarity of interventions, 12a = statistical methods used to compare groups for primary and secondary outcomes, 17a = estimated effect size and its precision of primary and secondary outcomes for each

Table 1. RCT adherence to CONSORT Checklist.

	Item description	ltem n°	Adherence proportion of all 119 RCTs(%)
Title 9 shatuast	Identification as a randomised trial in the title	1a	55,5
Title & abstract	Structured summary (design, methods, results, conclusions)	1b	97,5
Introduction	Scientific background and explanation of rationale	2a	100
	Specific objectives or hypotheses	2b	99,2
Methods			
Trial design	Description of trial design incl. allocation ratio	3a	84,9
	Changes to methods after trial commencement	3b	0
Participants	Eligibility criteria for participants	4a	99,2
	Settings and locations of collected data	4b	73,1
Interventions	Sufficient description of interventions for each group	5	98,3
Outcome	Pre-specified primary and secondary outcome measures	6a	96,6
	Changes to trial outcomes after trial start	6b	0,8
Sample size	How sample size was determined	7a	39,5
	Planned interim analyses and stopping guidelines	7b	10,1
Random sequence	How: Generation of random allocation sequence	8a	61,3
generation	Type of randomisation; details of any restriction	8b	50,4
Allocation concealment	How: Implementation of random allocation sequence and of sequence- concealment before assignment	9	37,0
Implementation	Who: generated the random allocation sequence, enrolled and assigned participants to interventions	10	19,3
Blinding	Who was blinded after assignment to interventions	11a	48,7
	Description of the similarity of interventions	11b ^a	96,3 ^a
Statistical methods	Statistical methods comparing primary and secondary outcomes	12a	98,3
	Methods for additional analyses (subgroup / adjusted)	12b	7,6
Results			
Participant Flow	Flowchart (or numbers randomised, received intended treatment, and analysed for the primary outcome)	13a	63,0
	Number and reasons for losses and exclusions	13b	69,7
Recruitment	Dates defining the periods of recruitment and follow-up	14a	72,3
	Why the trial ended or was stopped	14b	19,3
Baseline data	Table (baseline demographic and clinical characteristics)	15	89,1
Number analysed	Number of included participants in each analysis	16	83,2
Outcome & estimation	For each primary and secondary outcome, results for each group, and the estimated effect size and its precision	17a	95,0
	Absolute and relative effect sizes for binary outcomes	17b	47,9
Ancillary analyses	Results of other analyses (subgroup and adjusted analyses, distinguishing pre- specified from exploratory)	18	9,2
Harms	All important harms or unintended effects in each group	19	44,5
Discussion			
Limitations	Trial limitations (potential bias, imprecision)	20	82,4
Generalisability	Generalisability (external validity, applicability) of findings	21	75,6
Interpretation	Interpretation consistent with results, balancing benefits and harms, and considering other relevant evidence	22	100
Other information			
Registration	Registration number and name of trial registry	23	61,3
Protocol	Where the full trial protocol can be accessed	24	3,4
Funding	Sources of funding and other support, role of funders	25	87,4
S	Summary statistic of the total percentage adherence to each applicable CONSC	ORT item	of all RCTs

(Continued)

Table 1. (Continued)

	Item description	ltem n°	Adherence proportion of all 119 RCTs(%)
	Mean and standard deviation (%)		61,5 ± 33,9
All items	Median and range (%)		69,7 [0–100]
	M-estimate (Huber) (%)	66,3	
	Summary statistic of the total percentage adherence to all CONSORT items	of each	RCTs
	Mean and standard deviation (%)		61,2 ± 11,0
All items	Median and range (%)		61,1 [33,3–86,5]
	M-estimate (Huber) (%)		61,1

Table 1 shows the percentage adherence of all 119 RCTs to each CONSORT item. The summary calculation shows the values for each item reported by all RCTs and all items reported in each RCT.

^aThe percentage value calculation for item 11b^a is based on the number of RCTs for which this item was applicable, denominator: n = 82.

doi:10.1371/journal.pone.0128061.t001

group. Five items were reported in less than 10% (3b = method changes after trial onset, 6b = changes of trial outcomes after trial commencement, 12b = methods of additional analyses, 18 = Results of additional analyses and 24 = Where the study-protocol can be accessed).

Other analyses

The median citation frequency was 17 with a range from 1 to 106 citations, the Huber's M-estimate was 18. We found a significant correlation between the percentage of reported items per RCT and the citation frequency in 2012–2014 ($r_s = 0,433$; p<0,001, r = 0,331; p<0,001) (Fig 4). The further correlation analysis between the percentage adherence to the CONSORT items per article and the respective impact factor of the journal in the year 2011 showed a significant correlation with $r_s = 0,386$; p<0,001. The overview of the included journals and important properties are shown in Table 3.

A 10% crosscheck sample of RCTs revealed a high inter-rater reproducibility with kappa = 0.925 (n = 444).

Discussion

Key Results

- 1. The adherence to the current CONSORT statement of RCTs published 2011 in the "topten" journals belonging to the category of critical care medicine was only 61,1% (median), with a range of 33,3 to 86,5% per RCT.
- 2. Even essential CONSORT items were only poorly reported. For example, the sample size calculation was reported in only 39,5% of 119 analysed RCTs.
- 3. The adherence to the CONSORT statement should be enforced on submission of articles to journals.

Interpretation

We evaluated the reporting-adherence to each item of the current CONSORT checklist [9], after the latest revision of the CONSORT statement in 2010. This analysis was restricted to all RCTs published 2011 in the top ten journals in the category of critical care medicine, identified

PLOS ONE DOI:10.1371/journal.pone.0128061	May 28, 2015

CHEST n=14 (%) Critical Care n=23 (%) Journal of Neurotrauma n=1 (%) Resuscitation n=4(%) Medicine n=5 (%) Shock n=2 (%) Shock n=2 (%)	71,4 60,9 0 50,0 40,0 50,0 33,3	100 100 0 100 100 0 100	100 100 100 100 100 100	100 100 100 100 100 93,3		92,9 95,7 100 50,0 100 100 66,7	0 0 0 0 0 0	100 100 100 100 100 100	42,9 82,6 100 100 80,0 50,0 53,3	100 100 100 100 100 100	100 100 100 50,0 100 93,3	0 0 0 0 0	35,7 43,5 0 0 60,0 50,0 53,3	0 4,3 0 25,0 0 0	42,9 69,6 100 50,0 40,0 50,0 66,7	42,9 43,5 100 25,0 40,0 50,0 40,0	21,4 52,2 0 25,0 20,0 50,0 40,0	(Continued)
(%) ft=n ənicibəM ərsC əviznətni	63,6	100	100	100		6'06	0	100	72,7	100	100	0	45,5	36,4	54,5	45,5	18,2	
Critical Care Medicine n=19 (%)	48,0 68,4	0 100	0 100	0 100		72,0 94,7	0	0 94,7	72,0 94,7	96,0 94,7	96,0 100	5,3	40,0 26,3	20,0 5,3	64,0 68,4	64,0 63,2	32,0 52,6	
Percenîsge adherence of alijournals median+[Range] AJROCM n=25 (%)	50 [0- 48 71,4]	100 [0- 100 100]	100 100 [100- 100]	100 100 [93,3- 100]		93,8 72 [50– 100]	0	100 100 [94,7– 100]	76,4 72 [42,9– 100]	100 96 [94,7- 100]	100 96 [50,0- 100]	0 [0- 0 5,3]	Ļ			44,5 64 [25– 100]	28,5 [0- 32 52,6]	
n mətl	1a	1	2a	2b		3a	3b	4a	4b	ъ	ба	6b	7a	7b	8a	89	ດ	
ttem description	Identification as a randomised trial in the title	Structured summary	Scientific background and explanation of rationale	Specific objectives or hypotheses		Description of trial design incl. allocation ratio	Changes to methods after trial commencement	Eligibility criteria for participants	Settings and locations of collected data	Sufficient description of interventions for each group	Pre-specified primary and secondary outcome measures	Changes to trial outcomes after trial start	How sample size was determined	Planned interim analyses and stopping guidelines	How: Generation of random allocation sequence	Type of randomisation; details of any restriction	How: Implementation of random allocation sequence and of sequence-concealment before assignment	
	Title & abstract				Methods	Trial design		Participants		Interventions	Outcome		Sample size		Random sequence generation		Allocation concealment	

PLOS ONE

PLOS ONE DOI:10.1371/journal.pone.0128061	May 28, 2015	
---	--------------	--

	Item description	rercentage adherence of	alijournals median+(Range)	(%) 52=n MOOALA	(%) 91=n enicine Medicine n=19 (%)	(%) tt=n ənicibəM ərsC əviznətnl	(%) +1=n T23H2	(%) Critical Care n=23 (%)	(%) t=n smustorued to laurad	(%)≄=n noitsti⊃suseЯ	Pediatric Critical Care Medicine n=5 (%)	(%) z=u אססנא (%)	(%) čt=n soigoloisetzenA svreniM
Implementation	Who: generated the random allocation sequence, enrolled and assigned participants to interventions	10 3	10,5[0- 36]	36,0	15,8	27,3	14,3	21,7	0	0	0	0	6,7
Blinding	Who was blinded after assignment to interventions	11a 5 7	53,6[0– 75,0]	48,0	21,1	63,6	57,1	60,9	0	75,0	60,0	50,0	40,0
	Description of the similarity of interventions	11	100 [83,3- 100] n = 82	94,7 n = 19	94,7	100	100	100 n = 11	п.а.	100 n = 1	п.а.	100 n = 1	83,3 n = 6
Statistical methods	Statistical methods comparing primary and secondary outcomes	12a 1	100 [92,9– 100]	100	94,7	100	92,9	100	100	100	100	100	100
	Methods for additional analyses (subgroup / adjusted)	12b 0 3	0 [0- 36,4]	12,0	10,5	36,4	0	0	0	0	0	0	0
Results Participant Flow	Flowchart (or numbers randomised, received intended treatment, and analysed for the primary outcome)	13a 6 9	62,3 [0– 92,9]	76,0	68,4	63,6	92,9	60,9	0	75,0	40,0	0	26,7
	Number and reasons for losses and exclusions	13b 7	78,9 [0– 100]	76,0	73,7	81,8	85,7	60,9	100	100	100	0	33,3
Recruitment	Dates defining the periods of recruitment and follow-up	14a 7 9	72,2 [0– 90,9]	76,0	68,4	90'9	78,6	87,0	0	50,0	80,0	0	46,7
	Why the trial ended or was stopped	14b 0 4	0 [0- 40,0]	40,0	10,5	27,3	0	34,8	0	0	0	0	0
Baseline data	Table (baseline demographic and clinical characteristics)	15 9	91,4 [0– 100]	96,0	100	54,5	78,6	100	0	75,0	100	100	86,7
Number analysed	Number of included participants in each analysis	16	90,5 [50,0- 100]	88,0	94,7	72,7	92,9	82,6	100	100	100	50,0	53,3
Outcome & estimation	For each primary and secondary outcome, results for each group, and the estimated effect size and its precision	17a 1 [8	100 [80,0- 100]	100	94,7	100	92,9	95,7	100	100	100	100	80,0
	Absolute and relative effect sizes for binary outcomes	17b 4 6	44,2 [0– 69,6]	52,0	63,2	45,5	42,9	69,6	0	50,0	20,0	0	13,3
Ancillary analyses	Results of other analyses (subgroup and adjusted analyses, distinguishing pre-specified from exploratory)	18 5	0 [0- 50,0]	12,0	15,8	27,3	0	0	0	50,0	0	0	0
Harms	All important harms or unintended effects in each group	19 6	42,8[0– 60,0]	56,0	42,1	54,5	28,6	43,5	0	0	20,0	50,0	60,0
Discussion													
Limitations	Trial limitations (potential bias, imprecision)	20	82,4 [50,0– 100]	96,0	94,7	90,9	71,4	73,9	100	50,0	100	50,0	66,7
												(Col	(Continued)

PLOS ONE	DOI:10 1371/	iournal	pone.0128061	May 28, 2015
LOSONE	001.10.1371/	journai.	pone.0120001	way 20, 2013

	Item description	au məti	Percentage adherence of alljournals median+[Range]	(%) 22=n MOORLA	(%) e1=n ənicinə Medicinə n=19 (%)	(%) ft=n enicibeM executionensi	(%) \$1=14 (%)	Critical Care n=23 (%)	(%) t=n smustrotustion of the houring (%)	(%)⊁=n noitatiosus9Я	Pediatric Critical Care Medicine n=5 (%)	(%) z=u אססנא u=כ (%)	(%) čt=n soigoloisetsenA svieniM
Generalisability	Generalisability (external validity, applicability) of findings	21	75,6 [46,7– 100]	88,0	63,2	90,9	57,1	95,7	100	100	60,0	50,0	46,7
Interpretation	Interpretation consistent with results, balancing benefits and harms, and considering other relevant evidence	22	100 [100– 100]	100	100	100	100	100	100	100	100	100	100
Other info.													
Registration	Registration number and name of trial registry	23	50,0[0- 100]	68,0	57,9	36,4	85,7	100	0	50,0	40,0	50,0	6,7
Protocol	Where the full trial protocol can be accessed	24	0[0-9,1]	0	0	9,1	7,1	4,3	0	0	0	0	6,7
Funding	Sources of funding and other support, role of funders	25	97,9[0- 100]	100	94,7	81,8	100	95,7	100	100	100	0	40,0
Table 2 shows 11: per journal show t	Table 2 shows 119 randomised controlled trials published between January and December 2011. n, number of RCTs included per journal. Total values of all included journals and per journal show the percentage of adherence to the CONSORT Checklist items in median and [range]. All other values are presented in [%] of reported items per all RCTs	inuary a	and Decerr ems in mec	ber 2011 lian and [. n, numb range]. Al	er of RCT I other val	s include lues are p	d per jour	nal. Total in [%] of r	values of eported it	all include ems per a	ed jouma all RCTs	ls and

doi:10.1371/joumal.pone.0128061.t002

belonging to each journal. The denominator of the item 11b is shown for each analysis behind the value, since not all RCTs were blinded. The item description is an abbreviated

form, derived from the CONSORT statement 2010. AJRCCM: American Journal of Respiratory and Critical Care Medicine

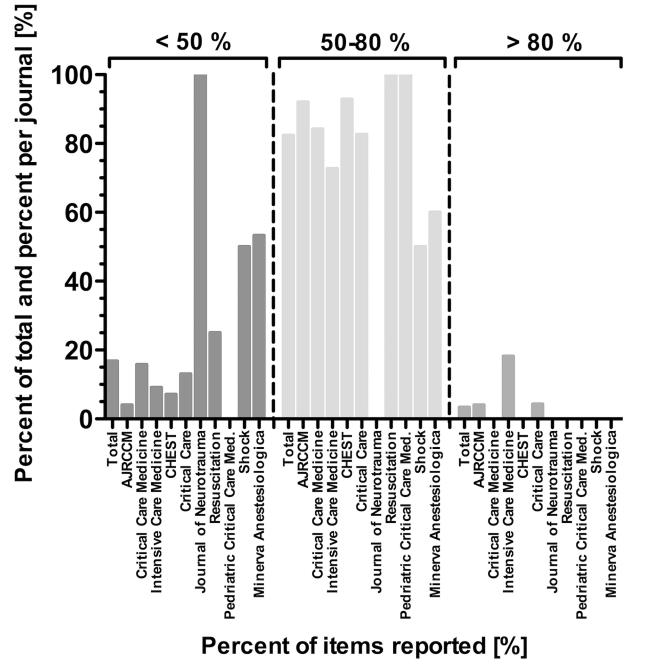
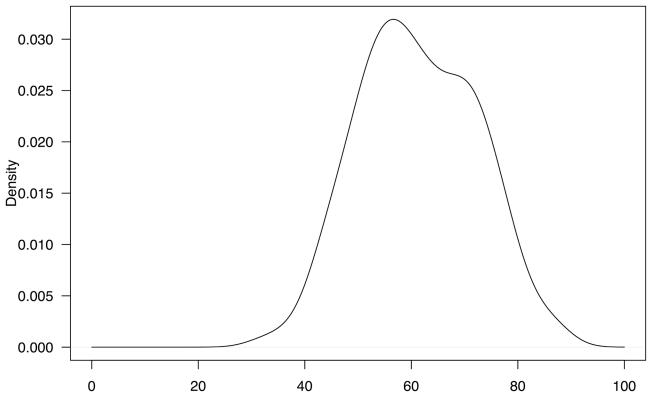


Fig 2. Overview of journals`adherence to CONSORT checklist items. Shown are three categories of adherence to the 37 respective 36 (in case of not applicability of item 11b) CONSORT checklist items: below 50%, between 50% and 80%, above 80%. Results are shown in percent per journal and of all assessed journals (total).

doi:10.1371/journal.pone.0128061.g002

by the Thomson Reuters journal citation report (via ISI Web of Knowledge). One previous review analysed papers restricted to one of the top ten journals (Intensive Care Medicine) and evaluated only three items of the CONSORT checklist [19]. They included RCTs until 2010 and there was no improvement of reporting quality after the former revision of the CONSORT statement 2001 [7].



RCT adherence to the CONSORT items [%]

Fig 3. Adherence of RCTs to CONSORT checklist. Kernel density estimation showing the percentage of the 37 respective 36 (in case of not applicability of item 11b) possible CONSORT items that were reported in 119 randomised controlled trials.

doi:10.1371/journal.pone.0128061.g003

PLOS

ONE

Some items of the CONSORT Checklist are mandatory for a methodological high quality RCT. These include, in our opinion, predefined objectives and hypotheses (2b), clear eligibility criteria (4a), pre-specified outcome parameter (6a), a sample size determination (7a), allocation concealment (9), blinding (11a), methods used for statistical analysis (12a), flow chart (13a), results for each outcome (17a), interpretation of the results (22) and limitations of the study (20). Considering these items among the other CONSORT Checklist items before launching a trial may help to improve the design, conduction and analysis of a trial [2].

In this retrospective analysis we revealed that in total, only slightly more than half (median and M-estimate of 61,1%) of the required CONSORT checklist items were reported, with a range of 33,3 to 86,5% per RCT. Our results underline recent results of three RCT-reportingquality analyses, which also analysed the adherence to all CONSORT items of the newest CONSORT Checklist. Elia et al. showed in total 41% adherence of trials published 2010 in the European Journal of Anaesthesiology [20], Ahmadzadeh et al. identified 74% of reported items in five high impact factor medical journals in 2011 and 2012 [21] and Münter et al. revealed 60% adherence in the top ten ranked anaesthesiology journals in 2011 [22].

We identified only two items (2a and 22), which were reported in every RCT. These items are essential for the performance of RCTs. In contrast only 55,5% of the RCTs were marked as "randomised" in the title, although it is known that literature search is frequently performed by screening the titles. However, 55.5% is much higher than the rate of 24–33% reported in previous assessments of the literature [10,19,20]. In contrast, pre-specified outcome parameters (6a)

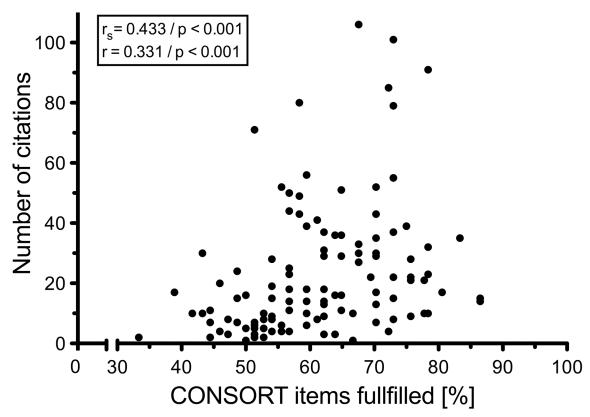


Fig 4. Correlation of RCT adherence to CONSORT checklist and citation frequency. Correlation of citation frequency from 01.01.2012–31.12.2014 and fulfilled CONSORT items of each RCT.

doi:10.1371/journal.pone.0128061.g004

PLOS ONE

were reported highly (96,6%). Previous analyses again identified lower reporting rates; only 53% of the RCTs reporting item 6a [10] and Elia et al. discovered a frequency of 48% [20]. Our previous analysis of the top ten journals in the category of anaesthesiology (2011) showed a reporting adherence to 6a of only 72% [22]. Exaggerated estimates of the intervention benefit are

Table 3. Journals' information.

Journal	IF 2011	Number of articles included (n)	Number of citations
American Journal of Respiratory and Critical Care Medicine	11,080	25	1101
Critical Care Medicine	6,330	19	455
Intensive Care Medicine	5,339	11	260
CHEST	5,250	14	241
Critical Care	4,607	23	424
Journal of Neurotrauma	3,654	1	8
Resuscitation	3,601	4	122
Pediatric Critical Care Medicine	3,129	5	36
Shock	2,848	2	22
Minerva Anestesiologica	2,656	15	69

List of included journals, journals' s impact factor, number of published RCTs in each journal and total number of citations assessed form 01.01.2012–31.12.2014 of the analysed RCTs per journal.

doi:10.1371/journal.pone.0128061.t003

likely in RCTs with inadequate conduction and reporting of blinding, sequence generation and allocation concealment [5,23]. Nevertheless, these items were rarely reported in our analysis (48,7%, 61,3% and 37% respectively). All three items show a widespread variety in other reporting-quality analyses (25–88%) [10,19,21,24,25].

A sample size calculation (item 7a) should be performed for every RCT beforehand to avoid ethically unnecessary exposure of participants in under powered studies [8,26]. Omitting reporting of sample size calculation hinders the readers from verifying the results of the trial. It is alarming, that this item was only reported in 39,5%, even lower than in the analyses of Latronico (43%) and Hopewell (44%) [10,19]. It seems that item 7a, 8a, 9 and 11a are significantly more frequently reported in RCTs published in general medicine journals with very high impact factors. A sample size calculation (item 7a) was reported in 82,6% of the analysed RCTs by Mills et al. and 62% in the analysis of Ahmadzadeh et al. [21,24]. It was assumed that the amount of reported CONSORT items is more frequent in general medicine journals than in specialty journals [10,24]. Charles et al. investigated the reporting frequency and the accuracy of the sample size calculation in RCTs published in six "high impact" medical journals [26]. They also found a much higher reporting frequency of this item 7a (95%). Of note there was a high discrepancy between the reporting frequency and the quality of the reported items for the sample size calculation. Only 34% reported all data, which enabled an accurate recalculation and showed correct assumptions for the sample size calculation. Interestingly, the recently published analysis of top ten anaesthesiology journals presented an 85% adherence to item 7a [22]. Similar to the analysis of Elia et al. [20], changes to methods (item 3b) and outcomes (item 6b) were reported less than 1%. Furthermore the reason for the trial termination (item 14b) was rarely (19,3%) reported in the results part of the most RCTs. In our opinion a lack of protocol changes should be reported for clarity. Similarly the reason for trial termination should be reported in each RCT. It cannot be excluded, that some researchers misinterpreted these items and thought to report them only, if there were some unexpected protocol deviations. Trial registration becomes more and more important for RCTs, as it may reduce publication bias and reveal changes to the pre-specified primary outcome variables of the trials [27]. Our analyses showed that 61,3% of the RCTs were registered. This is obviously more than in the analysis of Hopewell et al. (9%) [10], but lower compared to Ahmadzadeh et al. (76%) [21]. Of note, high quality of reporting does not exclude a trial conducted with strong bias [28]. Furthermore the lack of report in the methods does not always mean inadequate methodology [29].

It remains unclear why no article has reported more than 90% of the CONSORT items. This raises the question, whether the CONSORT statement requires a too high reporting standard or if CONSORT is consciously neglected aiming to conceal trial's inadequacies [9]. Nevertheless, CONSORT addresses minimum criteria that were established evidence based by the CONSORT Group [9]. According to other analyses [10,16,19–22], we recommend the strictly adherence to the CONSORT statement for every RCT in the future. Even, if the journals have limitations for the maximum of used words in the article, the CONSORT items should be addressed at least in supplemental data. This would minimize reporting of biased results [2] and enable an easier comparison of RCTs for the readers. A mandatory totally completed CONSORT checklist at the submission process and an endorsement by funding agencies, would facilitate achieving this aim.

Limitations

Our study has some limitations. First, the analysis was restricted to the year 2011. We decided to analyse that year, as the latest CONSORT statement revision was published in March 2010 [8,9]. This selection might have introduced the risk of overlapping between the publication of

the latest CONSORT revision and the manuscripts, published early in 2011, but submitted before March 2010. Of note, the cornerstones of the CONSORT statement existed already since twelve years and the most items of the current checklist were already present since their revision in 2001 [7]. Hence we cannot exclude that the reporting quality in the field of critical care medicine has not already improved since 2012. Further investigations are required to continually appraise whether there is a trend to improvement of adherence to the CONSORT statement in critical care medicine articles. A second limitation is our journal selection. To our opinion, it was the most objective way to choose them from the ISI Web of Knowledge as described by Altman [30]. There were 26 journals indexed in the category of critical care medicine in 2011, and we decided to make the cut off after the top-ten journals, for feasibility reasons. Including the journals according to their impact factor may have induced a selection bias and does not exclude that critical care medical journals with lower impact factors provide the same or different reporting quality [26]. Furthermore the amount of RCTs per journal was unequally distributed and the Journal of Neurotrauma and the journal Shock have published significantly less RCTs than the other journals. This has to be taken in account when considering our overall result of this analysis. Another limitation is, that we did not contact the authors to obtain the study protocols or information about any unplanned changes during the trial conduction or analyses. Only one trial had published their study protocol online available. Therefore we have assigned non-adherence for the respective items if changes were not reported in the articles.

Conclusions

We revealed, in the top-ten impact factor weighted journals of critical care medicine, a poor median proportion of 61,1% reported CONSORT items per RCT with a range from 33,3–86,5%. Further investigations reviewing reporting quality improvement in the category of critical care medicine are absolutely required.

Supporting Information

S1 Checklist. STROBE checklist. (DOCX)

S1 Table. Defaults for assigning the CONSORT checklist items. (DOCX)

Acknowledgments

We would like to thank Dr. Robert D. Sanders, (Department of Anaesthesiology, University of Wisconsin School of Medicine and Public Health, USA) for his helpful comments and language editing of our manuscript.

Author Contributions

Conceived and designed the experiments: AS SS RR TS MC. Performed the experiments: AS SS MC. Analyzed the data: AS SS TS RR MC. Contributed reagents/materials/analysis tools: AS SS TS RR MC. Wrote the paper: AS SS TS RR MC.

References

 Sibbald B, Roland M. Understanding controlled trials. Why are randomised controlled trials important? BMJ. 1998; 316:201. PMID: <u>9468688</u>

- Moher D. CONSORT: An evolving tool to help improve the quality of reports of randomized controlled trials. Consolidated standards of reporting trials. JAMA. 1998; 279:1489–1491. PMID: 9600488
- Jüni P, Altman DG, Egger M. Systematic reviews in health care: Assessing the quality of controlled clinical trials. BMJ. 2001; 323:42–46. PMID: <u>11440947</u>
- Moher D, Pham B, Jones A, Cook DJ, Jadad AR, Moher M, et al. Does quality of reports of randomised trials affect estimates of intervention efficacy reported in meta-analyses? Lancet. 1998; 352:609–613. PMID: <u>9746022</u>
- Savović J, Jones H, Altman D, Harris R, J ni P, Pildal J, et al. Influence of reported study design characteristics on intervention effect estimates from randomised controlled trials: Combined analysis of metaepidemiological studies. Health Technol Assess. 2012; 16:1–82.
- Begg C, Cho M, Eastwood S, Horton R, Moher D, Olkin I, et al. Improving the quality of reporting of randomized controlled trials: The CONSORT statement. JAMA. 1996; 276:637–639. PMID: <u>8773637</u>
- Moher D, Schulz KF, Altman DG, CONSORT. The CONSORT statement: Revised recommendations for improving the quality of reports of parallel group randomized trials. BMC Med Res Methodol. 2001; 1:2. PMID: <u>11336663</u>
- Moher D, Hopewell S, Schulz KF, Montori V, Gøtzsche PC, Devereaux PJ, et al. CONSORT 2010 explanation and elaboration: Updated guidelines for reporting parallel group randomised trials. J Clin Epidemiol. 2010; 63:e1–37. doi: 10.1016/j.jclinepi.2010.03.004 PMID: 20346624
- Schulz KF, Altman DG, Moher D, CONSORT Group. CONSORT 2010 statement: Updated guidelines for reporting parallel group randomised trials. BMJ. 2010; 340:c332. doi: <u>10.1136/bmj.c332</u> PMID: <u>20332509</u>
- Hopewell S, Dutton S, Yu L-M, Chan A-W, Altman DG. The quality of reports of randomised trials in 2000 and 2006: Comparative study of articles indexed in pubmed. BMJ. 2010; 340:c723. doi: <u>10.1136/bmj.c723</u> PMID: <u>20332510</u>
- Plint AC, Moher D, Morrison A, Schulz K, Altman DG, Hill C, Gaboury I. Does the CONSORT checklist improve the quality of reports of randomised controlled trials? A systematic review. Med J Aust. 2006; 185:263–267. PMID: <u>16948622</u>
- Gray R, Sullivan M, Altman DG, Gordon-Weeks AN. Adherence of trials of operative intervention to the CONSORT statement extension for non-pharmacological treatments: A comparative before and after study. Ann R Coll Surg Engl. 2012; 94:388–394. doi: <u>10.1308/003588412X13171221592339</u> PMID: 22943327
- Geha NN, Moseley AM, Elkins MR, Chiavegato LD, Shiwa SR, Costa LOP. The quality and reporting of randomized trials in cardiothoracic physical therapy could be substantially improved. Respir Care. 2013; 58:1899–1906. doi: <u>10.4187/respcare.02379</u> PMID: <u>23592789</u>
- 14. Hopewell S, Altman DG, Moher D, Schulz KF. Endorsement of the CONSORT statement by high impact factor medical journals: A survey of journal editors and journal 'instructions to authors'. Trials. 2008; 9:20. doi: 10.1186/1745-6215-9-20 PMID: 18423021
- von Elm E, Altman DG, Egger M, Pocock SJ, Gøtzsche PC, Vandenbroucke JP, STROBE Initiative. The strengthening the reporting of observational studies in epidemiology (STROBE) statement: Guidelines for reporting observational studies. J Clin Epidemiol. 2008; 61:344–349. doi: <u>10.1016/j.jclinepi.</u> <u>2007.11.008</u> PMID: <u>18313558</u>
- Turner L, Shamseer L, Altman DG, Weeks L, Peters J, Kober T, et al. Consolidated standards of reporting trials (CONSORT) and the completeness of reporting of randomised controlled trials (rcts) published in medical journals. Cochrane Database Syst Rev. 2012; 11:MR000030. doi: <u>10.1002/14651858</u>. <u>MR000030.pub2</u> PMID: <u>23152285</u>
- 17. Huber PJ. Robust estimation of a location parameter. The Annals of Mathematical Statistics. 1964; 35:73–101.
- 18. Silverman BW. Density estimation for statistics and data analysis. Boca Raton: Chapman & Hall/CRC; 1998.
- Latronico N, Metelli M, Turin M, Piva S, Rasulo FA, Minelli C. Quality of reporting of randomized controlled trials published in intensive care medicine from 2001 to 2010. Intensive Care Med. 2013; 39:1386–1395. doi: <u>10.1007/s00134-013-2947-3</u> PMID: <u>23743522</u>
- 20. Elia N, Tramèr MR. Adherence to guidelines for improved quality of data reporting: Where are we today? European Journal of Anaesthesiology (EJA). 2011; 28:478–480. doi: <u>10.1097/EJA.</u> <u>0b013e3283461868</u> PMID: <u>21659804</u>
- Ahmadzadeh J, Rezaeian S, Mobaraki K. The quality of the reporting of randomized controlled trials after CONSORT statement in the prestigious journals. Shiraz E Medical Journal. 2013; 14:130–138.

- Münter NH, Stevanovic A, Rossaint R, Stoppe C, Sanders RD, Coburn M. CONSORT item adherence in top ranked anaesthesiology journals in 2011: A retrospective analysis. Eur J Anaesthesiol. 2015; 32:117–125. doi: 10.1097/EJA.00000000000176 PMID: 25387297
- Schulz KF, Chalmers I, Hayes RJ, Altman DG. Empirical evidence of bias: Dimensions of methodological quality associated with estimates of treatment effects in controlled trials. JAMA. 1995; 273:408– 412. PMID: 7823387
- Mills EJ, Wu P, Gagnier J, Devereaux PJ. The quality of randomized trial reporting in leading medical journals since the revised CONSORT statement. Contemp Clin Trials. 2005; 26:480–487. PMID: <u>16054580</u>
- 25. To MJ, Jones J, Emara M, Jadad AR. Are reports of randomized controlled trials improving over time? A systematic review of 284 articles published in high-impact general and specialized medical journals. PLoS One. 2013; 8:e84779. doi: 10.1371/journal.pone.0084779 PMID: 24391973
- Charles P, Giraudeau B, Dechartres A, Baron G, Ravaud P. Reporting of sample size calculation in randomised controlled trials: Review. BMJ. 2009; 338:b1732. doi: <u>10.1136/bmj.b1732</u> PMID: <u>19435763</u>
- Wager E, Elia N. Why should clinical trials be registered? European Journal of Anaesthesiology (EJA). 2014; 31:397–400. doi: <u>10.1097/EJA.0000000000084</u> PMID: <u>24992600</u>
- Dechartres A, Charles P, Hopewell S, Ravaud P, Altman DG. Reviews assessing the quality or the reporting of randomized controlled trials are increasing over time but raised questions about how quality is assessed. J Clin Epidemiol. 2011; 64:136–144. doi: 10.1016/j.jclinepi.2010.04.015 PMID: 20705426
- Hill CL, LaValley MP, Felson DT. Discrepancy between published report and actual conduct of randomized clinical trials. J Clin Epidemiol. 2002; 55:783–786. PMID: <u>12384192</u>
- Altman DG. Endorsement of the CONSORT statement by high impact medical journals: Survey of instructions for authors. BMJ. 2005; 330:1056–1057. PMID: <u>15879389</u>