

Mapping Stripe Rust Resistance in a BrundageXCoda Winter Wheat Recombinant Inbred Line Population

Austin J. Case¹, Yukiko Naruoka¹, Xianming Chen², Kimberly A. Garland-Campbell², Robert S. Zemetra³, Arron H. Carter¹*

1 Department of Crop and Soil Science, Washington State University, Pullman, Washington, United States of America, 2 Wheat Genetics, Quality, Physiology, and Disease Research Unit, Agricultural Research Service, United States Department of Agriculture, Pullman, Washington, United States of America, 3 Department of Crop and Soil Science, Oregon State University, Corvallis, Oregon, United States of America

Abstract

A recombinant inbred line (RIL) mapping population developed from a cross between winter wheat (Triticum aestivum L.) cultivars Coda and Brundage was evaluated for reaction to stripe rust (caused by Puccinia striiformis f. sp. tritici). Two hundred and sixty eight RIL from the population were evaluated in replicated field trials in a total of nine site-year locations in the U.S. Pacific Northwest. Seedling reaction to stripe rust races PST-100, PST-114 and PST-127 was also examined. A linkage map consisting of 2,391 polymorphic DNA markers was developed covering all chromosomes of wheat with the exception of 1D. Two QTL on chromosome 1B were associated with adult plant and seedling reaction and were the most significant QTL detected. Together these QTL reduced adult plant infection type from a score of seven to a score of two reduced disease severity by an average of 25% and provided protection against race PST-100, PST-114 and PST-127 in the seedling stage. The location of these QTL and the race specificity provided by them suggest that observed effects at this locus are due to a complementation of the previously known but defeated resistances of the cultivar Tres combining with that of Madsen (the two parent cultivars of Coda). Two additional QTL on chromosome 3B and one on 5B were associated with adult plant reaction only, and a single QTL on chromosome 5D was associated with seedling reaction to PST-114. Coda has been resistant to stripe rust since its release in 2000, indicating that combining multiple resistance genes for stripe rust provides durable resistance, especially when all-stage resistance genes are combined in a fashion to maximize the number of races they protect against. Identified molecular markers will allow for an efficient transfer of these genes into other cultivars, thereby continuing to provide excellent resistance to stripe rust.

Citation: Case AJ, Naruoka Y, Chen X, Garland-Campbell KA, Zemetra RS, et al. (2014) Mapping Stripe Rust Resistance in a BrundageXCoda Winter Wheat Recombinant Inbred Line Population. PLoS ONE 9(3): e91758. doi:10.1371/journal.pone.0091758

Editor: Liuling Yan, Oklahoma State University, United States of America

Received November 7, 2013; Accepted February 14, 2014; Published March 18, 2014

Copyright: © 2014 Case et al. This is an open-access article distributed under the terms of the Creative Commons Attribution License, which permits unrestricted use, distribution, and reproduction in any medium, provided the original author and source are credited.

Funding: This project was supported by Washington State University Hatch Project 0232, the Washington Grain Alliance, and the National Research Initiative Competitive Grants CAP project 2011-68002-30029 from the USDA National Institute of Food and Agriculture. The funders had no role in study design, data collection and analysis, decision to publish, or preparation of the manuscript.

1

Competing Interests: The authors have declared that no competing interests exist.

- * E-mail: ahcarter@wsu.edu
- m Current address: Department of Plant Pathology, University of Minnesota, St. Paul, Minnesota, United states of America

Introduction

Wheat (*Triticum* spp.) is a staple crop for more than one third of the world population [1]. Due to its intense cultivation, wheat has numerous disease challenges, the most destructive and wide spread of which are the rusts, caused by *Puccinia* spp. [2]. Wheat stripe rust (also known as yellow rust), caused by *Puccinia striiformis* Westend. f. sp. *tritici* Erikss. (*Pst*), is a destructive foliar disease affecting wheat production in many growing regions throughout the world [3–4]. In the United States (U.S.), stripe rust frequently causes severe damage west of the Rocky Mountains, but is a growing problem in other parts of the country [5]. Historically, the Pacific Northwest (PNW) region of the U.S. has had the most severe epidemics of stripe rust. In this region mild winters followed by cool wet springs and dry cool summers provide ideal conditions for stripe rust infection and survival [4–5].

Stripe rust is composed of diverse populations of many different races which exhibit a complex range of virulence and avirulence patterns when screened against a standard set of differential wheat genotypes [5–7]. The evolution of new races can rapidly render

previously resistant cultivars susceptible, leading to severe and widespread epidemics. Such was the case of the stripe rust epidemics of the early 2000's when new races with virulence combinations ($\Upsilon r \theta$ and $\Upsilon r \theta$) that had never previously been reported in the U.S. appeared, causing multimillion dollar losses [3], [8]. However, winter wheat losses were minimal because major cultivars grown in the PNW had durable non race-specific resistance and were not affected by new virulent races [3], [5], [6].

Resistance to stripe rust can be categorized into two basic types, all-stage resistance (also known as seedling resistance) and adult-plant resistance. All-stage resistance is typically race specific providing protection from only a defined set of races [5]. It is expressed at high levels throughout the plant's growth stages and is inherited qualitatively. This race specific interaction closely follows the gene-for-gene model described by Flor [9]. However, this form of resistance can be instable with the average effective life span of a single all-stage resistance gene of 3.5 years [4–5]. Currently the main all-stage resistance genes which are used in breeding programs and are effective against all currently identified races

in the U.S. are Yr5, Yr15 and Yr45 [3], [8], [10]. Pyramiding multiple genes together can prolong the effective life span of allstage resistance genes providing greater stability [8]. In contrast to all-stage resistance, adult-plant resistance is expressed primarily during later stages of plant growth and is usually a non-race specific resistance [5]. High-temperature adult-plant resistance (HTAP) is characterized by susceptible reactions during seedling stages under low temperatures followed by increased resistance as plants mature and weather becomes warm [5], [11–12]. HTAP resistance is globally distributed in many wheat cultivars and has been shown to provide durable resistance for more than 40 years [4], [13–14]. This type of resistance has been shown to be quantitatively inherited and there has been success in mapping and identifying quantitative trait loci (QTL) associated with HTAP resistance [15-20]. Identifying genetic markers linked to stripe rust resistance genes greatly enhances the ability of resistance to be quickly introgressed into breeding material using marker-assisted selection [4].

The soft white winter wheat (*T. aestivum* L.) mapping population created from the cross 'Brundage' (PI 599193) by 'Coda' (PI 594372) at the University of Idaho has been used to map several traits including *Pch1* resistance to eyespot caused by *Oculimacula yallundae* [21], Cephalosporium stripe caused by *Cephalosporium gramineum* [22], and the *compactum* locus [23]. The population also segregates for resistance to stripe rust. Therefore, we hypothesized that Coda carries a high level of heritable resistance to stripe rust and this resistance is likely conferred by one or more genes, which can be identified by QTL mapping. The objective of this study was to map QTL for stripe rust resistance and determine the relationship between identified QTL and known genes for stripe rust resistance. In the following work we report the successful identification of several stripe rust resistance QTL and hypothesize their origin and implications in breeding for rust resistance.

Materials and Methods

Ethics Statement

No permits were necessary to conduct reported field experiments. Stripe rust is a naturally occurring plant pathogen in the reported environments. No exotic cultures of the pathogen were use and as such permits were not required to conduct described research. Research was conducted on land owned by Washington State University or by the University of Idaho. No protected species were sampled. No animal subjects were used in described research. All experiments reported in this manuscript comply with all federal, state and university rules and regulations.

Plant material

Brundage is a soft white winter wheat cultivar adapted to the growing conditions of the PNW with the pedigree 'Stephens' (CItr 17596)/'Geneva' (PI 505819) [24]. Brundage is weakly resistant to stripe rust. 'Brundage 96' (PI 631486) is a reselection out of Brundage for better stripe rust resistance [25]. The recombinant inbred line (RIL) population was developed using the original Brundage. Coda is a soft white winter club wheat cultivar, with pedigree 'Tres' (CItr 17917//'Madsen' (PI511673)/'Tres' [26]. Coda is adapted to growing conditions in the PNW and has strong stripe rust resistance. This RIL population was created at the University of Idaho where, after the initial cross was made, the F₁ was allowed to self-pollinate and then single-seed descent carried the population to the $F_{6:7}$ generation, from which 268 lines were derived [21-23]. Included in this trial were both parents and the stripe rust susceptible check WA7821. Parental seed material for this experiment was derived from the original plants used to create the population. Brundage and Coda are both heterogeneous cultivars, as they were selected from mid-generation headrows. For example, the row that was selected for the cultivar Coda was heterozygous for the *Pch1* gene, and heterogeneity of plants exists within the cultivar of either carrying the *Pch1* gene or not. Therefore, care was taken to ensure that the Brundage and Coda seed used in crossing to develop the population was maintained, and only seed from the original parental lines were used for any future analysis of the parents.

Stripe rust screening

Stripe rust evaluation was conducted in a total of nine site-year locations: Whitlow Farm near Pullman, WA in 2006 (wl06) and 2010 (wl10), Mount Vernon, WA in 2006 (mv06) and 2010 (mv10), the Parker Farm, near Moscow, ID in 2010 (ui10) and 2011 (uil1), the Spillman Agronomy Farm near Pullman, WA in 2010 (pu10) and 2011 (pu11), and Central Ferry Farm in southcentral Washington in 2010 (cf10). The locations in Pullman, WA; Moscow, ID; and Mount Vernon, WA are rain fed locations and Central Ferry, WA is irrigated. Mount Vernon, WA is located in the high rainfall area west of the Cascade Mountain range whereas the others are in the semi-arid wheat producing areas east of the Cascade Mountain range. Plots were sown in the fall and maintained according to common commercial winter wheat production practices of the region. Plots at Spillman Agronomy Farm and at Central Ferry Farm consisted of five grams of seed sown into 1 m-rows spaced 35 cm apart. Hand planted seed hills of five grams of seed per hill spaced 30 cm apart were evaluated at Whitlow Farm, Mount Vernon, and Parker Farm. Trials were designed as a randomized complete block with three replications per trial except for wl06 and mv06 which were unreplicated and pull which had only two replicates.

Stripe rust evaluation was conducted under naturally occurring stripe rust infection. The susceptible winter wheat line WA7821 was used as an inoculum spreader and was planted evenly every 20 plots throughout the trials as well as surrounding them to ensure uniform stripe rust infection. The population was scored for stripe rust using infection type (IT) rating, scale of zero to nine [27], and disease severity (DS) rating of percent leaf area in the row infected, using the modified Cobb Scale as suggested by Peterson et al. [28]. Data was collected every three to seven days based on disease progression. Disease rating evaluation started when DS became relatively uniform on the susceptible check WA7821 and continued until active infection was no longer observed.

Race specificity at the seedling stage was investigated by inoculating 268 RILs and parental lines in the greenhouse with stripe rust races PST-100, PST-114 and PST-127 [6]. Plants were planted in 96 well trays filled with #1 Sunshine Mix (Sun Gro Horticulture, Bellevue, WA). Seedlings were inoculated at the three to five leaf stage with urediniospores suspended in isoparaffin oil. After inoculation plants were placed in a dew chamber (Percival Scientific, Inc, Perry, IA) at 100% humidity in the dark for 24 h at 10°C. Plants were then moved to a growth room set at a diurnal temperature cycle of 4°C at night and 20°C at day with a 16 h photoperiod [29]. At 20 days after inoculation the plants were scored based on IT rating scale as described above, where a score of three or less was considered resistant.

Seedling and adult plant greenhouse tests performed by Dr. Chen rated Coda as resistant to all races tested as both a seedling and adult-plant (Dr. Xianming Chen personal communication, December 4, 2012). Races tested included PST-37, PST-45, PST-100, PST-114, PST-116, and PST-127, which collectively represent virulence to differentials one through twenty, with the exception of differential seven possessing $\Upsilon r5$ [6]. In the same tests

Brundage 96, a derivative of Brundage, was rated as resistant or moderately resistant to PST-45 and intermediate to PST-114.

Data analysis

For both IT and DS, data were analyzed based on the reading of the individual RIL, averaged over replicates, when both the susceptible check and parental lines were showing uniform symptoms throughout the trial. Mean (average within a location) and grand mean (average over all locations) DS and IT values were calculated for all RILs and parents. Statistical analysis of variance of IT and DS mean values was conducted within each environment using SAS v9.1 (SAS Institute, Raleigh, NC). The Proc GLM procedure was used to test the genotype effect as well as replication by genotype interaction. Residuals were normally distributed and apart from skewness, the data fits the assumptions for the method of analysis. SAS code provided by Holland et al. [30] was used to calculate the broad-sense heritability (H²), using the formula $H^2 = Var(G)/Var(P)$ (where Var(G) is the genotypic variance and Var(P) is phenotypic variance). Because this population was inbred, the broad sense heritability consists mainly of additive and epistatic effects and provides an upper limit to narrow sense heritability. Broad-sense heritability was calculated for each location for IT and DS separately.

Genotyping

The Brundage by Coda population has previously been genotyped using SSR (simple sequence repeat; Xbare, Xpsp, Xwme, Xgwm, Xgdm) and DArT (Diversity Array Technology; wPt) genetic markers as described in Quincke et al. [22], Johnson et al. [23] and Leonard et al. [21]. Single nucleotide polymorphism (SNP) markers (Xiwa) were evaluated on the population using the Illumina GoldenGate assay as described by Akhunov et al. [31] and Cavanagh et al. [32]. A total of 1,984 polymorphic SNP markers were identified.

An initial QTL analysis (see below for procedure) identified significant regions of the genome that were associated with stripe rust resistance. A search on GrainGenes (http://wheat.pw.usda. gov) for additional SSR markers that have been previously determined to be in regions of the genome that were of interest was conducted. These markers were then screened on the population using the following conditions. Genomic DNA was extracted from 30-50 mg of fresh leaf tissue as described by Riera-Lizarazu et al. [33]. Marker sequences and annealing PCR temperatures were used as recommended on GrainGenes. PCR primers were synthesized to include the M13-tail on the forward primer [34]. The reaction mixture was a total of 12 µl consisting of 120 ng of template DNA, 1.2 μl 10× Mg-free PCR buffer (New England Biolabs, Ipswich, MA), 1.0 Uof Taq DNA polymerase, 1.0 mM of MgCl₂ (Fermentas, Glen Burnie, MD), 200 µM dNTP (New England Biolabs, Ipswich, MA), 0.05 µM M13-tailed forward primer, 0.25 µM reverse primer, and 0.20 µM appropriate M13-tailed fluorophore for the use with the ABI 3730×l DNA Analyzer (Applied Biosystems, Foster City, CA). PCR amplification conditions were as follows: 5 min initial denaturation at 94°C followed by 42 cycles of 1 min of denaturation at 94°C, 1 min of annealing at 50-65°C (according to primer Tm) and 1 min extension at 72°C, with a final extension step of 10 min at 72°C.

Map construction and QTL analysis

A chi-squared test was performed to test for segregation distortion of markers with an expected ratio of 1:1. Linkage map construction was performed using Join Map v4.0 [35] and maximum likelihood mapping was performed to order linked markers. Linkage groupings were created using the "Create

Groups Using the Groupings Tree" tool and linkage groups were selected based on a minimum LOD score of 4. Marker distances were calculated using default estimation parameters described in Van Ooijen [35]. Linkage group identity and order were assigned based on evaluation of similarities to published linkage maps available in GrainGenes (http://wheat.pw.usda.gov) and the SNP consensus map of Cavanagh et al. [32]. Map distances were calculated in cM units with the Haldane mapping estimation function [36], which was then recalculated to Kosambi [37] units once imported into WinQTLCart v2.5 [38–39].

QTL analysis was undertaken with WinQTLCart v2.5 software. Composite interval mapping [40–41] was performed with forward and backward stepwise regression to identify QTL, using a window size of 10 cM, a probability in and out of 0.1, five control markers and a walk speed of 1 cM. QTL were identified for the mean IT and DS values within each environment and for the IT and DS values calculated over environments. Seedling reaction data was imported as binary data for RIL IT as either 1 resistant or 8 susceptible. Significant LOD threshold values were defined using a permutation test with 1,000 permutations. QTL positions were identified based on peak LOD score for grand mean DS values and IT position was based on average peak position and peak LOD scores for individual locations at that position. QTL confidence intervals were established based on a one-LOD drop off from the QTL peak position [42].

Linkage map figures were generated using Map Chart v2.2 [43]. WinQTLCart v2.5 provided parental effect calculations and R² values. The two major loci controlling seedling resistance on chromosome 1B had an effect on the significance of other markers for adult plant resistance. In order to control for these large seedling resistance effects, mixed model analysis was performed using SAS Proc Mixed for each previously identified significant marker. In these models, the markers Xiwa7298 at 1B.1 and Xiwa7480 at 1B.2 were considered to be fixed because they were consistently the markers in the interval that had the greatest effect for seedling resistance for both IT and DS scores. The reduced model included the only fixed effect markers Xiwa7298 and Xiwa7480 while the full model included those fixed effects plus a random effect for a single different marker. Adjusted R² values were calculated for each marker as:

ADJ
$$R^2 = (S^2_{RED} - S^2_{FULL})/S^2_{RED}$$

where S^2_{RED} = the residual variance from the reduced model and S^2_{FULL} = the residual variance from the he full model. A Tukey's mean separation test of IT and DS mean values was performed on RILs grouped according to which QTL combination they carried using SAS Proc GLM means Tukey procedure.

Results

Stripe rust evaluation

Significant stripe rust infection was observed in the field at all locations. The IT and DS values of the stripe rust susceptible spreader line WA7821 ranged from six to eight and 40 to 100%, respectively. The resistant parent Coda was observed to have lower scores compared to the susceptible parent Brundage at all locations, except for uil1 where they had similar scores. At all locations the mean of IT (except uil1) and DS values for all RILs were greater than that of the resistant parent Coda (Figure S1). A significant genotype effect was observed (P<0.0001) for both IT and DS at all locations (Table S1 and S2). The distribution of RIL grand mean IT and DS values for field data are skewed toward resistant (Figure 1). IT and DS mean values were strongly

correlated (R² = 0.88); however, the distribution of DS values was more skewed toward resistant than that of IT. Broad sense heritability of IT mean values for all locations ranged from 0.54 to 0.81 and 0.49 to 0.92 for DS mean values (Table S1 and S2). Trials in 2006 were unreplicated and therefore heritability estimates were not possible. The most predominate races in 2006 in Mount Vernon were PST-25 followed by PST-100; in Pullman the population was equally represented by PST-100 and PST-115 [6]. In 2010, the most common race in Mt Vernon was PST-35 whereas in Eastern Washington it was predominantly PST-139/PST-127 with some PST-137. In 2011 the most prevalent race in Pullman was PST-143 (http://striperust.wsu.edu/races/stripe-rust-race-data.html).

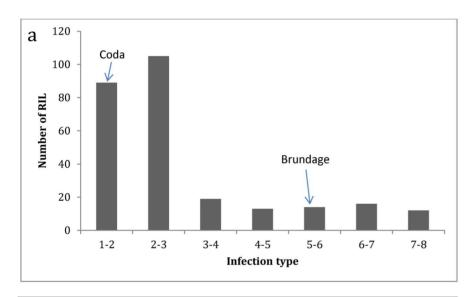
Genetic linkage map construction

The population was genotyped with a total of 2,391 polymorphic DNA markers including 1,984 SNP, 232 DArT and 175 SSR markers. A total of 2,144 markers were mapped to 32 discrete linkage groups (significant linkage groups are presented in Figure S2). The map had a total map length of 3,294.2 cM with an

average interval distance of 1.54 cM. These 32 linkage groups were identified based on homology to published maps using a GrainGenes search and comparison to a consensus map developed by Cavanagh et al [32]. All chromosomes, with the exception of 1D, were represented with one or more linkage groups. The average linkage group length was 102.9 cM. These 32 groups were used in whole genome QTL scans.

QTL analysis

Composite interval mapping was used to scan the genome for QTL associated with IT and DS mean values for each location as well as the grand mean. QTL were identified on chromosomes 1B, 3B, 5B and 5D (Table 1). A major QTL was found on 1B that was significantly associated with mean IT and DS mean values in all locations as well as in seedling reaction to race PST-100 (LOD 16.0) and PST-127 (LOD 48.6) (Table 1; Figure 2). The resistant allele was inherited from Coda and was given the designation QYrco.wpg-1B.1 (Coda designated as co). This QTL accounts for 50% of the phenotypic variation when averaged over all field locations and decreased IT values by 26%. A second significant



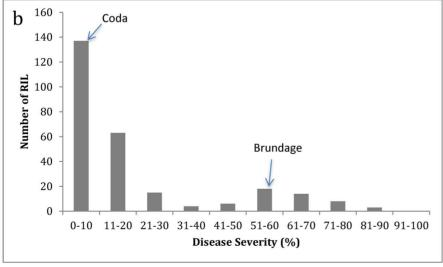


Figure 1. Distribution of infection in the Brundage by Coda RIL population. Distribution of: (a) infection type (IT) and (b) disease severity (DS) grand mean (averaged over all locations) values. Arrows indicate resistant parent (Coda) and susceptible parent (Brundage) score groups. doi:10.1371/journal.pone.0091758.g001

Coda derived QTL on chromosome 1B was also detected in three field locations and in seedling reaction to race PST-100 and PST-114 and accounts for an average of 12% of the phenotypic variation. This QTL was named QYrco.wpg-1B.2 and appears to be race specific. Two QTL were detected on chromosome 3B in response to IT and DS mean values. The resistant alleles for the 3B QTL were inherited from Brundage and designated QYrbr.wpg-3B.1 and QYrbr.wpg-3B.2 (Brundage designated as br) (Figure 2). QYrbr.wpg-3B.1 was found in every location in response to both IT values and DS values (with the exception of Moscow field trials) whereas QYrbr.wpg-3B.2 was never detected in 2011 or in Central Ferry in 2010. Averaged over all locations, QYrbr.wpg-3B.1 had a LOD score of 11.0, but only accounted for 5% of the phenotypic variation. Adjusted R² values showed a similar value of 5%. Similarly, QYrbr.wpg-3B.2 only accounted for 2 and 3% of the phenotypic variation for IT and DS, and had a LOD score of 18.2 and 20.2, respectively. Neither of the 3B QTL was detected in seedling reactions, indicating they are adult plant resistance OTL with weak avirulence to current field race populations. One Coda derived QTL was found on chromosome 5B and as was given the designation QYrco.wpg-5B. This QTL was detected in response to IT mean values in all locations except for Pullman in 2011 and DS mean values at all locations except for Moscow and Pullman in 2011. QYrco.wpg-5B, averaged over all field locations, had a LOD value of 17.5, and only accounted for 3.4% of the phenotypic variation, probably due to the large effect of the 1B QTL. When taking into account the 1B QTL, the phenotypic variation accounted for by this locus only increased to 4.3%. Additionally, the adjusted R² values indicated that the two Mount Vernon locations were no longer significant for IT values (Table 1). This is probably due to the unique race structure of Mount Vernon, which is different than the other tested locations. Interestingly though, these locations were still significant for DS, whereas the Whitlow and Moscow 2010 were no longer significant for DS mean values. QYrco.wpg-5B was not detected in seedling reaction and appears to be an adult plant resistance QTL. A final QTL was detected on chromosome 5D for seedling reaction to PST-114 only. This QTL was named QYrbr.wpg-5D and appears to be a seedling resistance gene. This QTL had a LOD score of 7.9 and accounted for 12% of the phenotypic variation.

Linkage of QTL with SSR markers mapped by physical mapping using deletion bins places QTL on chromosome 1B on the short arm (bin C-1BS10-0.50), and QTL on 3B (bin C-3BL2-0.22), 5B (bin 5BL1-0.55-0.75) and 5D (bin c-5DL1-0.60) on the long arm [44]. Haplotype analysis suggested that QYrco.wpg-1B.1 is Coda derived and shared a haplotype with Tres whereas QYrco.wpg-1B.2 is also Coda derived but haplotype analysis indicates it is derived from Madsen. Data was not available for haplotype analysis of QYrbr.wpg-5D. QYrbr.wpg.3B.1 and QYrbr.wpg-3B.2 are Brundage derived and shared a haplotype with Stephens. QYrbr.wpg-5B is Coda derived and shared a haplotype with both Madsen and Coda.

Effect of QTL

To assess how different QTL and QTL combinations affect the adult plant IT and DS values for the population, each RIL within the population was categorized based on its QTL complement (Table 2). RILs with no QTL for stripe rust resistance were found to have higher IT and DS values than the resistant parent Coda, but not the susceptible parent Brundage. Tukeys mean separation test showed significant differences (P<0.05) between QTL groupings. QYrbr.wpg-5D was only found in reaction to seedling infection and therefore was excluded from this analysis. Lines carrying QYrco.wpg-1B.1 in combination with any other QTL

(except QYrbr.wpg.3B.1) were not significantly different from each other, but were significantly different than QYrco.wpg-1B.1. Interestingly, QYrco.wpg-1B.1 in combination with QYrbr.wpg.3B.1 demonstrated a 16 and 36% increase in IT severity and DS percentage, respectively. Additionally, QYrbr.wpg.3B.1 with QYrco.wpg-1B.2 or QYrco.wpg-5B had the highest IT and DS mean values, and were significantly higher than with either QYrco.wpg-1B.2 or QYrco.wpg-5B alone. It appears that QYrbr.wpg.3B.1in combination individually with other genes actually increase the mean severity values of those lines. The exception is lines carrying both QYrbr.wpg.3B.1 and QYrbr.wpg.3B.2, which had lower mean IT and DS values than QYrbr.wpg.3B.2 alone. Unfortunately, no RIL were identified which carried only the QYrbr.wpg.3B.1 locus, therefore comparisons to this locus alone could not be done. The addition of QYrco.wpg-1B.1 with two or more adult plant resistance QTL, demonstrated the lowest IT values of the group. QYrco.wpg-1B.2, QYrbr.wpg-3B.2, and QYrco.wpg-5B alone had moderately high mean IT values of 5.5, 5.7, and 6.4 and mean DS values of 44, 53, and 58%, respectively. This further indicates QYrco.wpg-1B.2 has limited effectiveness under field conditions and the low phenotypic variation explained by QYrbr.wpg-3B.2 and QYrco.wpg-

Discussion

This study successfully mapped QTL for stripe rust resistance on chromosomes 1B, 3B, 5B and 5D, named QYrco.wpg-1B.1, QYrco.wpg-1B.2, QYrbr.wpg-3B.1, QYrbr.wpg-3B.2, QYrco.wpg-5B, QYrbr.wpg-5D. The most significant QTL detected was QYrco.wpg-1B.1 which was detected in all locations for IT and DS as well as conferred resistance to PST-100 and PST-127 at the seedling stage. When evaluated together with QYrco.wpg-1B.2 it also reduced IT values from a score of six to a score of two, and reduced DS in severity by 48% as compared to fully susceptible RILs (Table 2). Other OTL present on 3B and 5B were found to be adult plant associated QTL. Of these, QYrco.wpg-5B was the most significant and was found in all but one location for IT and two for DS. RILs carrying QYrco.wpg-5B or any 3B QTL in combination with QYrco.wpg-1B.1 were observed to have similar scores, which were higher than RILs carrying 1B QTL only (Table 2). RILs containing all QTL in combination had lower scores for IT and DS than that of any 1B alone, demonstrating effectiveness of pyramiding adult plant and all-stage resistance

The parents of Coda, Madsen and Tres, are both resistant as seedlings to PST-100 but differ in their reaction to PST-114 and PST-127, where Madsen is resistant to PST-114 and Tres is resistant to PST-127. QYrco.wpg-1B.1 was found in reaction to PST-100 and PST-127, whereas QYrco.wpg-1B.2 was found in reaction to PST-100 and PST-114 in the seedling stage. This suggests that QYrco.wpg-1B.1 was derived from Tres and QYrco.wpg-1B.2 was derived from Madsen. Furthermore, Coda shares a similar haplotype with Tres at QYrco.wpg-1B.1 whereas Coda shares a similar haplotype with Madsen at QYrco.wpg-1B.2. Localization of QTL for seedling reaction with adult plant reaction suggests that QYrco.wpg-1B.2 is a race specific all-stage resistance gene, whereas QYrco.wpg-1B.1 has race specificity in the seedling stage but also very strong adult plant resistance to mixed race field populations. Further work needs to be done to confirm if this one locus is conferring both race-specific all-stage resistance and non-race specific adult plant resistance, or if these are two different loci tightly linked. Tres carries YrTr1 and YrTr2, which have mapped to 6D and 3A respectively by monosomic analysis [45]. The resistance genes in Madsen have not been genetically

Table 1. Significant quantitative trait loci for stripe rust resistance identified by composite interval mapping in the Coda by Brundage recombinant inbred line mapping population.

QTL	Location ^a	Chr	LOD	Linked Markers	Peak Position	Interval ^b	R ² (%) ^c	Adjusted R ² (%) ^d	Parent
Seedling IT									
QYrco.wpg-1B.1	Pst-100	1B	16.0	Xiwa4754, Xiwa7298, Xpsp3000, Xiwa2547	17.0 cM	12.4–26.3	24		Coda
	Pst-127		48.6		23.4 cM	22.6-27.8	56		Coda
QYrco.wpg-1B.2	Pst-100	1B	9.6	Xbarc119, Xbarc137	87.8 cM	80.9-95.3	14		Coda
	Pst-114		30.0		92.0 cM	82.3-94.0	06		Coda
QYrbr.wpg-5D	Pst-114	5D	7.9	Xwmc765, Xbarc144	33.5 cM	27.5-37.3	12		Brundage
Adult Plant IT									
QYrco.wpg-1B.1	pu11	1B	52.5	Xiwa4754, Xiwa7298, Xpsp3000, Xiwa2547	14.2 cM	11.2–21.4	72		Coda
	mv10		44.2		20.0 cM	18.0-21.1	51		Coda
	mv06		76.3		20.1 cM	18.0-21.2	73		Coda
	wl10		35.1		20.1 cM	16.0-21.1	4		Coda
	cf10		28.3		24.2 cM	21.3-27.3	29		Coda
	ui10		61.5		24.3 cM	21.1–27.2	64		Coda
	pu10		70.1		24.3 cM	21.4–26.7	87		Coda
	ui11		36.2		24.3 cM	21.4–27.3	51		Coda
	wl06		17.4		25.3 cM	21.4-26.6	22		Coda
Yrco.wpg-1B.2	ui10	1B	17.3	Xbarc119, Xbarc137	78.0 cM	77.0–78.7	14		Coda
	mv10		29.4		78.9 cM	76.8-83.7	11		Coda
	wl06		31.9		79.9 cM	77.9–82.9	12		Coda
QYrbr.wpg-3B.1	ui11	3B	6.3	Xiwa195, Xiwa6092, Xiwa4725, Xiwa6587, Xiwa1702, Xiwa5201, Xiwa8164, Xiwa2822, Xiwa2908, Xiwa5426, Xiwa288, Xiwa289, Xiwa2493, Xiwa715	23.8 cM	22.6–37.0	7	6	Brundage
	pu11		11		24.3 cM	16.1–27.7	8	9	Brundage
	cf10		9		31.7 cM	20.5-37.1	6	9	Brundage
	wl06		23.6		33.6 cM	27.8–37.1	4	1	Brundage
	ui10		16.6		34.7 cM	33.0-37.0	2	1	Brundage
	mv10		12.1		36.8 cM	25.0-43.0	3	4	Brundage
	pu10		6		37.3 cM	24.5-47.3	4	6	Brundage
	mv06		9.2		38.0 cM	24.0-45.0	2	5	Brundage
	wl10		5.6		43.6 cM	27.3-48.7	4	6	Brundage
QYrbr.wpg-3B.2	wl06	3B	31.2	wPt-9432, Xiwa3000, Xiwa6213, Xiwa2999, Xgdm8	70.6 cM	63.7–75.1	1	1	Brundage
	pu10		14.8		70.7 cM	69.7-74.8	2	2	Brundage
	ui10		23.7		71.4 cM	67.4–75.5	2	1	Brundage
	wl10		8.1		72.5 cM	68.6-73.5	3	2	Brundage
	mv10		26.5		72.7 cM	71.8–79.9	1	_e	Brundage
	mv06		4.6		73.5 cM	72.5-74.4	2	1	Brundage
QYrco.wpg-5B	wl06	5B	34.1	Xiwa5488, Xiwa2335, Xiwa2697, Xiwa7776, Xiwa6068, Xiwa3044, Xiwa7471, Xiwa5487, Xgwm639	92.0 cM	78.3–95.8	1	1	Coda
	mv06		24.2		92.1 cM	91.3-96.2	1	-	Coda

Table 1. Cont.

QTL	Location ^a	Chr	LOD	Linked Markers	Peak Position	Interval ^b	R² (%)°	Adjusted R ² (%) ^d	Parent
	mv10		30.2		93.1 cM	89.2-95.9	1	-	Coda
	wl10		12.3		93.1 cM	90.2-96.7	6	6	Coda
	pu10		17.6		94.2 cM	91.1-96.9	6	4	Coda
	ui11		4.5		94.3 cM	93.0-94.5	2	3	Coda
	ui10		6.7		97.1 cM	78.8-110.4	5	9	Coda
	cf10		9.5		98.5 cM	91.7-100.4	5	12	Coda
Adult Plant DS									
QYrco.wpg-1B.1	wl10	1B	61.1	Xiwa4754, Xiwa7298, Xpsp3000, Xiwa2547	13.4 cM	11.3–21.4	69		Coda
	pu10		90.3		13.6 cM	11.3-21.4	83		Coda
	cf10		49.3		14.3 cM	11.3-21.3	44		Coda
	pu11		48.1		14.3 cM	11.3-21.4	68		Coda
	wl06		38.6		16.9 cM	15.9–17.9	32		Coda
	ui10		40.1		21.0 cM	11.1–21.5	57		Coda
	mv06		64.8		21.1 cM	11.3-21.4	58		Coda
	mv10		50.7		22.4 cM	11.3-21.4	64		Coda
	ui11		58.3		24.3 cM	21.1–27.2	64		Coda
QYrco.wpg-1B.2	wl06	1B	36.1	Xbarc119, Xbarc137	77.9 cM	76.8-87.3	1		Brundage
	mv06		37.0		78.9 cM	76.9-83.9	2		Brundage
	mv10		19.0		79.0 cM	76.8-84.8	2		Brundage
QYrbr.wpg-3B.1	pu11	3B	5.4	Xiwa195, Xiwa6092, Xiwa4725, Xiwa6587, Xiwa1702, Xiwa5201, Xiwa8164, Xiwa2822, Xiwa2908, Xiwa5426, Xiwa288. Xiwa289, Xiwa2493, Xiwa715	28.7 cM	27.3–36.8	4	6	Brundag
	pu10		10.6		28.9 cM	26.1-29.8	2	-	Brundage
	cf10		4.7		28.9 cM	23.8-29.8	3	2	Brundage
	wl06		33.5		35.5 cM	31.7–37.1	6	2	Brundage
	wl10		16.7		36.8 cM	35.7–37.3	2	3	Brundage
	mv06		29.1		37.0 cM	35.5–37.3	2	6	Brundage
	mv10		12.4		37.0 cM	35.7-38.2	3	4	Brundage
QYrbr.wpg-3B.2	pu10	3B	5.0	wPt-9432, Xiwa3000, Xiwa6213, Xiwa2999, Xgdm8	71.4 cM	70.6–76.9	2	-	Brundage
	wl10		23.6		71.6 cM	70.4–73.5	2	3	Brundage
	wl06		36.1		72.3 cM	69.3-74.1	6	1	Brundage
	ui10		3.4		72.5 cM	67.6-73.5	1	1	Brundage
	mv06		35.8		72.7 cM	71.4–76.7	2	2	Brundage
	mv10		17.5		75.5 cM	73.5-76.4	3	2	Brundage
QYrco.wpg-5B	wl10	5B	23.2	Xiwa5488, Xiwa2335, Xiwa2697, Xiwa7776, Xiwa6068, Xiwa3044, Xiwa7471, Xiwa5487, Xgwm639	93.0 cM	91.2–96.0	2	<u>.</u> f	Coda
	pu10		7.7		93.1 cM	92.1-96.8	3	5	Coda
	mv10		19.9		94.1 cM	89.3-95.9	1	1	Coda
	mv06		36.8		94.2 cM	89.4-95.9	1	6	Coda
	wl06		34.0		95.3 cM	94.3-97.1	1	2	Coda
	ui10		12.6		98.8 cM	95.8-100.3	1		Coda

Table 1. Cont.

QTL	Location ^a	Chr	LOD	Linked Markers	Peak Position	Interval ^b	R ² (%) ^c	Adjusted R ² (%) ^d	Parent
	cf10		7.8		100.4 cM	93.7–100.6	4	13	Coda

^aSeedling data was collected under controlled room environment for the three races identified. Adult plant resistance was rated under natural inoculation in field conditions for: Mount Vernon, WA (mv), Pullman, WA (pu), Central Ferry, WA (cf) Whitlow Farm, Pullman, WA (wl), University of Idaho Farm, Moscow, ID (ui) for the years 2006 (06). 2010 (10) and 2011 (11).

^bQTL interval based on a one LOD drop-off.

^cR² values for each interval calculated based on composite interval mapping in QTL Cartographer.

^dR² values adjusted for the effects of the major seedling genes at *Xiwa7298* and *Xiwa7480*, the most significant markers for seedling resistance at *QYrco.wpg-1B.2* and *QYrco.wpg-1B.2*. R² values were calculated using mixed model analysis with *Xiwa7298* and *Xiwa7480* held fixed and each other markers considered random. R² values were then averaged over markers in each interval.

^eDash marks indicate the location was no longer significantly associated with stripe rust resistance using the adjusted R² values.

The adjusted R^2 for linkage group QYrco.wpg-5B is based on marker Xgwm639 only as other markers had a high amount of missing data.

doi:10.1371/journal.pone.0091758.t001

mapped or characterized, although it is known to carry all-stage resistance genes and has high levels of adult plant resistance (Dr. Xianming Chen personal communication, December 4, 2012).

Numerous stripe rust genes have been identified on chromosome 1B including: \$Yr3a,b,c\$ [46] \$Yr21\$ [47], \$Yr10\$ [48], \$Yr15\$ [49] and \$Yr24/26/CH42\$ [50], all located on 1BS. \$Yr9\$ [51] and \$Yr29\$ [52] are located on the 1RS of the 1BL.1RS chromosome and 1BL, respectively (reviewed by [53]). Several temporarily designated \$Yr\$ genes have been mapped to 1B including: \$YrAlp\$ [16] and \$YrC142\$ [54] on 1BS and \$YrCN17\$ [55], \$YrExp1\$ [17] and \$YrR212\$ [55] on 1BL. Furthermore several stripe rust resistance QTL have been mapped to chromosome 1B including: \$QYr.sun-1B\$ [56], \$QPST.jic-1BL\$ [57] and a QTL linked to \$Xgwm259\$ [58].

Of the many genes mapped to 1B, $\Upsilon r15$ and $\Upsilon r10$ are located closest to QYrco.wpg-1B.1. Yr15 has been linked to several markers that were mapped to 1B in this study, including Xgwm413, which was found to be 26.4 cM distal of QYrco.wpg-1B.1 and was reported by Murphy et al. [59] to be completely linked with 1715. 1715 confers resistance to all known races of stripe rust and therefore could not be present in the population because both Tres and Madsen are susceptible to at least one known race of stripe rust and are not known to carry Yr15 [5] (Table 3). Therefore, neither parental line could be a donor of Yr15. Yr10 is reported to be on 1BS at 1.2 cM from *Xpsp3000* [60]. *Xpsp3000* mapped (4.4 cM) proximal from the peak of Pst-100 and 2.0 cM distal from the peak of Pst-127, suggesting that this QTL may be an effect of $\Upsilon r10$. Although map position indicates this QTL could be Yr10, along with a similar virulence/avirulence formula (Table 3) other data suggest that it is not the case. In Tres, the absence of marker allele size for Xgwm11 (linked to Yr10) and absence of linkage to Rg1(brown chaff color) both of which have been linked to Yr10 [48], [61] suggests lack of Yr10. Additionally, the parents of Tres were not carriers of brown chaff color, further indicating Tres did not inherit $\Upsilon r10$ (Dr. Robert Allen, personal communication, May 13, 2013). A close look at the pedigree of Tres does not indicate parentage containing Yr10, unlike Moro, which has brown chaff and whose parentage contains PI178383, the proposed donor of 1710 [60]. Further evidence that Tres does not carry 1710 is presented in Chen and Line [29], where the genes for Tres were investigated. After evaluation of F₂ populations and chi-square tests for goodness of fit for stripe rust resistance, it was concluded that Tres and Moro contained different stripe rust genes [29]. This conclusion led to Moro and Tres being used as race differentials four and 14, respectively [5]. Thus, although QYrco.wpg-1B.1 is in a similar location as $\Upsilon r10$, the fact that Tres does not carry Rg1, does not contain parentage which carries 1710, and the work of Chen and Line [29] indicating Tres and Moro carry different genes, we suggest that *QYrco.wpg-1B.1* is different than *Yr10*, but in close proximity to this gene. Further allelism tests with Coda and Moro (apart from the Tres and Moro work published previously) are being conducted to confirm this.

The more probable identity of QYrco.wpg-1B.1 would be one of the known genes in Tres. Earlier work [29] identified two dominant all-stage resistance genes, YrTr1 and YrTr2, in Tres. Previous monosomic analysis placed YrTr1 and YrTr2 on chromosome 6D and 3A, respectively [62]. In our study, genes from Tres were not found on 6D nor 3A, but on 1B and 5B. Potentially, the work of Chen and Line [29] did not identify all the genes found in Tres. Another possibility is that the monosomic analysis performed by Chen et al. [45] incorrectly interpreted the results of the analysis and thus incorrectly placed the genes. Recent work done on Hessian fly resistance has proven monosomic analysis to give different results when compared to QTL analysis. The Hessian fly gene H6 was originally mapped by Gallun and Patterson [63] to chromosome 5A through monosomic analysis. Subsequent genes, including H3 and H9, were also mapped to 5A, either through monosoimc analysis or linkage to genes previously identified on 5A. Recently, three distinct F₂ populations ('Iris' (PI 562615)×'Newton' (CItr 17715); Iris×'Len' (CItr 17790); and 'Ella' (CItr 17938)×Len) have provided evidence that H9 resides on chromosome 1AS [64]-[65]. Further discussion by Liu et al. [64] and Kong et al. [65] disputed the location of many Hessian fly genes, including H6 and H3 due to misinterpretation of the monosomic mapping data. Thus, QYrco.wpg-1B.1 is more likely YrTr1 or YrTr2 inherited from Tres if the monosomic analysis of Tres was similarly misinterpreted.

QYrco.wpg-1B.2 also on chromosome 1B, shares a virulence formula with the stripe rust differentials 'Chinese', 'Paha' and 'Druchamp' (Table 3; [6]). Chinese is a known carrier of Yr1 located on 2A [66] and is probably not this gene. The locations of Paha resistance genes are unknown. Durchamp carries Yr3a in addition to YrD and YrDru [5]. Yr3a is located on 1B, YrDru is on 5B and the location of YrD is unknown [67–68]. Furthermore, Yr3a is present in the cultivar Nord Desprez, which is in the background of Madsen, a parent of Coda [68]. Both Tres and Paha share Suwon 92 as a common parent, and thus a possible source of this resistance. Haplotype data and virulence data suggest that this QTL comes from the parent Madsen, and not Tres. Therefore, *QYrco.wpg-1B.2* may be an effect of *Yr3a*, although hard to confirm. Chen et al. [67–68] placed Yr3a on chromosome 1B based on monosomic analysis, so there is no genetic map published to compare chromosomal location. Further work will need to be done to confirm if QYrco.wpg-1B.2 is Yr3a or a new gene.

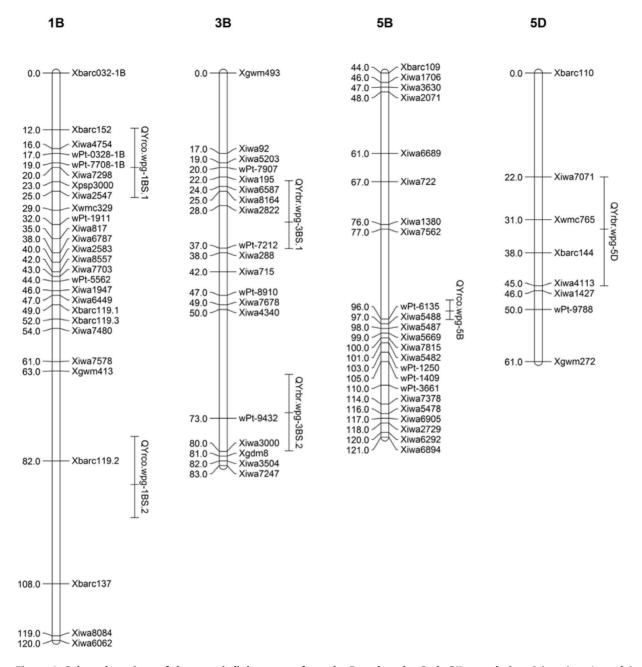


Figure 2. Selected portions of the genetic linkage map from the Brundage by Coda RIL population. Selected portions of the genetic linkage map from the Brundage by Coda recombinant inbred line population showing quantitative trait loci (QTL) containing portions of chromosomes 1B, 3B, 5B and 5D. Solid bars to the right of linkage maps outline QTL positions for infection type values and disease severity values, with a dash marking the position of the peak LOD score. Locations include: Central Ferry, WA; Mount Vernon, WA; Spillman Farm Pullman, WA; Whitlow Farm Pullman, WA; Parker Farm Moscow, ID; growth chamber seedling tests with races: PST-100, PST-114 and PST-127. Dates include 2006, 2010, and 2011. doi:10.1371/journal.pone.0091758.g002

Other potential genes that could be responsible for resistance found on chromosome 1B include: \$\textit{Tr24/26/CH42}\$, \$\textit{Yr9}\$, \$\textit{YrExp1}\$, \$\textit{Yr21}\$ and \$\textit{Yr24}\$ (reviewed by [53]). The genes \$\textit{Yr24/26/CH42}\$ were reported to be the same gene and are present on 1BS in the region and were reported to be 2.3 cM away from \$Xgwm11\$ and 2.5 cM from \$Xgwm273\$ [50]. \$Xgwm11\$ and \$Xgwm273\$ were both mapped in this study however they were not present on the 1B linkage group. Furthermore, \$\textit{Yr24/26/CH42}\$ provides resistance to Pst-100, Pst-114, and Pst-127, and could not be present in either of the parental lines of Coda as Tres is susceptible to Pst-114 and

Madsen susceptible to Pst-127. The genes Yr9, YrExp1 and Yr21 are susceptible to every race of stripe rust used in this study making it unlikely that either 1B QTL was an effect of these genes [6]. Furthermore as QTL on 1B confer all-stage resistance it is unlikely that adult plant resistance genes such as Yr29 [52] or YrAlp, which is susceptible to PST-100 at the seedling stage, are responsible for observed effects at this locus [16].

QTL on chromosome 3B were all identified from field screening and appear to be adult plant resistance genes based on field reactions. Overall both of these QTL appear to be fairly stable

Table 2. Grand mean, averaged over all field locations for infection type (IT) values (**a**) and disease severity (DS) values (**b**) for recombinant inbred line (RIL) possessing different QTL for stripe rust resistance.

QTL Combination	Average IT value	Grouping	QTL Combination	Average DS value (%)	Grouping
1B1, 3B2, 5B	1.5	A	Coda	5	Α
1B1, 3B1, 3B2, 5B	1.7	Α	1B1, 5B	6	Α
1B1, 3B1, 5B	1.8	Α	1B1, 1B2, 3B1, 3B2, 5B	6	Α
1B1, 1B2, 3B1, 3B2, 5B	1.9	Α	1B1, 3B1, 5B	6	Α
1B1, 1B2, 3B1, 5B	1.9	Α	1B1, 1B2, 3B1, 5B	7	Α
Coda	2.0	AB	1B1, 3B1, 3B2, 5B	7	AB
1B1, 5B	2.2	AB	1B1, 3B2, 5B	8	AB
1B1, 1B2, 3B1, 3B2	2.2	AB	1B1, 1B2, 3B1, 3B2	9	AB
1B1, 1B2, 3B1	2.3	AB	1B1, 1B2, 3B1	9	AB
1B2, 3B1, 3B2, 5B	2.3	AB	1B1, 1B2	11	AB
1B1, 1B2, 3B2, 5B	2.4	AB	1B1, 3B1, 3B2	11	AB
1B1, 1B2, 5B	2.5	AB	1B1, 1B2, 3B2, 5B	12	AB
1B1, 1B2	2.5	AB	1B1, 1B2, 3B2	12	AB
1B1, 1B2, 3B2	2.7	AB	1B1, 1B2, 5B	12	AB
1B1, 3B1, 3B2	2.7	AB	1B2, 3B1, 3B2, 5B	12	AB
1B1, 3B2	2.9	ABC	1B1, 3B2	16	В
1B2, 5B	3.4	BCD	1B2, 5B	28	С
3B1, 3B2	4.0	CDE	1B1	34	CD
3B1, 3B2, 5B	4.4	CDEF	3B1, 3B2, 5B	36	DE
1B1	4.7	DEFG	1B2, 3B2, 5B	37	DE
1B2, 3B2, 5B	5.0	EFGH	3B1, 3B2	39	DE
1B2	5.5	EFGH	1B2	44	EF
1B1, 3B1	5.6	FGH	Brundage	50	FG
5B	5.7	FGH	1B1, 3B1	53	G
Brundage	6.0	GHI	5B	53	G
3B2, 5B	6.0	GHI	3B2, 5B	56	G
None	6.3	HIJ	3B2	58	G
3B2	6.4	HIJ	None	59	G
3B1, 5B	7.2	IJ	3B1, 5B	70	Н
1B2, 3B1	7.6	J	1B2, 3B1	73	Н

Letters above columns indicate Tukey's mean separation groupings of mean (averaged over all reps within a location) IT and DS values for RIL possessing different QTL for stripe rust resistance. QTL symbols are: QYrco.wpg-18.1 (1B1); QYrco.wpg-18.2 (1B2); QYrbr.wpg-38.1 (3B1); QYrbr.wpg-38.2 (3B2); QYrco.wpg-58 (5B); no resistance QTL (None); the susceptible parent (Brundage); and the resistant parent (Coda). doi:10.1371/journal.pone.0091758.t002

across locations and years, with QYrbr.wpg-3B.1 being observed in all locations, whereas QYrbr.wpg-3B.2 showed greater variability. All of the QTL identified on 3B were inherited from Brundage and were of modest effect. Haplotype analysis suggests that this QTL was inherited from Stephens. Stephens has been characterized for stripe rust resistance QTL in two independent studies, neither of which found resistance QTL on chromosome 3B [18], [69]. Geneva was resistant to race PST-37, but susceptible to races PST-43, PST-45, and PST-78 in seedling tests, and also susceptible in field test in Mt Vernon in 2002 (Chen, unpublished data); and indicated to be susceptible to stripe rust in the cultivar registration [70]. Therefore, it is unlikely that Geneva contributed any detected QTL in Brundage. Several provisionally designated all-stage resistance genes have been identified from Stephens on 3B including YrS [67] and YrSte2 [68]. However, both genes were identified based on seedling reaction making it unlikely that QTL on 3B was an effect of either of these genes. However, since we screened using different races than Chen et al. [68] there still may be a possibility that *QYrbr.wpg-3B.1* is *YrSte2*.

The Sr2/Lr27/Yr30 adult plant rust resistance locus is on 3BS [71–72]. This presents the possibility that QTL on 3B are an effect of this locus. Sr2 is known to be associated with pseudo-black chaff [73]. Neither Brundage, Stephens, nor the RIL population have been identified as having pseudo-black chaff and are susceptible to stem rust (data not shown). It could be that this linkage has been broken, but is very unlikely as previous fine mapping efforts have not been able to dissociate these two traits [74]. Pseudo-black chaff does not express in every environment and is controlled by modifier genes [75], so it could be that Sr2/Yr30 is present, but expression of the pseudo-black chaff has not been visible or the associated modifier genes were not inherited. Consequently, the closest linked SSR marker to Sr2 is Xgvm533 [76], which was monomorphic in this population. The more diagnostic CAPS marker csSr2 predicted Stephens to have Sr2, whereas the SSR marker Xgwm533 showed a susceptible 155 bp allele and field data

Table 3. Observed and predicted virulence and avirulence formula of three races of stripe rust tests against the Brundage by Coda recombinant inbreed line population for seedling resistance.

	Gene ^a	PST-100	PST-114	PST-127				
Brundage	Unknown	V	V	V				
Coda	Unknown	Α	Α	Α				
QYrco.wpg-1B.1								
Chinese	Yr1(2A)	Α	V	Α				
Tres	YrTr1(6D) YrTr2(3A)	Α	V	Α				
Moro	Yr10 (1B) YrMor(4B)	Α	V	Α				
QYrco.wpg-1B.2								
Madsen	Unknown	Α	Α	V				
Paha	YrPa1 YrPa2 YrPa3	Α	Α	V				
Druchamp	Yr3a(1B) YrD YrDru(5B)	Α	Α	V				

^aGenes and virulence formula are based on Chen et al. 2010 and McIntosh et al. 2011 with chromosome in parentheses (if known). doi:10.1371/journal.pone.0091758.t003

stem rust reaction of 60SMS [77]. Thus, Stephens may carry the $Sr2/\Upsilon r30$ locus, but it is not diagnostic using Xgwm533. These data leave inconclusive evidence of whether the 3B QTL is the $Sr2/\Upsilon r30$ complex or not. Many other QTL have been identified on chromosome 3BS, but due to different marker platforms, it is difficult to tell if these are in similar locations or not.

QYrco.wpg-5B identified on chromosome 5B appears to be an adult plant resistance gene. Overall this QTL was of similar effect to QTL identified on 3B and was present in most locations. Possible known genes at this locus include Yr19 and YrDru. Yr19 confers resistance to race PST-127 and YrDru confers seedling resistance to Races PST-100 and PST-114 [6]. As this QTL was not found to be associated with seedling resistance to these races it is unlikely that this QTL is an effect of either of these known genes. YrExp1 is also located on 5B and confers adult plant resistance [17]. The relationship between QYrco.wpg-5B and YrExp1 is unknown and warrants further investigation. The relationship of QYrbr.wpg-5B with Yr47 has not been determined, as this gene has not been tested with any U.S. races [78]. QYrbr.wpg-5B was derived from Coda and both Madsen and Tres have the same haplotype, indicating both parents may carry this QTL. This requires further experiments as the stripe rust resistance of Madsen has yet to be mapped and it carries high levels of adult plant resistance to stripe

A minor seedling reaction OTL was found on chromosome 5D and was inherited from Brundage. The only known stripe rust resistance genes on chromosome 5D include YrDa2 from 'Daws' [11] and Yr40 [79]. Yr40 is an introgression from Aegilops geniculata that is effective against PST-100, making it unlikely that this QTL is related to Yr40. The origin of QYrbr.wpg-5D is interesting as the contributing parent Brundage was scored as susceptible to PST-114. In multiple tests performed by Dr. Chen (unpublished data), Brundage 96 was resistant or moderately resistant showing heterogeneous reactions to PST-114. Brundage 96 was a reselection out of Brundage for higher levels of stripe rust resistance; therefore, it is possible that there is heterogeneity or heterozygosity within Brundage for this QTL that was captured in the RIL population. This is further supported by several observations of high disease incidence in the population but low disease on Brundage in several locations (Figure S1).

Coda has shown a high level of durable resistance for many years. The results presented here show that this resistance was provided by two major QTL, both of which are likely all-stage resistance genes. Individually, these QTL provide moderate resistance to stripe rust. Together, QYrco.wpg-1B.1 and QYrco.wpg-1B.2 provide effective resistance and a significant reduction in IT and DS mean values capable of substantially reducing stripe rust incidence across years and locations. Based on race specificity and pedigree analysis it is possible that these QTL are effects of a resistance genes in Tres combined with the resistance genes from Madsen. Virulence on Tres resistance and Yr3a (potential gene in Madsen) was reported in 22 and 67% of isolates collected in the U.S. in 2006 respectively [6]. Although individually each one of these genes has been defeated, the complementary action of these two genes provides durable resistance in Coda. This resistance was further aided by several adult plant QTL. Individually, the adult plant resistance QTL demonstrated minor effect against mix field populations. Once combined with other QTL of similar effect, resistance increased significantly. Pyramiding of multiple stripe rust resistance genes can improve durability and efficacy of deployed resistance genes, as demonstrated by the strong durable resistance in Coda. Combining QYrco.wpg-1B.1 and QYrco.wpg-1B.2 with other resistance genes will prove to be an effective stripe rust resistance breeding strategy.

Supporting Information

Figure S1 RIL disease observations. Mean values for: (a) stripe rust infection type (IT) and (b) disease severity (DS) relative area under the disease progress curve (rAUDPC) values for the resistant parent Coda, susceptible parent Brundage and the entire recombinant inbred line (RIL) population. Locations include Central Ferry, WA (CF); Mount Vernon, WA (MV); Spillman Farm Pullman, WA (PU); Whitlow Farm Pullman, WA (WL); and Parker Farm Moscow, ID (UI). Dates include 2006 (06), 2010 (10) and 2011 (11). (DOCX)

Figure S2 Full linkage map of significant linkage groups. Full linkage maps of the four wheat chromosomes 1B, 3B, 5B, and 5D, which were associated with stripe rust infection type and disease severity values using QTL analysis in the Brundage by Coda recombinant inbred line population. (DOCX)

Table S1 Analysis of variance of infection type. Values evaluated for replicate and genotype effect for each location. Heritability (H²) analysis shown in left two columns for each location as well as heritability evaluated across all locations used in this study. Locations include Central Ferry, WA (CF); Mount Vernon, WA (MV); Spillman Farm Pullman, WA (PU); Whitlow Farm Pullman, WA (WL); and Parker Farm Moscow, ID (UI). Dates include 2005–2006 (506), 2009–2010 (910) and 2010–2011 (1011). (DOCX)

Table S2 Analysis of variance of disease severity. Values evaluated for replicate and genotype effect for each location. Heritability (H²) analysis shown in left two columns for each location as well as heritability evaluated across all locations used in this study. Locations include Central Ferry, WA (CF); Mount Vernon, WA (MV); Spillman Farm Pullman, WA (PU); Whitlow Farm Pullman, WA (WL); and Parker Farm Moscow, ID (UI). Dates include 2005–2006 (506), 2009–2010 (910) and 2010–2011 (1011). (DOCX)

Acknowledgments

We appreciate Kerry Balow and Adrienne Burke for assistance in the greenhouse screens and molecular marker work. We thank Gary Shelton, Ryan Higginbotham, and Thomas Koehler for maintenance of the field screening locations.

References

- Gustafson P, Raskina O, Ma X, Nevo E (2009) Wheat evolution, domestication and improvement. In: Carver BF (ed) Wheat Science and Trade: Wiley-Blackwell Ames, Iowa, pp 5–30.
- Saari EE, Prescot JM (1985) World distribution in relation to economic losses.
 The Cereal Rusts Volume II: Diseases, Distribution, Epidemiology, and Control. Academic Press, Orlando.
- 3. Chen XM, Moore M, Milus EA, Long DL, Line RG, et al. (2002) Wheat stripe rust epidemics and races of *Puccinia striiformis* f. sp. *tritici* in the United States in 2000. Plant Dis 86:39–46.
- Kolmer J, Chen XM, Jin Y (2009) Diseases which challenge global wheat production - the wheat rusts. In: Carver BF (ed) Wheat Science and Trade: Wiley-Blackwell Ames, Iowa, pp 89–124.
- Chen XM (2005) Epidemiology and control of stripe rust [Puccinia striiformis f. sp. tritici] on wheat. Can J Plant Pathol 27:314–337.
- Chen XM, Penman L, Wan A, Cheng P (2010) Virulence races of Puccinia striiformis f. sp. tritici in 2006 and 2007 and development of wheat stripe rust and distributions, dynamics, and evolutionary relationships of races from 2000 to 2007 in the United States. Can J Plant Pathol 32:315–333.
- Wan AM, Chen XM (2012) Virulence, frequency, and distribution of races of Puccinia striiformis f. sp. tritici and P. striiformis f. sp. hordei identified in the United States in 2008 and 2009. Plant Dis 96:67–74.
- Chen XM (2007) Challenges and solutions for stripe rust control in the United States. Aust J Agric Res 58:648–655.
- Flor HH (1971) Current status of the gene-for-gene concept. Annual Review of Phytopathol 9:275–296.
- Li Q, Chen XM, Wang MN, Jing JX (2011) Yr45, a new wheat gene for stripe rust resistance on the long arm of chromosome 3D. Theor Appl Genet 122:189– 197.
- Chen XM, Line RF (1995a) Gene action in wheat cultivars for durable, hightempature, adult-plant resistance and interaction with race-specific, seedling resistance to *Puccinia striiformis*. Genetics 85:567–572.
- Chen XM, Line RF (1995b) Gene number and heritability of wheat cultivars with durable, high-tempature, adult-plant (HTAP) resistance and interaction of HTAP and race-specific seedling resistance to *Puccinia striiformis*. Genetics 85:573-578.
- 13. Qayoum A, Line RF (1985) Hight-tempature, adult-plant resistance to stripe rust of wheat. Phytopathology 75:1121–1125.
- Line RF, Chen XM (1995) Successes in breeding for and managing durable resistance to wheat rusts. Plant Dis 79:1254–1255.
- Uauy C, Breview JC, Chen X, Khan I, Jackston L, et al. (2005) High-tempature adult-plant (HTAP) stripe rust resistance gene *Tr36* from *Triticum turgidum* ssp. dicoccoides is closely linked to the grain protein content locus *Gpc-B1*. Theor Appl Genet 112:97–105.
- Lin F, Chen XM (2007) Genetics and molecular mapping of genes for racespecific and all-stage resistance and non-specific high-temperature adult-plant resistance to stripe rust in spring wheat cultivar Alpowa. Theor Appl Genet 114:1277–1287.
- Lin F, Chen XM (2008) Molecular mapping of genes for race-specific overall resistance to stripe rust in wheat cultivar Express. Theor Appl Genet 116:797– 806.
- Santra DK, Chen XM, Santra M, Campbell KG, Kidwell KK (2008) Identification and mapping QTL for high-temperature adult-plant resistance to stripe rust in winter wheat (*Triticum aestivum* L.) cultivar 'Stephens'. Theor Appl Genet 117:793–802.
- Carter AH, Chen XM, Garland-Campbell K, Kidwell KK (2009) Identifying QTL for high-temperature adult-plant resistance to stripe rust (*Puccinia striiformis* f. sp. tritici) in the spring wheat (*Triticum aestivum* L.) cultivar 'Louise'. Theor Appl Genet 119:1119–1128.
- Lowe I, Jankuloski L, Chao S, Chen XM, See D, et al. (2011) Mapping and validation of QTL which confer partial resistance to broadly virulent post-2000 North American races of stripe rust in hexaploid wheat. Theor Appl Genet 123:149–157.
- Leonard JM, Watson CJW, Carter AH, Hansen JL, Zemetra RS, et al. (2008) Identification of a candidate gene for the wheat endopeptidase Ep-D1 locus and two other STS markers linked to the eyespot resistance gene Pch1. Theor Appl Genet 116:261–270.
- Quincke MC, Peterson CJ, Zemetra RS, Hansen JL, Chen J, et al. (2011) Quantitative trait loci analysis for resistance to Cephalosporium stripe, a vascular wilt disease of wheat. Theor Appl Genet 122:1339–1349.
- Johnson EB, Nalam VJ, Zemetra RS, Riera-Lizarazu O (2008) Mapping the compactum locus in wheat (*Triticum aestivum* L.) and its relationship to other spike morphology genes of the Triticeae. Euphytica 163:193–201.
- Zemetra RS, Souza EJ, Lauver M, Windes J, Guy SO, et al. (1998) Registration of 'Brundage' Wheat. Crop Sci 38:1404.

Author Contributions

Conceived and designed the experiments: AHC RSZ. Performed the experiments: AJC YN XC AHC. Analyzed the data: AJC YN KAGC AHC. Contributed reagents/materials/analysis tools: AHC. Wrote the paper: AJC AHC.

- Zemetra RS, Lauver ML, O'Brien K, Koehler T, Souza EJ (2003) Registration of 'Brundage 96' Wheat. Crop Sci 43:1884.
- Allan RE, Morris CF, Line RF, Anderson JA, Walker-Simmons MK, et al. (2000) Registration of 'Coda' club wheat. Crop Sci 40:578–579.
- Line RF, Qayoum A (1992) Virulence, aggressiveness, evolution, and distribution of races of *Puccinia striiformis* (the Cause of Stripe Rust of Wheat) in North American, 1968–87. U S Department of Agriculture Technical Bulletin No. 1788
- Peterson RE, Campbell AB, Hannah AE (1948) A diagrammatic scale for estimating rust intensity on leaves and stems of cereals. Can J Res 21:10–17.
- Chen XM, Line RF (1992) Identification of stripe rust resistance genes in wheat genotypes used to differentiate North American races of *Puccinia striiformi*. Phytopahtology 82:1428–1434.
- 30. Holland JB, Nyquist WE, Cervantes-Martinez CT (2003) Estimating and interpreting heritability for plant breeding: an update. In Janic J (ed) Plant Breeding Reviews 22:9–112 John Wiley & Sons, Inc.
- Akhunov E, Nicolet C, Dovorak J (2009) Single nucleotide polymorphism genotyping in polyploidy wheat with the Illumina GoldenGate assay. Theor Appl Genet 11:507–517.
- Cavanagh CR, Chao S, Wang S, Huang BE, Stephen S, et al. (2013) Genomewide comparative diversity uncovers multiple targets of selection for improvement in hexaploid wheat landraces and cultivars. Proc Natl Acad Sci 110:8057– 8062.
- Riera-Lizarazu O, Vales MI, Ananiev EV, Rines HW, Phillips RL (2000)
 Production and characterization of maize chromosome 9 radiation hybrids derived from an oat-maize addition line. Genetics 156:327–339.
- Oetting WS, Lee HK, Flanders DJ, Wiesner GL, Sellers TA, et al. (1995)
 Linkage analysis with multiplexed short tandem repeat polymorphisms using infrared fluorescence and M13 tailed primers. Genomics 30:450–458.
- 35. Van Ooijen JW (2006) JoinMap 4, Software for the calculation of genetic linkage maps in experimental populations. Kyazma B.V., Wageningen, Nnetherlands.
- Haldane JBS (1919) The combination of linkage values and the calculation of distance between loci of linked factors. J Genet 8:299–309.
- 37. Kosambi DD (1944) The estimation of map distances from recombination values. Ann Eugen 12:172–175.
- Basten JC, Weir BS, Zeng ZB (1997) QTL cartographer. A reference manual and tutorial for QTL mapping. Department of Statistics, North Carolina State University, Raleigh, NC.
- Wang S, Basten CJ, Zeng ZB (2012). Windows QTL Cartographer 2.5.
 Department of Statistics, North Carolina State University, Raleigh, NC. Available: http://statgen.ncsu.edu/qtlcart/WQTLCart.htm.
- Zeng ZB (1993) Theoretical basis for separation of multiple linked gene effects in mapping quantitative trait loci. Proc Natl Acad Sci USA 90:10972–10976.
- Zeng ZB (1994) Precision mapping of quantitative trait loci. Genetics 136:1457– 1468
- Chaky JM (2003) Advanced backcross QTL analysis in a mating between Glycine max and Glycine soja. M.S. Thesis, University of Nebraska, Lincoln.
- Voorrips RE (2002) MapChart: Software for the graphical presentation of linkage maps and QTL. J Hered 93:77–78.
- Sourdille P, Sing S, Cadalen T, Brown-Guedira G, Gay GL, et al. (2004) Microsatellite-based deletion bin system for the establishment of genetic-physical map relationships in wheat (*Triticum aestibum* L.). Funct Integr Genomics 4:12–
- Chen XM, Jones SS, Line RF (1995a) Chromosomal location of genes for resistance to *Puccinia striiformis* in seven wheat cultivars with resistance genes 173 and 174 loci. Phyopathology 86:1228–1233.
- Chen XM, Line RF (1993) Inheritance of stripe rust resistance in wheat cultivars
 postulated to have resistance genes at Yr3 and Yr4 loci. American Phytopathological Society 83:382–388.
- Pahalawatta V, Chen XM (2005) Genetic analysis and molecular mapping of wheat genes conferring resistance to the wheat stripe rust and barley stripe rust pathogens. Phytopathology 95:427–432.
- Metzger RJ, Silbaugh BA (1970) Inheritance of resistance to stripe rust and its association with brown glume colour in *Triticum aestivum* L. PI 178383. Crop Sci 10:567–568
- Gerechter-Amitai ZK, Van Silfhout CH, Grama A, Kleitman F (1989) Yr15-a new gene for resistance to *Puccinia striiformis* in *Triticum dicoccoides* sel. G-25. Euphytica 43:187–190.
- Li GQ, Li ZF, Yang WY, Zhang Y, He ZH, et al. (2006) Molecular mapping of stripe rust resistance gene YrCH42 in Chinese wheat cultivar Chuanmai 42 and its allelism with Yr24 and Yr26. Theor Appl Genet 112:1434–1440.
- Macer RCF (1975) Plant pathology in a changing world. Trans Brit Mycol Soc 65:351–374.

- 52. William M, Singh RP, Huerta-Espino J, Islas SO, Hoisington D (2003) Molecular marker mapping of leaf rust resistance gene Lr46 and its association with stripe rust resistance gene Yr29 in wheat. Phytopathology 93:153–159.
- McIntosh RA, Dubcovsky J, Rogers WJ, Morris C, Appels R, et al. (2011)
 Catalogue of gene symbols for wheat: 2011. [online]. KOMUGI Wheat Genetic Resources Database. Available: http://www.shigen.nig.ac.jp/wheat/komugi/genes/symbolClassList.jsp. Accessed 2012 Feb.
- Wang LM, Zhang ZY, Liu HJ, He MZ, Liu HX, et al. (2009) Identification, gene postulation and molecular tagging of a stripe rust resistance gene in synthetic wheat CI142. Cereal Res Comm 37:209–215.
- Luo PG, Zhang HY, Shu K, Zhang HQ, Luo HY, et al. (2007) Stripe rust (Puccinia striiformis f. sp. tritici) resistance in wheat with the wheat-rye 1BL/1RS chromosomal translocation. Can J Plant Pathol 30:1–6.
- Bariana HS, Bansal UK, Schmidt A, Lehmensiek A, Kaur J, et al. (2010)
 Molecular mapping of adult plant stripe rust resistance in wheat and identification of pyramided QTL genotypes. Euphytica 176:251–260.
- Melichar JPE, Berry S, Newell C, MacCormack R, Boyd LA (2008) QTL identification and microphenotype characterisation of the developmentally regulated yellow rust resistance in UK wheat cultivar Guardian. Theor Appl Genet 117:391–399.
- William HM, Singh RP, Huerta-Espino J, Palacios G, Suenaga K (2005) Characterization of genetic loci conferring adult plant resistance to leaf rust and stripe rust in spring wheat. Genome 49:977–990.
- Murphy LR, Santra D, Kidwell K, Yan G, Chen X, et al. (2009) Linkage maps of wheat stripe rust resistance genes Yr5 and Yr15 for use in marker-assisted selection. Crop Sci 49: 1786–1790.
- Wang L, Ma J, Zhou R, Wang X, Jia J (2002) Molecular tagging of the yellow rust resistance gene Yr10 in common wheat, P.I.178383 (Triticum aestivum L.). Euphytica 124:71–73.
- Payne PI, Holt LM, Johnson R, Snape JW (1986) Linkage mapping of four gene loci, Glu-B1, Gli-B1, Rg1 and Yr10 on chromosome 1B of bread wheat. Genetica Agraria 40:231–242.
- 62. Chen XM, Line RF, Jones SS (1995b) Chromosomal location of genes for resistance to *Puccinia striiformis* in winter wheat cultivars Hines VII, Clement, Moro, Tyee, Tres and Daws. Phytopathology 85:1362–1367.
- Gallun RL, Patterson FL (1977) Monosomic analysis of wheat for resistance to Hessian fly. J Hered 68:223–226.
- Liu XM, Fritz AK, Reese JC, Wilde GE, Gill BS, et al. (2005) H9, H10, and H11
 compose a cluster of Hessian fly-resistance genes in the distal gene-rich region of
 wheat chromosome 1AS. Theor Appl Genet 110:1473–1480.
- Kong L, Ohm HW, Cambron SE, Williams CE (2005) Molecular mapping determines that Hessian fly resistance gene H9 is located on chromosome 1A of wheat. Plant Breed 124:525–531.

- McIntosh RA, Arts CJ (1996) Genetic Linkage of the Yr1 and Pm4 geens for stripe rust and powdery mildew resistances in wheat. Euphytica 89:401–403.
- Chen XM, Line RF, Jones SS (1994) Chromosomal location of genes for resistance to *Puccinia striiformis* in wheat cultivars Durchamp, Stephens, and Yamhill. Phytopathology 84:1116.
- Chen XM, Jones SS, Line RF (1996) Chromosomal location of genes for resistance to *Puccinia strijformis* in seven wheat cultivars with resistance genes at the 1r3 and 1r4 loci. Phytopathology 86:1228–1233.
- Dolores MV, Peterson CJ, Riera-Lizarazu O, Chen X, Heesacker A, et al. (2012) Genetic analysis of adult plant, quantitative resistance to stripe rust in wheat cultivar "Stephens" in multi-environment trials. Theor Appl Genet 124:1–11.
- Sorrells ME, Jensen NF (1987) Registration of 'Geneva' winter wheat. Crop Sci 27:1314–1315
- Singh RP, Nelson JC, Sorrells ME (2000) Mapping Yr28 and other genes for resistance to stripe rust in wheat. Crop Sci 40:1148–1155.
- Singh RP, Huerta-Espino J, William HM (2005) Genetics and breeding for durable resistance to leaf and stripe rusts in wheat. Turk J Agric For 29:121–127.
- Pan CL (1940) A genetic study of mature plant resistance in spring wheat to black stem rust, *Puccinia graminis tritici* and reaction to black chaff, *Bacterium translucens* var. *undulosum*. Journal of the American Society of Agronomy 32:107–115.
- Kota R, Spielmeyer W, McIntosh RA, Lagudah ES (2006) Fine genetic mapping fails to dissociate durable stem rust resistance gene Sr2 from pseudo-black chaff in common wheat (Triticum aestivum L.). Theor Appl Genet 112:492–499.
- 75. Bariana HS, Miah H, Brown GN, Willey N, Lehmensiek A (2007) Molecular mapping of durable rust resistance in wheat and its implication in breeding. In: Developments in Plant Breeding: Wheat in Stressed Environments, Buck, HT, Nisi JE, Salomón N (eds) 12:723–728.
- Spielmeyer W, Sharp PJ, Lagudah ES (2003) Identification and validation of markers linked to broad-spectrum stem rust resistance gene Sr2 in wheat (Triticum aestivum L.). Crop Sci 43:333–336.
- Mago R, Brown-Guedira G, Dreisigacker S, Breen J, Jin Y, et al. (2011) An
 accurate DNA marker assay for stem rust resistance gene Sr2 in wheat. Theor
 Appl Genet 122:735–744.
- Bansal UK, Forrest K, Hayden MJ, Miah H, Singh D, et al. (2011) Characterization of a new stripe rust resistance gene Yr47 and its genetic association with the leaf rust resistance gene Lr52. Theor Appl Genet 122:1461– 1466.
- Kurpthy V, Chunneja P, Dhaliwal HS, Kaur S, Bowden RL, et al. (2007) Characterization and mapping of cryptic alien introgression from Aegilops geniculata with new leaf rust and stripe rust resistance genes Lr57 and Yr40 in wheat. Theor Appl Genet 114:1379–1389.