CORRECTION

## Correction: Development and fecundity performance of *Grapholita molesta* and *Grapholita dimorpha* (Lepidoptera: Tortricidae) on different immature fruits

The PLOS ONE Staff

The images for Figs 1, 2, 4 and 5 are incorrectly switched. The image that appears as Fig 1 should be Fig 5, and the image that appears as Fig 5 should be Fig 1. The image that appears as Fig 2 should be Fig 4, and the image that appears as Fig 4 should be Fig 2. The figure captions appear in the correct order. The publisher apologizes for the error.

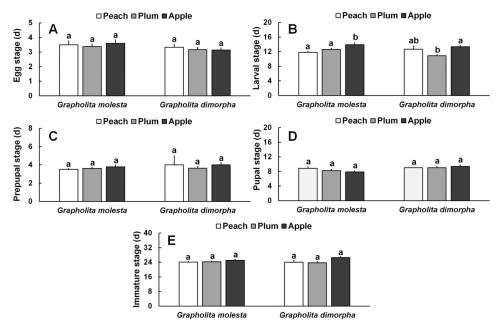


Fig 1. Duration (d ± SE) of each stage of *Grapholita molesta* (n = 76 for peach, n = 52 for plum, and n = 36 for apple) and *Grapholita dimorpha* (n = 30 for peach, n = 32 for plum, and n = 30 for apple) reared on different fruits under laboratory conditions. A) Egg stage, B) Larval stage, C) Prepupal stage, D) Pupal stage, and E) Immature stage.

https://doi.org/10.1371/journal.pone.0219401.g001

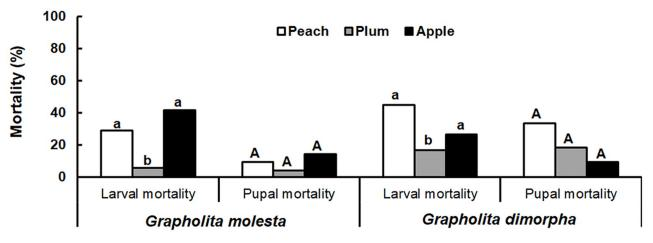


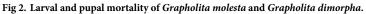
## GOPEN ACCESS

**Citation:** The *PLOS ONE* Staff (2019) Correction: Development and fecundity performance of *Grapholita molesta* and *Grapholita dimorpha* (Lepidoptera: Tortricidae) on different immature fruits. PLoS ONE 14(7): e0219401. https://doi.org/ 10.1371/journal.pone.0219401

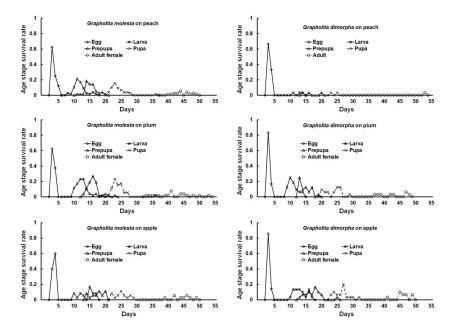
## Published: July 2, 2019

**Copyright:** © 2019 The PLOS ONE Staff. This is an open access article distributed under the terms of the Creative Commons Attribution License, which permits unrestricted use, distribution, and reproduction in any medium, provided the original author and source are credited.





https://doi.org/10.1371/journal.pone.0219401.g002





https://doi.org/10.1371/journal.pone.0219401.g003

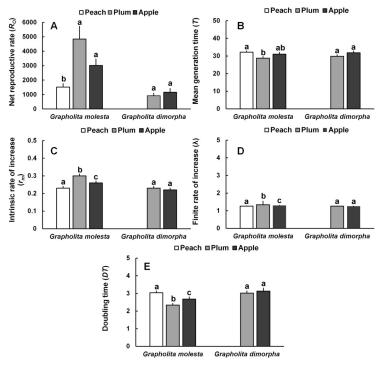


Fig 5. Life table parameters of *Grapholita molesta* and *Grapholita dimorpha* reared on different fruits. A) Net productive rate, B) Mean generation time, C) Intrinsic rate of increase, D) Finite rate of increase, and E) Doubling time. Means followed by the same letter in a column are not significantly different, Student's *t*-test for pairwise group comparison at P < 0.05.  $R_O$ , Net reproductive rate; T, Mean generation time; DT, Doubling time;  $\lambda$ , Finite rate of increase;  $r_{nv}$ . Intrinsic rate of increase.

https://doi.org/10.1371/journal.pone.0219401.g004

## Reference

Sarker S, Lim UT (2019) Development and fecundity performance of *Grapholita molesta* and *Grapholita dimorpha* (Lepidoptera: Tortricidae) on different immature fruits. PLoS ONE 14(5): e0217492. <u>https://doi.org/10.1371/journal.pone.0217492</u> PMID: <u>31150441</u>