

OPEN ACCESS

Citation: Xu J, Bonizzoni M, Zhong D, Zhou G, Cai S, Li Y, et al. (2016) Multi-country Survey Revealed Prevalent and Novel F1534S Mutation in Voltage-Gated Sodium Channel (VGSC) Gene in *Aedes albopictus*. PLoS Negl Trop Dis 10(5): e0004696. doi:10.1371/journal.pntd.0004696

Editor: Pattamaporn Kittayapong, Mahidol University, THAILAND

Received: December 21, 2015

Accepted: April 16, 2016

Published: May 4, 2016

Copyright: © 2016 Xu et al. This is an open access article distributed under the terms of the <u>Creative</u> <u>Commons Attribution License</u>, which permits unrestricted use, distribution, and reproduction in any medium, provided the original author and source are credited.

Data Availability Statement: All relevant data are within the paper and its Supporting Information files.

Funding: This study was funded by the National Institutes of Health, USA (R01 Al083202 and D43 TW009527), National Natural Science Foundation of China (81528013), Research Team Program of Natural Science Foundation of Guangdong (2014A030312016), and Oversea Study Program of Guangzhou Elite Project (JY201327). The funders had no role in study design, data collection and analysis, decision to publish, or preparation of the manuscript. RESEARCH ARTICLE

Multi-country Survey Revealed Prevalent and Novel F1534S Mutation in Voltage-Gated Sodium Channel (VGSC) Gene in *Aedes albopictus*

Jiabao Xu^{1,2}, Mariangela Bonizzoni^{2,3}, Daibin Zhong², Guofa Zhou², Songwu Cai⁴, Yiji Li¹, Xiaoming Wang^{1,2}, Eugenia Lo², Rebecca Lee², Roger Sheen², Jinhua Duan⁴, Guiyun Yan^{1,2}*, Xiao-Guang Chen¹*

 Department of Parasitology, School of Public Health and Tropical Medicine, Southern Medical University, Guangzhou, China, 2 Program in Public Health, University of California, Irvine, Irvine, California, United States of America, 3 Department of Biology and Biotechnology, University of Pavia, Pavia, Italy,
Department of Vector Control, Centers for Disease Control and Prevention of Guangdong Province, Guangzhou, China

* guiyuny@uci.edu (GY); xgchen2001@hotmail.com (XGC)

Abstract

Background

Aedes albopictus is an important dengue vector because of its aggressive biting behavior and rapid spread out of its native home range in Southeast Asia. Pyrethroids are widely used for adult mosquito control, and resistance to pyrethroids should be carefully monitored because vector control is the only effective method currently available to prevent dengue transmission. The voltage-gated sodium channel gene is the target site of pyrethroids, and mutations in this gene cause knockdown resistance (*kdr*). Previous studies reported various mutations in the voltage-gated sodium channel (VGSC) gene, but the spatial distribution of *kdr* mutations in *Ae. albopictus* has not been systematically examined, and the association between *kdr* mutation and phenotypic resistance has not been established.

Methods

A total of 597 *Ae. albopictus* individuals from 12 populations across Asia, Africa, America and Europe were examined for mutations in the voltage-gated sodium channel gene. Three domains for a total of 1,107 bp were sequenced for every individual. Two populations from southern China were examined for pyrethroid resistance using the World Health Organization standard tube bioassay, and the association between *kdr* mutations and phenotypic resistance was tested.

Results

A total of 29 synonymous mutations were found across domain II, III and IV of the VGSC gene. Non-synonymous mutations in two codons of the VGSC gene were detected in 5 populations from 4 countries. A novel mutation at 1532 codon (I1532T) was found in Rome,

PLOS | NEGLECTED TROPICAL DISEASES

Competing Interests: The authors have declared that no competing interests exist.

Italy with a frequency of 19.7%. The second novel mutation at codon 1534 (F1534S) was detected in southern China and Florida, USA with a frequency ranging from 9.5–22.6%. The WHO insecticide susceptibility bioassay found 90.1% and 96.1% mortality in the two populations from southern China, suggesting resistance and probable resistance. Positive association between *kdr* mutations with deltamethrin resistance was established in these two populations.

Conclusions

Two novel *kdr* mutations, I1532T and F1534S were found in *Ae. albopictus*. This is the first report of I1532T mutations in Italy and F1534S mutation in China and US. Significant association between *kdr* mutation and protection from deltamethrin raised the possibility that *kdr* mutation may be a viable biomarker for pyrethroid resistance surveillance in *Ae. albopictus*. The patchy distribution of *kdr* mutations in *Ae. albopictus* mosquitoes calls for developing global surveillance plan for pyrethroid resistance and developing countermeasures to mitigate the spread of resistance.

Author Summary

Aedes albopictus is a major dengue and Chikungunya vector and highly invasive. In the absence of effective treatment for the arbovirus infections, vector control is the only viable option. Pyrethroids are the most widely used insecticide for vector control programs due to low mammalian toxicity and rapid knockdown action. Extensive and prolonged use of pyrethroids imposes selection pressure on mosquito populations and eventually increases the potential of resistance. Monitoring pyrethroid resistance is essential to effective management of resistance. The voltage-gated sodium channel gene is the target site of pyrethroids, and mutations in this gene result in knockdown resistance (kdr). Previous studies reported various mutations in the VGSC gene, but the spatial distribution of kdr mutations in Aedes albopictus has not been systematically examined, and the association between kdr mutation and resistance has not been established. In the present study, we examined kdr mutation distribution in 12 populations from Asia, Africa, America and Europe. We found two novel and abundant kdr mutations, and established significant positive association between kdr mutations with deltamethrin resistance. This finding raised the possibility that *kdr* mutation may be a viable biomarker for pyrethroid resistance surveillance in Ae. albopictus. The patchy distribution of kdr mutations in Ae. albopictus mosquitoes calls for developing global surveillance plan for pyrethroid resistance and developing countermeasures to mitigate the spread of resistance.

Introduction

Aedes albopictus, also known as Asian tiger mosquito, is notorious for its ability to transmit a number of arboviruses including dengue, Chikungunya and Zika virus as well as filarial nematodes [1-11]. The aggressive dispersal and thus world-wide invasiveness in recent years [5,6], in addition to increased vector competence to Chikungunya viruses [9,10,12-15], have proved high public health impact of *Ae. albopictus*. For instance, global spread of *Ae. albopictus* is linked to Zika virus outbreaks in urban areas of central Africa, Asia and the Pacific [16-18].

At present, there are neither effective vaccines nor therapeutic treatments targeted for viruses vectored by *Ae. albopictus*, making vector population control the only option to limit disease transmission [1,2,4–6,16]. Current vector control strategies primarily rely on the source reduction of larval breeding sites and use of insecticides targeting the larval and adult stages [4,16–25]. Among the four major synthetic insecticides groups, pyrethroids are the most widely used adulticide due to their low mammalian toxicity and their rapid knockdown effect [22–24,26]. Pyrethroids have been intensively used for space spray to control *Aedes* mosquitoes and dengue transmission [1,10,26–30]. Extensive and prolonged use of pyrethroids imposes selection pressure on *Ae. albopictus* populations and eventually increases the potential of resistance [2,3,9,10,25–28,31].

Pyrethroids target the VGSC gene, also known as voltage-gated sodium channel (VGSC) of insect neurons [28,32,33]. Generally among insects, there are two major mechanisms for conferring resistance against these insecticides. One is increased metabolic detoxification of insecticides, which is the most common form of resistance mechanism because of the higher expression or presence of more efficient detoxification enzymes [34]. The other known mechanism is reduced target site sensitivity resulting from non-synonymous mutations in the VGSC gene, leading to single amino acid substitutions, which has been shown to be correlated to phenotypic resistance to pyrethroids [35]. This form of resistance, known as knockdown resistance (*kdr*), has been observed in a number of insects, including *Anopheles gambiae* [33,34], *An. sinensis* [35,36], *Culex quinquefasciatus* [37,38] and *Ae. aegypti* [32,39].

In An. gambiae, L1014F and L1014S in domain II of Subset 6 (IIS6) of the voltage-gated sodium channel (VGSC) gene are the most well-known mutations related to pyrethroids and DDT resistance [33,34,37,38]. In Ae.aegypti, V1016G and V1016I mutation in IIS6 are positively related to pyrethroid resistance, and F1534C was found conferring pyrethroid resistance [40-42]. In Drosophila melanogaster, M1524I substitution has been associated with knockdown resistance [43] and in other arthropods and mammals, F1538I mutation was associated with reduced sensitivity to deltamethrin [44,45]. In Ae. aegypti, V1016I and V1016G mutations alter VGSC configuration and subsequently prevent insecticide binding. Codon 1530 and 1529 on IIIS6 of VGSC have been proposed to be r sensitivity to pyrethroids [46,47]. Two residues nearby codons 1535 and 1538 have been implicated in resistance to pyrethroids in other insect species [48,49]. For Ae. albopictus, F1534C was first reported in Singapore in 2011 [28], and the same mutation was subsequently found in Malaysia as well as in the United States but with a different allele (F1534L) [25, 43]. Along with the emergence and spread of kdr mutations, recent studies have demonstrated pyrethroid resistance in Ae. albopictus adults from different parts of southeast Asia such as Malaysia and Thailand and from Central Africa [1,25,27,31,50,51]. Previous studies examined kdr mutations in limited number of populations, systematic examination of kdr mutations in Ae. albopictus populations from a broader geographic range would provide important information on kdr mutation distribution and potential risk of resistance spread.

In the present study, we examined mutations in the VGSC gene of *Ae. albopictus* across Asia, Europe, and North America, encompassing almost the entire range of its distribution. In addition, the association between *kdr* mutation and phenotypic resistance was assessed in a subset of populations to provide a deeper insight into the role of *kdr* mutations on pyrethroid resistance.

Materials and Methods

Mosquito sampling sites

Aedes albopictus samples were collected between 2011 and 2014 in 12 sites from 6 countries (<u>S1 Table</u>). These sites were selected based on the global distribution of *Ae. albopictus* and



Population	Ν	F1534 genotype							Allele frequencies (%)				<i>P</i> * (HWE)
		FF	FC	СС	FS	SS	FL	LL	F1534	F1534C	F1534S	F1534L	
Nagasaki, Japan	44	44	0	0	0	0	0	0	100	0	0	0	-
Guangzhou, China	62	37	0	0	2	5	4	14	63.5	0	9.5	25.4	<0.0001
Shenzhen, China	51	30	0	0	11	6	3	1	72.6	0	22.6	4.9	<0.0001
Singapore, Singapore	40	40	0	0	0	0	0	0	100	0	0	0	-
La Reunion, France	56	56	0	0	0	0	0	0	100	0	0	0	-
Arco, Italy	48	47	0	0	0	0	1	0	99.0	0	0	1.0	-
Rome, Italy	76	76	0	0	0	0	0	0	100	0	0	0	-
Athens, Greece	62	39	16	7	0	0	0	0	75.8	24.2	0	0	<0.05
California, USA	58	58	0	0	0	0	0	0	100	0	0	0	-
Texas, USA	32	32	0	0	0	0	0	0	100	0	0	0	-
Hawai'i, USA	26	26	0	0	0	0	0	0	100	0	0	0	-
Florida, USA	42	32	0	0	10	0	0	0	88.1	0	11.9	0	>0.05
Laboratory	60	60	0	0	0	0	0	0	100	0	0	0	-

Table 1. Genotyping results of F1534 alleles in the voltage-gated sodium channel gene in 12 Aedes albopictus populations.

HWE = Hardy-Weinberg equilibrium

* P refers to P value for chi-square test.

doi:10.1371/journal.pntd.0004696.t001

willingness of in-country collaborators. These sampling sites included the native home range in Southeast Asia (i.e. Guangzhou, Shenzhen [China], Nagasaki [Japan] and Serangoon [Singapore]), and derived populations (i.e. Hawai'i [USA], La Reunion [France], California, Texas, Florida [USA]], Arco, Rome [Italy], and Athens [Greece]). At all sampling sites, pyrethroids were the commonly used insecticide for vector control and agricultural pest control [52,53]. Historically, organophosphates were used for vector control since 1950s [5,54,55] in these sites. For each sample site, immature *Ae. albopictus* (larvae and pupae) were collected from more than 50 different aquatic habitats, such as discarded plastic containers, flower pots and used tires except that in La Reunion adult mosquitoes were collected using the BG-sentinel trap (Biogents, Regensburg, Germany). In each site mosquitoes were collected in one time point as indicated in <u>Table 1</u>. The field collected larvae/pupae were reared to adults and preserved for subsequent DNA analysis.

DNA extraction and kdr mutations detection

Genomic DNA was extracted from individual mosquitoes using the SYBR Green Extract-N-Amp Tissue PCR Kit (Sigma Aldrich) following the manufacturer's protocol. Extracted DNA was stored at 4°C or used immediately for PCR.

All the specimens were identified as *Ae. albopictus* using PCR with species-specific primers for the ribosomal internal transcribed spacer (ITS1 and ITS2) and 18S rDNA regions [45]. A total of 597 *Ae. albopictus* mosquitoes, ranging from 26–76 individuals per population, were subjected to *kdr* genotyping. Portions of domains II, III, IV of the VGSC gene were amplified, following protocols and primers developed by Kasai *et al* [28] (covering 989, 1011, 1016 and 1534 codon positions). PCR products were purified with ExoSAP-IT (USB, Cleveland, Ohio, USA) according to the manufacturer's protocol and directly sequenced by Genewiz Inc. (South Plainfield, NJ). The sequences were aligned and analyzed using BioEdit (<u>http://www.mbio.ncsu.edu/BioEdit/bioedit.html</u>) and Codon code (<u>http://www.codoncode.com/</u>).

Insecticide susceptibility bioassay

To determine resistance level of *Ae. albopictus* in the field, we conducted pyrethroid susceptibility bioassay in two populations from southern China (Shenzhen and Guangzhou). Briefly, in each location ~8,000 larvae were collected from 400 natural habitats and reared to adults in insectary. All specimens were identified to species by morphology. Adult females 3–5 days post emergence were subjected to insecticide susceptibility test against 0.05% deltamethrin following the standard WHO tube test protocol [10]. Control tests were performed using silicone oil, pre-impregnated papers. Adult bioassays were conducted with 20–25 mosquitoes per replicate, and 8–20 replicates per population. The number of mosquitoes being knocked down was recorded every 10 minutes during the 60 min exposure period. Mortality was scored after 24 hr recovery period. Overall, 420 female adults from Guangzhou and 150 individuals from Shenzhen were subjected to susceptibility bioassay. The susceptible Foshan strain of *Ae. albopictus* originated from Foshan city (40 Km away from Guangzhou) and has been maintained in the laboratory since 1981 with no insecticide exposure, was used as a susceptible reference population. Insecticide susceptibility bioassay was performed in China only, but not in other countries due to logistic constraints.

To establish association between *kdr* mutations and phenotypic resistance, we screened 2017 female adults from Guangzhou and 1350 from Shenzhen for deltamethrin resistance using the standard WHO tube bioassay. Here resistant individual is defined as a mosquito being alive after the 24 hr recovery period, and susceptible mosquito is defined as being dead after the 24 hr recovery period. This definition of resistance is reasonable because the 0.05% deltamethrin diagnostic dose kills 99.9% susceptible mosquitoes [56]. This screening yielded 79 and 115 resistant mosquitoes from Guangzhou and Shenzhen respectively. All these resistant mosquitoes and 153 susceptible mosquitoes were genotyped for *kdr* mutation at 1534 codon by direct sequencing.

Statistical analysis

For *kdr* mutation survey in multiple populations, mutation frequencies at each codon were calculated for each population. Frequencies of synonymous and non-synonymous mutations were presented. For non-synonymous mutations, Hardy-Weinberg equilibrium test was performed using Fisher's Exact test with Bonferroni corrections to determine the heterozygote deficit in each population. To determine the association between *kdr* mutations and resistance in the two populations from southern China, Fisher's Exact test was performed and odds ratio was determined between resistant and susceptible mosquitoes for each *kdr* allele.

To determine population resistance status to pyrethroids, mortality rates of the two populations from southern China was calculated. Resistance status was classified according to WHO (2013) criteria: resistant for <90% mortality, probable resistant for 90–98% mortality, and susceptible for >98% mortality [56]. The 50% and 95% knockdown time, KDT₅₀ and KDT₉₅, were determined based on exponential decay model.

Results

Frequency of kdr mutations

Sequences of domains II (480 bp), III (exon 1; 2,347 bp), and IV (280 bp) of the VGSC gene were obtained from a total of 597 mosquitoes. All mutations in codons 989, 1011 and 1016 within domains II or IV were synonymous (codon nomenclature is based on *Musca domestica* VGSC gene according to the accepted *kdr* codon nomenclature method). In domain III non-synonymous mutations were detected at codons 1532 and 1534. At codon 1532, a change from

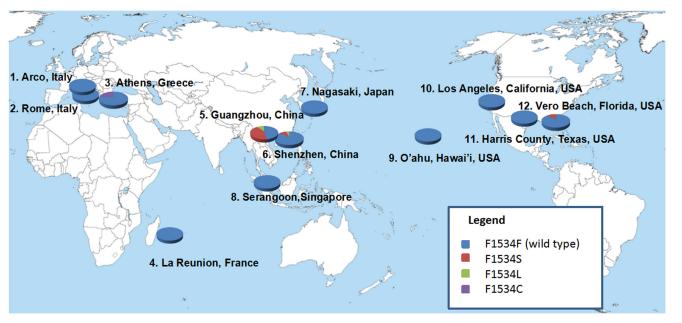


Fig 1. Distribution of mutation frequencies of Voltage-gated Sodium Channel gene at F1534 locus in 12 field Aedes albopictus populations.

doi:10.1371/journal.pntd.0004696.g001

wildtype codon ATC (isoleucine) to ACC (threonine) was detected in one population only (Rome, Italy). Thirteen out of the 40 samples were heterozygotes and one was a homozygote TT, giving an I1532T mutation frequency of 19.7%. At codon 1534, polymorphism was detected in five (Guangzhou, Shenzhen, Arco, Athens and Florida) populations out of the 12 populations examined (Table 1 and Fig 1). A total of three mutated alleles were detected. Mutations from wildtype TTC (Phe) to either TCC (Ser) or TTG (Leu) was detected in southern China (Guangzhou and Shenzhen populations), with a frequency ranging from 4.9-25.4%. Mutation from TTC (Phe) to TTG (Leu) was detected in one individual from Arco, Italy as a homozygote, giving a mutation frequency of 2.6%. Mutation from TTC (Phe) to TGC (Cys) was detected in 12 Athens individuals, of which six are heterozygous F/C and six are homozygous C/C, giving a mutation frequency of 24.2%. Mutation from TTC (Phe) to TCC (Ser) was detected in 10 individuals from Florida, of which all are heterozygotes giving a mutation frequency of 11.9%. Compared to published kdr mutation frequency in Ae. albopictus, the mutation frequency at the 1534 codon found in our populations, particularly those from southern China and Athens, Greece very high. Also, considerable number of homozygous mutant individuals was found (30.6% in Guangzhou, 13.7% in Shenzhen, and 11.3% in Athens).

Fisher's Exact test found that three out of four populations (Guangzhou, Shenzhen and Greece) were not in Hardy—Weinberg equilibrium for genotypes in codon 1534. Significant departure from Hardy—Weinberg equilibrium resulted from a heterozygote deficit.

A total of 29 synonymous mutations across domain II, III and IV were recorded [S2 Table].

Susceptibility bioassay and association with kdr mutations

Insecticide susceptibility bioassay found that *Ae. albopictus* mortality rate after the 24 hr recover period was 90.1% and 96.1% for Shenzhen and Guangzhou populations (<u>Table 2</u>). Based on the WHO criteria, *Ae. albopictus* population from Shenzhen was classified as "resistant" and the Guangzhou population as probably resistant. The 50% knockdown time (KDT₅₀) was 2.3 times in Shenzhen population compare to the susceptible laboratory colony, and 1.7

Population	n	KDT ₅₀ (95% CI)	KDT ₉₅ (95% CI)	KRR ₅₀ (95% CI)	KRR ₉₅ (95% CI)	24 hr mortality (95% CI)
Laboratory	175	10.5 (9.5–11.5)	15.5 (13.7–20.5)	1	1	100% (n.a.) [†]
Guangzhou	420	18.2 (16.4–19.6)	40.2 (36.4–46.5)	1.7 (1.7–1.7)	2.6 (2.3–2.7)	96.1% (94.0–98.2%)
Shenzhen	150	24.7 (19.1–29.4)	60.1 (55.5-66.1)	2.3 (2.0-2.6)	3.9 (3.2-4.1)	90.1% (83.5–96.7%)

Table 2. Knockdown time and mortality rate of Aedes albopictus populations from southern China using the standard WHO tube susceptibility bioassay against 0.05% deltamethrin.

KDT₅₀: Time in minutes when 50% of the tested mosquitoes were knocked down; 95% CI refers to 95% confidence interval.

KRR₅₀: Knockdown resistant ratio was calculated as KDT₅₀ field population divided by KDT₅₀ of laboratory strain;

KDT₉₅: Time in minutes when 95% of the tested mosquitoes were knocked down;

KRR₉₅: KRR₉₅ was calculated as the ratio of KDT₉₅ of field population to KDT₉₅ of laboratory strain.

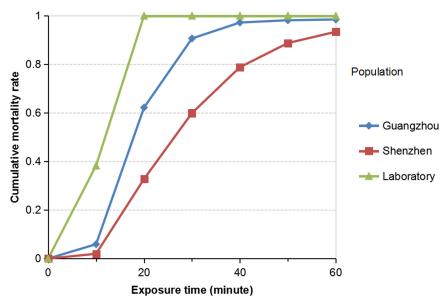
[†] n.a., not applicable.

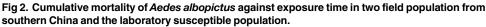
doi:10.1371/journal.pntd.0004696.t002

for the Guangzhou population (Table 2). Similar increase in knockdown time was also found in the 95% knockdown time (KDT₅₀) in field population compared to the control population. This pattern of delayed knockdown in Shenzhen and Guangzhou populations was consistent with bioassay mortality rates and population resistance classification (Fig 2).

Association between *kdr* mutation at 1534 codon and pyrethroid resistance

We genotyped 1534 codon of the VGSC gene for a total of 347 female mosquitoes from the two southern China populations that have been phenotyped for resistance to deltamethrin. Among them, 194 individuals were classified as "resistant" (being alive after the 24 hr recovery period in the WHO tube bioassay), and 153 were "susceptible". Three alleles (wildtype F1534, F1534S and F1534L) and five genotypes were detected indicating two mutations at this codon (Table 3). To determine the impact of *kdr* mutation at 1534 codon on pyrethroid resistance, F1534S and F1534L alleles were analyzed separately for their associations with deltamethrin





doi:10.1371/journal.pntd.0004696.g002

Population	Phenotype	Ν	Genotypes					Odd ratio	Fisher Exact Probability Test: <i>P</i>		
			FF	FS	SS	FL	LL	F1534S	F1534L	F1534S	F1534L
Guangzhou	R	79	39	37	0	3	0	3.3 (2.03–5.42)	0.2 (0.08-0.47)	<0.0001	>0.05
	S	81	50	13	4	11	3				
Shenzhen	R	115	37	66	5	7	0	2.7 (1.75–4.13)	0.4 (0.18–0.73)	< 0.0001	>0.05
	S	72	34	26	1	11	0				

Table 3. Genotyping results of voltage-gated sodium channel gene at 1534 codon and association between kdr mutation and phenotypic resistance in two deltamethrin resistant and susceptible Aedes albopictus populations from southern China.

R, Resistant; S, Susceptible; NA, not applicable.

doi:10.1371/journal.pntd.0004696.t003

resistance. We found that F1534S mutation frequency was significantly higher in the resistant population than in the susceptible population for both Shenzhen and Guangzhou. F1534S mutation showed increased protection against deltamethrin in both populations (odds ratio for Guangzhou 3.3, p < 0.0001; odds ratio for Shenzhen 2.7, p < 0.0001) (Table 3). On the other hand, F1534L mutation was not significantly associated with deltamethrin resistance in both populations (P > 0.05).

Discussion

The present study is by far the most comprehensive survey of kdr mutations in Ae. albopictus mosquitoes from broad geographical regions. Two important findings arose from this study. First, we identified two novel kdr mutations: I1532T and F1534S. Along domains II, III and IV of the VGSC gene, non-synonymous mutations were detected only at two codons (1532 and 1534). A novel I1532T mutation that has not been previously reported in Ae. albopictus was found uniquely present in Rome, Italy among the 12 populations examined, and it was prevalent with a frequency of 19.7%. Interestingly, this mutation was not found in the Arco population, which is 570 km away from Rome in Italy. It is worth mentioning that the mosquitoes from Arco were collected in 2011, two years prior to those collected at Rome. Hence, the difference in collection time and/or limited sample size may influence detection of this mutation at the population level. The second novel F1534S mutation was found abundant in the two populations from southern China and Florida with a frequency ranging from 9.5-22.6%. The second important finding is that distribution of kdr mutations in Ae. albopictus was patchy as evidenced by that fact among the 12 field populations examined, five populations exhibited polymorphism at codon 1532 or 1534, and 7 populations were monomorphic. Surprisingly modest F1534C mutation frequency was found in the Greece population. Pyrethroids were used primarily for personal protection in domestic applications in the urban environments. Ultra low volume sprays and long-term use of pyrethroids in surrounding agricultural fields may have accelerated the selection for pyrethroid resistance. However, whether the F1534C mutation can be used as a biomarker for pyrethroid resistance monitoring in Ae. albopictus populations in Greece need further evidence from pyrethroid resistance bioassay.

Using the mosquito samples from southern China, we established that *kdr* mutation conferred protection against deltamethrin in *Ae. albopictus* by an odds ratio of 3.3 in Guangzhou and 2.7 in Shenzhen (<u>Table 3</u>). This finding was consistent with studies on *Ae. aegypti* which reported that F1534C mutation was significantly deltamethrin resistance [25,29,32] The role of F1534C mutation in insecticide resistance was further confirmed in *Xenopus oocyte* by the demonstration of this mutation reduced the channel sensitivity to pyrethroids [32,57,58]. The present study established significant association between F1534S mutation and pyrethroid resistance in *Ae. albopictus* in the two south China populations. We found a modest frequency of *kdr* mutations in the two southern China populations. This modest frequency of *kdr* mutations may be related to intense pyrethroids usage in the past two decades in the area where major dengue outbreaks have occurred [26,59–64]. Pyrethroids have been the major insecticide used for city-wide aerial spray for adult mosquito control to contain dengue outbreaks [26,54,59–62,65]. Therefore, monitoring the *kdr* mutation frequency may aid the surveillance of pyrethroid resistance in *Ae. albopictus*.

We recognize several limitations in our study. First, only two out of 12 populations were bioassayed for pyrethroid resistance. Due to logistic constrains, it was not possible for us to collect a large number of *Ae. albopictus* larvae and conduct resistance bioassay. Second, survey on *kdr* mutation frequency on more countries would be ideal. Third, the association between *kdr* mutations and resistance was examined based on two populations, and the generality of the finding should be tested.

The findings from this study have important implication on *Ae. albopictus* control. First, the patchy distribution of *kdr* mutations in *Ae. albopictus* mosquitoes calls for developing global surveillance plan for pyrethroid resistance and developing countermeasures to mitigate the spread of resistance. It is entirely possible that many *Ae. albopictus* populations in the field are susceptible to pyrethroid, containing the spread of pyrethroid resistance would greatly preserve the effectiveness of pyrethroid insecticides. Second, significant association between *kdr* mutation and protection from deltamethrin raised the possibility that *kdr* mutation may be a viable biomarker for pyrethroid resistance surveillance in *Ae. albopictus*. We do not discount the potential role of metabolic detoxification enzymes and other resistance mechanisms in pyrethroid resistance, rather we emphasize that more research is needed to validate the correlation between *kdr* mutation and pyrethroid resistance at the population level.

Supporting Information

S1 Table. Detailed description of *Aedes albopictus* mosquito samples used in the study. (DOCX)

S2 Table. Synonymous mutation frequency of the voltage-gated sodium channel gene domains II, III and IV in *Aedes albopictus* populations. (XLSX)

Acknowledgments

The authors wish to thank A. Della Torre, G. Gasperi, N. Papadopoulos, H. Delatte, Weixiong Yin, Shuli Xu, Noboru Minakawa, M. Metzer, Chris Fredregill, and C. Smartt for helping with the mosquito sample collection.

Author Contributions

Conceived and designed the experiments: MB DZ GY XGC. Performed the experiments: JX RL RS DZ XW. Analyzed the data: JX DZ GZ. Contributed reagents/materials/analysis tools: SC JX MB SC YL JD. Wrote the paper: JX MB GZ EL GY XGC.

References

Medlock JM, Hansford KM, Schaffner F, Versteirt V, Hendrickx G, Zeller H, et al. A Review of the Invasive Mosquitoes in Europe: Ecology, Public Health Risks, and Control Options. Vector-Borne Zoonotic Dis. 2012; 12: 435–447. doi: 10.1089/vbz.2011.0814 PMID: 22448724

- Bonizzoni M, Gasperi G, Chen X, James A a. The invasive mosquito species Aedes albopictus: Current knowledge and future perspectives. Trends Parasitol. 2013; 29: 460–468. doi: <u>10.1016/j.pt.2013.07</u>. 003 PMID: <u>23916878</u>
- Lambrechts L, Scott TW, Gubler DJ. Consequences of the expanding global distribution of Aedes albopictus for dengue virus transmission. PLoS Negl Trop Dis. 2010; 4: e646. doi: <u>10.1371/journal.pntd.</u> 0000646 PMID: 20520794
- 4. Cao-Lormeau V-M, Musso D. Emerging arboviruses in the Pacific. Lancet. Elsevier Ltd; 2014; 384: 1571–1572.
- Schaffner F, Medlock JM, Van Bortel W. Public health significance of invasive mosquitoes in Europe. Clin Microbiol Infect. 2013; 19: 685–692. doi: <u>10.1111/1469-0691.12189</u> PMID: <u>23574618</u>
- 6. Stenhouse S a, Plernsub S, Yanola J, Lumjuan N, Dantrakool A, Choochote W, et al. Detection of the V1016G mutation in the voltage-gated sodium channel gene of Aedes aegypti (Diptera: Culicidae) by allele-specific PCR assay, and its distribution and effect on deltamethrin resistance in Thailand. Parasit Vectors. Parasites & Vectors; 2013; 6: 253.
- Rosen L, Shroyer D a., Tesh RB, Freier JE, Lien JC. Transovarial transmission of dengue viruses by mosquitoes: Aedes albopictus and Aedes aegypti. Am J Trop Med Hyg. 1983; 32: 1108–1119. PMID: 6625066
- Struchiner CJ, Rocklöv J, Wilder-Smith a, Massad E. Increasing dengue incidence in Singapore over the Past 40 Years: Population growth, climate and mobility. PLoS One. 2015; 10: 1–14.
- Weaver SC, Lecuit M. Chikungunya Virus and the Global Spread of a Mosquito-Borne Disease. N Engl J Med. 2015; 372: 1231–1239. doi: <u>10.1056/NEJMra1406035</u> PMID: <u>25806915</u>
- Liu H, Cupp EW, Guo A, Liu N. Insecticide resistance in Alabama and Florida mosquito strains of Aedes albopictus. J Med Entomol. 2004; 41: 946–952. PMID: <u>15535626</u>
- 11. Chouin-Cameiro T, Vega-Rua A, Vazeille M, Yebakima A, Girod R, Goindin D, et al. Differential Susceptibilities of *Aedes aegypti* and *Aedes albopictus* from the Americas to Zika Virus. PLoS Negl Trop Dis. Public Library of Science; 2016; 10: e0004543.
- 12. Tsetsarkin KA, Vanlandingham DL, McGee CE, Higgs S. A single mutation in chikungunya virus affects vector specificity and epidemic potential. PLoS Pathog. 2007; 3: e201. PMID: <u>18069894</u>
- Masetti A, Rivasi F, Bellini R. Mosquito-based survey for the detection of flaviviruses and filarial nematodes in Aedes albopictus and other anthropophilic mosquitoes collected in northern Italy. New Microbiol. 2008; 31: 457–65. PMID: 19123300
- Tsetsarkin K a, SC Weaver. Sequential adaptive mutations enhance efficient vector switching by Chikungunya virus and its epidemic emergence. PLoS Pathog. 2011; 7: e1002412. doi: <u>10.1371/journal.</u> <u>ppat.1002412</u> PMID: <u>22174678</u>
- Kushwah RBS, Dykes CL, Kapoor N, Adak T, Singh OP. Pyrethroid-resistance and presence of two knockdown resistance (kdr) mutations, F1534C and a novel mutation T1520I, in Indian Aedes aegypti. PLoS Negl Trop Dis. 2015; 9: e3332. doi: 10.1371/journal.pntd.0003332 PMID: 25569164
- 16. Grard G, Caron M, Mombo IM, Nkoghe D, Mboui Ondo S, Jiolle D, et al. Zika Virus in Gabon (Central Africa)—2007: A New Threat from Aedes albopictus? PLoS Negl Trop Dis. 2014; 8: 1–6.
- 17. Wong P-SJ, Li MI, Chong C-S, Ng L-C, Tan C-H. *Aedes (Stegomyia) albopictus* (Skuse): A Potential Vector of Zika Virus in Singapore. PLoS Negl Trop Dis. Public Library of Science; 2013; 7: e2348.
- Musso D, Nilles EJ, Cao-Lormeau VM. Rapid spread of emerging Zika virus in the Pacific area. Clin Microbiol Infect. 2014; 1–5.
- Abramides GC, Roiz D, Guitart R, Quintana S, Giménez N. Control of the Asian tiger mosquito (Aedes albopictus) in a firmly established area in Spain: risk factors and people's involvement. Trans R Soc Trop Med Hyg. 2013; 107: 706–14. doi: <u>10.1093/trstmh/trt093</u> PMID: <u>24114673</u>
- Scholte E, Dik M. Findings and control of two invasive exotic mosquito species, Aedes albopictus and Ae. atropalpus (Diptera: Culicidae) in the Netherlands, 2011. Euro Mosq Bull. 2012; 30: 1–14. Available: http://mosquito-surveillance.com/downloads/Scholte_et_al-2012-Findings_and_control_of_two invasive_exotic_species-Ae_albopictus-and-Ae_atropalpus_in_The_Netherlands_2011.pdf
- Abramides GC, Roiz D, Guitart R, Quintana S, Guerrero I, Giménez N. Effectiveness of a multiple intervention strategy for the control of the tiger mosquito (Aedes albopictus) in Spain. Trans R Soc Trop Med Hyg. 2011; 105: 281–288. doi: 10.1016/j.trstmh.2011.01.003 PMID: 21466887
- 22. Caputo B, Ienco A, Manica M, Petrarca V, Rosà R, della Torre A. New adhesive traps to monitor urban mosquitoes with a case study to assess the efficacy of insecticide control strategies in temperate areas. Parasit Vectors. BioMed Central Ltd; 2015; 8: 134.
- Banks SD, Murray N, Wilder-Smith A, Logan JG. Insecticide-treated clothes for the control of vectorborne diseases: a review on effectiveness and safety. Med Vet Entomol. 2014; 28 Suppl 1: 14–25. doi: 10.1111/mve.12068 PMID: 24912919

- Fonseca DM, Unlu I, Crepeau T, Farajollahi A, Healy SP, Bartlett-Healy K, et al. Area-wide management of Aedes albopictus. Part 2: Gauging the efficacy of traditional integrated pest control measures against urban container mosquitoes. Pest Manag Sci. 2013; 69: 1351–1361. doi: <u>10.1002/ps.3511</u> PMID: <u>23649950</u>
- Kamgang B, Marcombe S, Chandre F, Nchoutpouen E, Nwane P, Etang J, et al. Insecticide susceptibility of Aedes aegypti and Aedes albopictus in Central Africa. Parasit Vectors. BioMed Central Ltd; 2011; 4: 79.
- World Health Organization. Global insecticide use for vector-borne disease control, a 10 year assessment (2000–2009). 2011.
- Ishak IH, Jaal Z, Ranson H, Wondji CS. Contrasting patterns of insecticide resistance and knockdown resistance (kdr) in the dengue vectors Aedes aegypti and Aedes albopictus from Malaysia. Parasit Vectors. London: BioMed Central; 2015; 8: 181.
- Kasai S, Ng LC, Lam-Phua SG, Tang CS, Itokawa K, Komagata O, et al. First detection of a putative knockdown resistance gene in major mosquito vector, Aedes albopictus. Jpn J Infect Dis. 2011; 64: 217–221. PMID: <u>21617306</u>
- 29. Marcombe S, Darriet F, Tolosa M, Agnew P, Duchon S, Etienne M, et al. Pyrethroid Resistance Reduces the Efficacy of Space Sprays for Dengue Control on the Island of Martinique (Caribbean). Kittayapong P, editor. PLoS Negl Trop Dis. San Francisco, USA: Public Library of Science; 2011; 5: e1202. doi: 10.1371/journal.pntd.0001202 PMID: 21713017
- World Health Organization. Dengue: guidelines for diagnosis, treatment, prevention, and control [Internet]. WHO. 2009.
- **31.** Chuaycharoensuk T, Juntarajumnong W, Boonyuan W, Bangs MJ, Akratanakul P, Thammapalo S, et al. Frequency of pyrethroid resistance in Aedes aegypti and Aedes albopictus (Diptera: Culicidae) in Thailand. J Vector Ecol. United States; 2011; 36: 204–212.
- Hu Z, Du Y, Nomura Y, Dong K. A sodium channel mutation identified in Aedes aegypti selectively reduces cockroach sodium channel sensitivity to type I, but not type II pyrethroids. Insect Biochem Mol Biol. 2011; 41: 9–13. doi: <u>10.1016/j.ibmb.2010.09.005</u> PMID: <u>20869441</u>
- Martinez-Torres D, Chandre F, Williamson MS, Darriet F, Bergé JB, Devonshire a L, et al. Molecular characterization of pyrethroid knockdown resistance (kdr) in the major malaria vector Anopheles gambiae s.s. Insect Mol Biol. 1998; 7: 179–84. PMID: <u>9535162</u>
- Platt N, Kwiatkowska RM, Irving H, Diabaté a, Dabire R, Wondji CS. Target-site resistance mutations (kdr and RDL), but not metabolic resistance, negatively impact male mating competiveness in the malaria vector Anopheles gambiae. Heredity (Edinb). 2015; 1–10.
- Zhong D, Chang X, Zhou G, He Z, Fu F, Yan Z, et al. Relationship between knockdown resistance, metabolic detoxification and organismal resistance to pyrethroids in Anopheles sinensis. PLoS One. 2013; 8: e55475. doi: 10.1371/journal.pone.0055475 PMID: 23405157
- 36. Chang X, Zhong D, Fang Q, Hartsel J, Zhou G, Shi L, et al. Multiple resistances and complex mechanisms of Anopheles sinensis mosquito: a major obstacle to mosquito-borne diseases control and elimination in China. PLoS Negl Trop Dis. 2014; 8: e2889. doi: <u>10.1371/journal.pntd.0002889</u> PMID: <u>24852174</u>
- Yanola J, Chamnanya S, Lumjuan N, Somboon P. Insecticides resistance in the Culex quinquefasciatus populations from northern Thailand and possible resistance mechanisms. Acta Trop. 2015;
- Low VL, Chen CD, Lim PE, Lee HL, Tan TK, Lim Y a L, et al. First molecular genotyping of voltage gated sodium channel alleles in Culex quinquefasciatus populations in Malaysia. Pestic Biochem Physiol. 2013; 107: 127–31. doi: <u>10.1016/j.pestbp.2013.06.004</u> PMID: <u>25149246</u>
- Brengues C, Hawkes NJ, Chandre F, McCarroll L, Duchon S, Guillet P, et al. Pyrethroid and DDT cross-resistance in Aedes aegypti is correlated with novel mutations in the voltage-gated sodium channel gene. Med Vet Entomol. 2003; 17: 87–94. PMID: <u>12680930</u>
- Harris AF, Rajatileka S, Ranson H. Pyrethroid resistance in Aedes aegypti from Grand Cayman. Am J Trop Med Hyg. 2010; 83: 277–84. doi: 10.4269/ajtmh.2010.09-0623 PMID: 20682868
- 41. Alvarez LC, Ponce G, Saavedra-Rodriguez K, Lopez B, Flores AE. Frequency of V1016I and F1534C mutations in the voltage-gated sodium channel gene in Aedes aegypti in Venezuela. Pest Manag Sci. England; 2015; 71: 863–869.
- Mousson L, Dauga C, Garrigues T, Schaffner F, Vazeille M, Failloux A-B. Phylogeography of Aedes (Stegomyia) aegypti (L.) and Aedes (Stegomyia) albopictus (Skuse) (Diptera: Culicidae) based on mitochondrial DNA variations. Genet Res. 2005; 86: 1–11. PMID: <u>16181519</u>
- **43.** Pittendrigh B, Reenan R, ffrench-Constant RH, Ganetzky B. Point mutations in the Drosophila sodium channel gene para associated with resistance to DDT and pyrethroid insecticides. Mol Gen Genet. GERMANY; 1997; 256: 602–610.

- He H, Chen AC, Davey RB, Ivie GW, George JE. Identification of a point mutation in the para-type sodium channel gene from a pyrethroid-resistant cattle tick. Biochem Biophys Res Commun. UNITED STATES; 1999; 261: 558–561.
- Wang SY, Barile M, Wang GK. A phenylalanine residue at segment D3-S6 in Nav1.4 voltage-gated Na(+) channels is critical for pyrethroid action. Mol Pharmacol. United States; 2001; 60: 620–628.
- Barbosa S, Black WC 4th, Hastings I. Challenges in estimating insecticide selection pressures from mosquito field data. PLoS Negl Trop Dis. United States; 2011; 5: e1387.
- Vera-Maloof FZ, Saavedra-Rodriguez K, Elizondo-Quiroga AE, Lozano-Fuentes S, Black WC Iv. Coevolution of the IIe1,016 and Cys1,534 Mutations in the Voltage Gated Sodium Channel Gene of Aedes aegypti in Mexico. PLoS Negl Trop Dis. United States; 2015; 9: e0004263.
- Davies T. G. E. W MS. Interactions of pyrethroids with the voltage-gated sodium channel. Bayer Crop J. 2009; 62: 159–178.
- 49. Jones CM, Liyanapathirana M, Agossa FR, Weetman D, Ranson H, Donnelly MJ, et al. Footprints of positive selection associated with a mutation (N1575Y) in the voltage-gated sodium channel of Anopheles gambiae. Proc Natl Acad Sci U S A. United States; 2012; 109: 6614–6619.
- Marcombe S, Farajollahi A, Healy SP, Clark GG, Fonseca DM. Insecticide resistance status of United States populations of Aedes albopictus and mechanisms involved. PLoS One. 2014; 9: e101992. doi: 10.1371/journal.pone.0101992 PMID: 25013910
- Karunaratne SHPP, Weeraratne TC, Perera MDB, Surendran SN. Insecticide resistance and, efficacy of space spraying and larviciding in the control of dengue vectors Aedes aegypti and Aedes albopictus in Sri Lanka. Pestic Biochem Physiol. Elsevier Inc.; 2013; 107: 98–105.
- WHO global malaria program. Global plan for insecticide resistance management in malaria vectors. World Heal Organ Press. 2012; 13. Available: <u>http://apps.who.int/iris/bitstream/10665/44846/1/</u> 9789241564472_eng.pdf
- Vector control for malaria and other mosquito-borne diseases. Report of a WHO study group. World Health Organization technical report series. SWITZERLAND; 1995.
- Nkya TE, Akhouayri I, Kisinza W, David J-P. Impact of environment on mosquito response to pyrethroid insecticides: facts, evidences and prospects. Insect Biochem Mol Biol. 2013; 43: 407–16. doi: <u>10.1016/j.ibmb.2012.10.006</u> PMID: <u>23123179</u>
- 55. Kioulos I, Kampouraki A, Morou E, Skavdis G, Vontas J. Insecticide resistance status in the major West Nile virus vector Culex pipiens from Greece. Pest Manag Sci. England; 2014; 70: 623–627.
- 56. World Health Organization. Test procedures for insecticide resistance monitoring in malaria vector mosquitoes [Internet]. WHO. 2013.
- Dong K, Du Y, Rinkevich F, Nomura Y, Xu P, Wang L, et al. Molecular biology of insect sodium channels and pyrethroid resistance. Insect Biochem Mol Biol. 2014; 50: 1–17. doi: <u>10.1016/j.ibmb.2014.03.</u> 012 PMID: <u>24704279</u>
- Du Y, Nomura Y, Satar G, Hu Z, Nauen R, He SY, et al. Molecular evidence for dual pyrethroid-receptor sites on a mosquito sodium channel. Proc Natl Acad Sci. 2013; 110: 11785–11790. doi: <u>10.1073/pnas.</u> 1305118110 PMID: 23821746
- Zhang W, Jiang F, Ou J. Global pesticide consumption and pollution: with China as a focus. Proc Int Acad Ecol Environ Sci. 2011; 1: 125–144.
- Wang S, Wang Z, Zhang Y, Wang J, Guo R. Pesticide residues in market foods in Shaanxi Province of China in 2010. Food Chem. 2013; 138: 2016–2025. doi: <u>10.1016/j.foodchem.2012.11.116</u> PMID: <u>23411338</u>
- 61. Matsuo N, Mori T. Pyrethroids: From Chrysanthemum to Modern Industrial Insecticide [Internet]. Topics in current chemistry. 2012.
- **62.** van den Berg H. Global status of DDT and its alternatives for use in vector control to prevent disease. Environ Health Perspect. United States; 2009; 117: 1656–1663.
- 63. Li C-X, Kaufman PE, Xue R-D, Zhao M-H, Wang G, Yan T, et al. Relationship between insecticide resistance and kdr mutations in the dengue vector Aedes aegypti in Southern China. Parasit Vectors. England; 2015; 8: 325.
- 64. Ooi EE. The re-emergence of dengue in China. BMC Med. 2015; 13: 99. doi: <u>10.1186/s12916-015-0345-0</u> PMID: <u>25925732</u>
- Weston DP, Holmes RW, You J, Lydy MJ. Aquatic toxicity due to residential use of pyrethroid insecticides. Environ Sci Technol. 2005; 39: 9778–9784. PMID: <u>16475366</u>