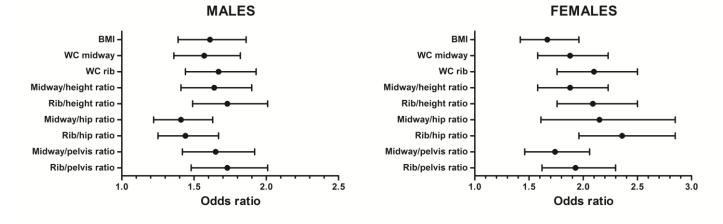
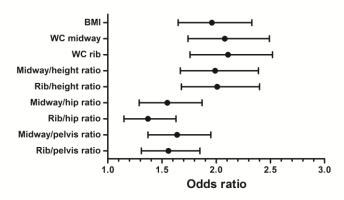
**S1 Figs.** Odds ratios (95% CI) of having non-optimal cardiometabolic risk features for a one standard deviation increase in each obesity measure.

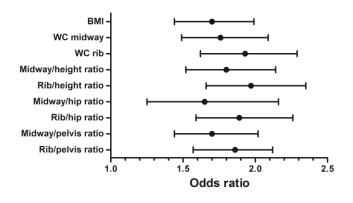
# HIGH TRIGLYCERIDES



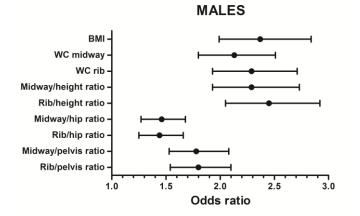
## LOW HDL-C

MALES



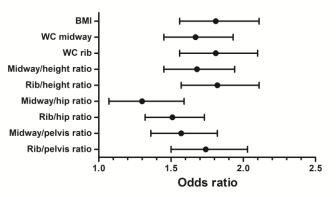


## **HIGH BLOOD PRESSURE**

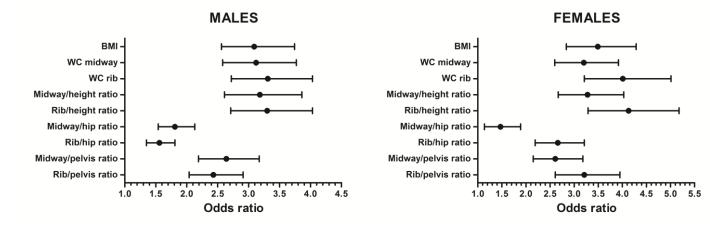


FEMALES

**FEMALES** 



#### **INSULIN RESISTANCE**



## IMPAIRED FASTING GLUCOSE

