

### 

**Citation:** Jacobson PC, Hansen GJA, Bethke BJ, Cross TK (2017) Disentangling the effects of a century of eutrophication and climate warming on freshwater lake fish assemblages. PLoS ONE 12 (8): e0182667. https://doi.org/10.1371/journal. pone.0182667

Editor: Hans G. Dam, University of Connecticut, UNITED STATES

Received: March 22, 2017

Accepted: July 13, 2017

Published: August 4, 2017

**Copyright:** © 2017 Jacobson et al. This is an open access article distributed under the terms of the Creative Commons Attribution License, which permits unrestricted use, distribution, and reproduction in any medium, provided the original author and source are credited.

**Data Availability Statement:** All relevant data are within the paper and its Supporting Information files.

**Funding:** This research was supported by the United States Federal Aid in Sport Fish Restoration program.

**Competing interests:** The authors have declared that no competing interests exist.

**RESEARCH ARTICLE** 

# Disentangling the effects of a century of eutrophication and climate warming on freshwater lake fish assemblages

#### Peter C. Jacobson<sup>1</sup>\*, Gretchen J. A. Hansen<sup>2</sup>, Bethany J. Bethke<sup>3</sup>, Timothy K. Cross<sup>4</sup>

Minnesota Department of Natural Resources, Park Rapids, Minnesota, United States of America,
Minnesota Department of Natural Resources, St. Paul, Minnesota, United States of America,
Minnesota Department of Natural Resources, Duluth, Minnesota, United States of America,
Minnesota Department of Natural Resources, Duluth, Minnesota, United States of America,
Minnesota Department of Natural Resources, Duluth, Minnesota, United States of America,
Minnesota Department of Natural Resources, Duluth, Minnesota, United States of America,

\* peter.jacobson@state.mn.us

### Abstract

Eutrophication and climate warming are profoundly affecting fish in many freshwater lakes. Understanding the specific effects of these stressors is critical for development of effective adaptation and remediation strategies for conserving fish populations in a changing environment. Ecological niche models that incorporated the individual effects of nutrient concentration and climate were developed for 25 species of fish sampled in standard gillnet surveys from 1,577 Minnesota lakes. Lake phosphorus concentrations and climates were hindcasted to a pre-disturbance period of 1896–1925 using existing land use models and historical temperature data. Then historical fish assemblages were reconstructed using the ecological niche models. Substantial changes were noted when reconstructed fish assemblages were compared to those from the contemporary period (1981–2010). Disentangling the sometimes opposing, sometimes compounding, effects of eutrophication and climate warming was critical for understanding changes in fish assemblages. Reconstructed abundances of eutrophication-tolerant, warmwater taxa increased in prairie lakes that experienced significant eutrophication and climate warming. Eutrophication-intolerant, warmwater taxa abundance increased in forest lakes where primarily climate warming was the stressor. Coolwater fish declined in abundance in both ecoregions. Large changes in modeled abundance occurred when the effects of both climate and eutrophication operated in the same direction for some species. Conversely, the effects of climate warming and eutrophication operated in opposing directions for other species and dampened net changes in abundance. Quantifying the specific effects of climate and eutrophication will allow water resource managers to better understand how lakes have changed and provide expectations for sustainable fish assemblages in the future.

### Introduction

Climate change and eutrophication are potent environmental stressors that are altering the fundamental ecological processes that structure freshwater communities throughout the world

[1,2]. Significant shifts in thermal and nutrient regimes of lakes are manifested from phytoplankton and periphyton communities, up through zooplankton and benthic invertebrates, and ultimately to fish [3,4]. Since fish integrate the effects of stressors from lower trophic levels, they are valuable organisms for understanding the consequences of large-scale environmental changes [5]. Disentangling the effects of these multiple stressors is required to fully understand the consequences of climate warming and eutrophication on freshwater ecosystems [6,7] and the fish communities they support.

As climate changes the thermal structure of lakes, fish are influenced through a number of pathways and processes [8,9]. Epilimnetic warming affects shallow-dwelling taxa, while altered thermal and oxygen stratification regimes affect hypolimnetic dwellers [10,11]. Although effects of climate change on freshwater fish from all thermal guilds have been documented [8,12], there is still uncertainty about lake ecosystem responses and effects are likely not uniform across all lakes or across taxa [4,13]. Within geographic regions, coherence of lake temperature, solar radiation, and other similar variables can vary considerably [14]. Lake size, depth, and water clarity play a large role in how lakes respond to climate change [15–17]. Because lake size, depth, and water clarity play a large role in structuring fish communities [18], differences in these characteristics across lakes must be accounted for before the impacts of climate change can be isolated.

Eutrophication has substantially altered fish assemblages around the world [19] and can confound community responses to climate change even further [20,21]. Excessive nutrient loading can substantially change habitat-related properties that can determine fish assemblages. For example, increased phytoplankton-based turbidity shades out rooted macrophytes [22] that are critical habitat for phytophilic fish taxa. Increased periphyton can degrade spawning substrates [23] and reduce habitat for many benthophilic fish taxa. Increased primary productivity also reduces hypolimnetic oxygen concentrations for many fish [24]. Many of the eutrophication-related responses have the potential to mask or exacerbate fish assemblage responses to a changing climate [3].

Eutrophication and climate warming have affected many lakes in Minnesota [25,26]. Native prairies in the southern and western portion of the state were converted to row-crop agriculture in the late 1800s and early 1900s [27]. Nutrient and sediment loadings into lakes increased significantly as agricultural practices (e.g. enhanced drainage, increased fertilization, and concentrated livestock production) intensified in the 1950s [28]. By the late 1900s, many lakes in the agricultural portion of Minnesota were severely impaired by eutrophication [29]. Lakes in the northern portion of the state have largely been spared from nutrient enrichment because their watersheds have largely remained forested [25,30]. In addition, the climate has warmed across the entire state in recent years [31]. These extensive changes in climate and land use provide a natural experiment to quantify the effects of climate and eutrophication on fish in lakes.

Ecological niche modeling that incorporates specific effects of individual stressors has proven useful for disentangling multiple-stressor impacts on biotic communities [32,33]. Each stressor can enter the model if a quantifiable, representative variable can be identified. Individual taxa are modeled separately, which is useful since effects are stressor- and taxa-specific. Ecological niche models that include stressor variables generally describe realized Grinnellian niches [34] focused on existing occurrences or densities of animals in the environment, rather than fundamental niches based on laboratory-measured physiologic responses [35].

Understanding the specific effects of eutrophication and climate warming is of critical importance for water resource managers and policy makers. Minnesota's lake fish taxa differ in their thermal and eutrophication tolerances [24,29] and responses to the combined influence of thermal change and eutrophication may not be straightforward. For example, the

combined response of some taxa to the two stressors may offset each other when they act in opposite directions. Taxa-specific approaches that quantify the influence of multiple stressors concurrently are required for fully understanding the response of fish assemblages to environmental change. Here, taxa-specific ecological niche models were developed to quantify the influence of air temperature and nutrient concentrations on the contemporary abundance of lake fishes spanning a range of thermal and eutrophication tolerances. Then, lake productivities and climates were hindcast to a pre-disturbance period using existing land use models and historical air temperature data. Finally, historical fish assemblages in pre-disturbance conditions were reconstructed to estimate changes in fish species abundance and community composition over the previous century.

#### Materials and methods

#### Contemporary fish abundance estimation

Empirical ecological niche models were developed for 25 species of fish commonly captured in Minnesota Department of Natural Resources (MDNR) lake netting assessments (Table 1). The Minnesota Department of Natural Resources has the authority to regulate, manage, and undertake the scientific collection of fish in the waters of the state. Collection of fish for this

Species	Common Name	Guild		
Ambloplites rupestris	rock bass	Intolerant Coolwater		
Ameiurus nebulosus	brown bullhead	Intolerant Coolwater		
Esox lucius	northern pike	Intolerant Coolwater		
Esox masquinongy	muskellunge	Intolerant Coolwater		
Micropterus dolomieu	smallmouth bass	Intolerant Coolwater		
Amia calva	bowfin	Tolerant Coolwater		
Catostomus commersoni	white sucker	Tolerant Coolwater		
Moxostoma anisurum	silver redhorse	Tolerant Coolwater		
Moxostoma macrolepidotum	shorthead redhorse	Tolerant Coolwater		
Perca flavescens	yellow perch	Tolerant Coolwater		
Sander vitreus	walleye	Tolerant Coolwater		
Ameiurus natalis	yellow bullhead	Intolerant Warmwater		
Lepomis cyanellus	green sunfish	Intolerant Warmwater		
Lepomis gibbosus	pumpkinseed	Intolerant Warmwater		
Lepomis machrochirus	bluegill	Intolerant Warmwater		
Micropterus salmoides	largemouth bass	Intolerant Warmwater		
Ameiurus melas	black bullhead	Tolerant Warmwater		
Aplodinotus grunniens	freshwater drum	Tolerant Warmwater		
Cyprinus carpio	common carp	Tolerant Warmwater		
Ictalurus punctatus	channel catfish	Tolerant Warmwater		
Ictiobus cyprinellus	bigmouth buffalo	Tolerant Warmwater		
Morone chrysops	white bass	Tolerant Warmwater		
Notemigonus crysoleucas	golden shiner	Tolerant Warmwater		
Pomoxis annularis	white crappie	Tolerant Warmwater		
Pomoxis nigromaculatus	black crappie	Tolerant Warmwater		

Table 1. Species list.

List of fish species used for ecological niche modeling, with eutrophication tolerance and thermal guild assigned by ecological niche modeling results from this study.

https://doi.org/10.1371/journal.pone.0182667.t001

study was completed under that authority and all guidelines and standard procedures for field sampling methods were followed, including the release of live fish back into the lake. Lakes are considered public lands in the State of Minnesota. Relative abundance (catch per net, CPE) was determined from standardized MDNR gillnetting assessments on 1,577 lakes from 1993 through 2010. Gillnets, consisting of 75m of graded-mesh multifilament material (15m panels of 19, 25, 38, 51, and 64mm bar-measure mesh x 2m deep), were set overnight during the months of June, July, and August. The nets (n = 2 to 15 for each assessment based on lake size) were set near the lake bottom at or above the thermocline, generally targeting epilimnetic dwellers (primarily cool and warmwater taxa). Coldwater fish species are poorly sampled in these sets because they occur deeper in the hypolimnia and were not included in this analysis. Mean CPE of cool and warmwater species that were captured in at least 2% of lakes (species listed in Table 1) were calculated for individual lakes for the period from 1993 through 2010 (lakes were typically resampled every 5–10 years).

#### Ecological niche modeling

Taxa-specific ecological niche models were developed using generalized additive models (GAMs). The effects of several environmental and ecological stressor variables on the relative abundance of each species were quantified with the models. GAMs are particularly useful for modeling the ecological niche of biological organisms because they directly incorporate non-linear smoothing to describe the effects of predictors on the response variable [36] and are increasingly being used to model aquatic communities [37,38]. Two proxy variables that represented the ecological stressors of climate warming and eutrophication along with three environmental variables (lake size, depth, and alkalinity) known to affect fish populations in lakes [39,40] were used as predictor variables in the models. Taxa-specific model responses were used to develop tolerance classifications for climate and eutrophication by examining response shapes and peaks in relative abundance [41], along with considering previous classifications of cool and warmwater fishes [10] and eutrophication [29]. Taxa were grouped into two thermal preference classes (coolwater and warmwater) and two classes based on their tolerance to eutrophication (intolerant and tolerant).

Mean annual air temperature (MAT), which integrates a number of ecological effects across all seasons, was used as a proxy variable that captured the effects of climate on fish assemblages. Lake-specific air temperature data were developed from high resolution spatial interpolations of historic air temperatures available from the Oregon State University PRISM Climate Group (http://prism.oregonstate.edu, retrieved 3 Dec 2015). Air temperatures were estimated for the geographical center of each lake for the period from 1981–2010 using the geoknife package in R [42] and mean values over the entire 30 year period were calculated for each lake.

Phosphorus was selected as a proxy variable that captured the effects of eutrophication because it is the primary limiting nutrient in many lakes, including Minnesota [29,30]. Mean summer epilimnetic total phosphorus concentration (TP) and total alkalinity field measurements were obtained from Minnesota Pollution Control Agency (MPCA) and MDNR databases for the period from 1993 through 2005. Epilimnetic water samples were collected using either a 2 m long, 32 mm diameter polyvinyl chloride (PVC) pipe integrated sampler or surface grab samples. Chemical analyses of total P were performed by the Minnesota Department of Agriculture, Minnesota Department of Health, or at MPCA-approved laboratories. MPCA data is available online (https://www.pca.state.mn.us/water/water-quality-data, accessed 23 Jun 2017).

The *mgcv* (multiple generalized cross validation package [43] in the statistical program R Version 3.2.4 (R Core Team 2016) was used for the development of the GAMs. The *mgcv* implementation fitted a series of penalized regression splines as smoothing functions for each

predictor variable and suggested degrees of freedom for smooth terms by minimizing the generalized cross validation score. Fish relative abundances were transformed as  $log_e(CPE+0.1)$ and by z-scores (subtracting the species-specific mean and dividing by the species-specific standard deviation) to allow for standardized comparisons among species. Lake size (ha) and depth (m) were log transformed and total alkalinity was square root transformed to normalize their distributions. Response surfaces of relative abundances were estimated from joint smooths of MAT and TP. The joint smooths allowed for the visualization of how responses of each variable changed as a function of the other variable. Individual responses can be visualized as slices through the response surface at specific values of the other variable. These interaction of MAT and TP can also be visualized as the shape of the slices change as a function of the other variable. Environmental variables (lake size, depth, and total alkalinity) were entered into the model as single variable smooth terms. A Gaussian family, with an identity link function, was used for each GAM and a dimension basis of k = 4, was used to limit the degrees of freedom for each smooth term [43].

#### Pre-disturbance condition and fish assemblage reconstruction

Pre-disturbance lake conditions were estimated for climate and eutrophication variables which provided inputs into species-specific ecological niche models. Pre-disturbance climate was calculated from historical air temperatures retrieved from the PRISM data set using identical methods as the contemporary climate data for comparison to present-day conditions. Annual lake-specific air temperatures from 1896–1925 (a thirty year period of the same duration as the contemporary period) were processed using the geoknife package in R [42], and mean values over the entire 30 year period were calculated for each lake.

Pre-disturbance land use corresponded to the late 1800s when prairies were first converted to agriculture and urban areas started to develop in Minnesota. Pre-disturbance eutrophication status was estimated by hindcasting the lake phosphorus model developed by Cross and Jacobson [30] to undisturbed conditions for each lake. The model directly uses a watershed land use disturbance variable that can be set to zero to characterize undisturbed conditions. First, a linear version was derived from the original, nonlinear model presented in Fig 2 of Cross and Jacobson [30]:

$$TP = e^{4.05 - 0.454 \ln(depth) - 0.472 outwash + 1.60 disturbance}$$
(1)

where TP = mean summer epilimnetic total phosphorus concentration (µg/l), depth = maximum lake depth (m), outwash = proportion of glacial outwash soils in watershed, disturbance = proportion of disturbed land uses (agricultural, urban, and mining) in watershed. Assuming depth and proportion of outwash soils remained constant over both periods, estimation of predisturbance lake productivity collapses to:

$$TP_{p} = e^{\ln(TPc) - 1.60 disturbance}$$
(2)

where  $TP_p$  = pre-disturbance mean summer epilimnetic phosphorus concentration (µg/l),  $TP_c$  = contemporary, observed mean summer epilimnetic phosphorus concentration (µg/l), and *disturbance* = proportion disturbed land uses (agricultural, urban, and mining) currently in watershed. Watershed delineations were available for 1,236 lakes in the analysis. Contemporary values of land uses were calculated with the 2001 National Land Cover Database [44]. Level 1 continental ecoregions [45] were also used to group lakes into the three major land types within the state (Northern Forests, Eastern Temperate Forests, and Great Plains). Level 1 ecoregions names were simplified from Northern Forests to forest, Eastern Temperate Forests to transition, and Great Plains to prairie ecoregions.

Pre-disturbance fish assemblages were estimated by using the derived historical conditions as inputs to taxa-specific ecological niche models. Lake-specific CPEs were calculated from the fitted GAM models for each species to explore changes in abundance from pre-disturbance to contemporary conditions. The effects of climate warming and eutrophication on the relative abundance of each taxa were examined independently by using pre-disturbance conditions for one stressor while holding the other at contemporary levels, and then collectively by using pre-disturbance levels for both stressors.

#### Results

#### Ecological niche models

Generalized additive models described between 1.2 and 57.6% of deviance in fish relative abundance for the 25 species (S1 Table). Joint fits of the effects of mean annual temperature and total phosphorus concentration on relative abundance were statistically significant ( $\alpha \le 0.05$ ) for all 25 taxa (S1 Table). Taxa-specific combinations of lake size, maximum depth, and total alkalinity were also significant variables in many of the models (S1 Fig and S1 Table).

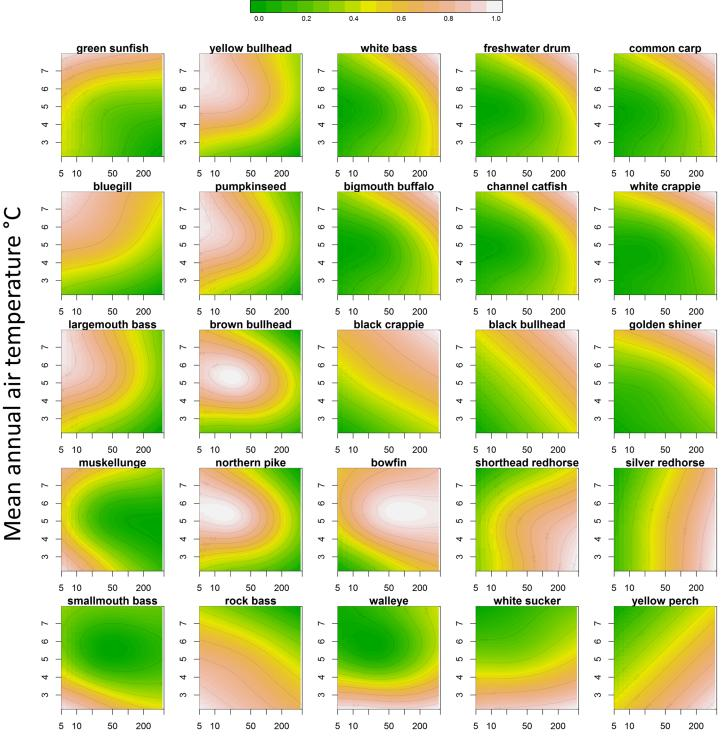
Response shapes of the joint effects of climate and productivity varied considerably between species (Fig 1). Some had readily apparent domes of peak relative abundance responses (yellow bullhead, pumpkinseed, largemouth bass, brown bullhead, northern pike, and bowfin), which indicated that the range of climate and lake productivities in Minnesota encompassed a prime portion of their niche space. The peak abundance of other taxa occurred on the edge of the climate and productivity niche space (e.g. green sunfish, common carp, smallmouth bass and yellow perch), which indicated that some of their optimal niche conditions extend beyond the range of temperatures and productivities observed in Minnesota. Species with peak relative abundance responses at mean annual temperatures greater than 6°C were considered to be warmwater fishes and included a number of species in the Centrarchidae (sunfish and basses) and Ictaluridae (catfishes) families (Table 1). The group of species with peak relative abundance responses of mean annual temperatures less than 6°C were considered to be coolwater fishes and included a number of Esocidae (pikes) and Percidae (perch and walleyes) (Table 1). Tolerance to eutrophication was assigned based on the location of abundance response peaks relative to the total phosphorus axis. Species most abundant in high productivity lakes (>25µg/l total phosphorus) were classified as tolerant (Table 1) and included common species such as walleye, yellow perch, white sucker, black bullhead, and common carp. Intolerant taxa (most abundant in low productivity lakes less than 25µg/l total phosphorus) included common species such as northern pike, rock bass, muskellunge, smallmouth bass, yellow bullhead, bluegill, and largemouth bass.

#### Changes in air temperatures and lake productivities

Mean annual air temperatures increased from pre-disturbance (1896–1925) to contemporary (1981–2010) times, although the magnitude of increase varied substantially between lakes and ecoregions (Fig 2). Temperature increases were greatest for the north-central portion of the state, where the mean annual air temperature for some lakes warmed by more than 1°C. Lakes in southwestern Minnesota experienced the least warming, with increases in MAT generally less than 0.5°C. Consequently, lakes in the forested and transition ecoregions experienced the greatest warming (mean increases of 0.75°C and 0.77°C in MAT, respectively) and lakes in the prairie ecoregion experienced less (mean increase of 0.48°C).

Hindcasted total phosphorus concentrations indicated that lakes in the transition and prairie ecoregions have become more productive (Fig 2). Those ecoregions experienced the greatest land use change with the majority of native prairies and transition forests converted to



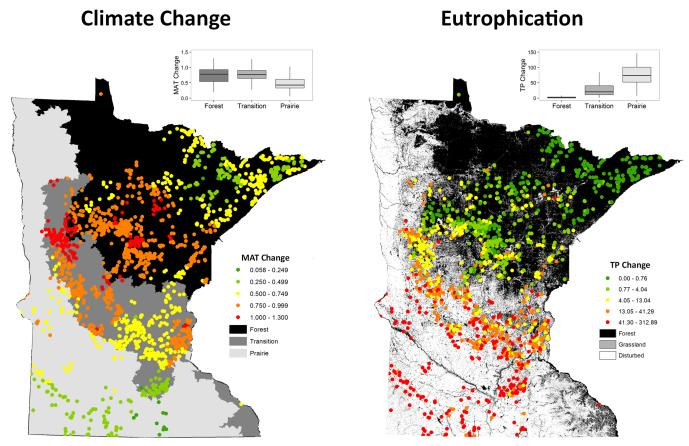


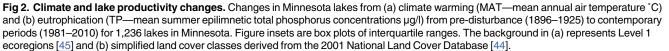
#### Proportion of maximum response

## Total phosphorus µg/l

**Fig 1. Niche model response surfaces.** Generalized additive model response surfaces of the joint effects of mean annual temperature (°C) and mean summer epilimnetic total phosphorus concentrations ( $\mu$ g/l) on the relative abundance of 25 fish species sampled in 1,577 Minnesota lakes. Relative abundance was standardized (z-score of log<sub>e</sub>(CPE+0.1)) and rescaled by proportion of maximum fitted response.

https://doi.org/10.1371/journal.pone.0182667.g001



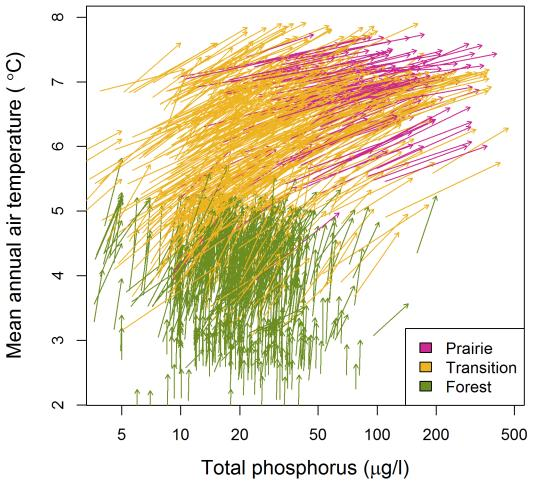


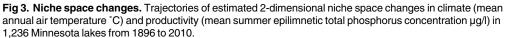
https://doi.org/10.1371/journal.pone.0182667.g002

PLOS ONE

agriculture and urban areas (as represented by disturbed land uses in the background of Fig 2). Although lakes in the prairie ecoregion were inherently more productive before land use changes, many have prominently higher contemporary total phosphorus concentrations and large magnitudes of change (mean TP increase of 97µg/l). Losses of forest and grasslands also resulted in substantially higher lake productivities in the transition ecoregion (mean TP increase of 40µg/l). Lakes in lands that are currently forested have experienced little change in productivity and total phosphorus concentrations have remained low (mean TP increase of 3µg/).

Trajectories of individual lakes within a 2-dimensional climate and productivity niche space (Fig 3) illustrated how Minnesota lakes have changed markedly in the past century. Vectors of climate warming moved all lakes upward into warmer portions of the niche space. In addition, many lakes in the prairie and transition ecoregions moved substantially to the right into portions of the niche space with higher productivities. Net-result diagonal trajectories indicated that many lakes in the transition and prairie ecoregions moved substantially across the niche space along both climate and productivity axes. Lake-specific effects of climate and eutrophication can be visualized as a vector that traverses across the same 2-dimensional niche space of response surfaces for each taxa presented in Fig 1.





https://doi.org/10.1371/journal.pone.0182667.g003

#### Changes in fish assemblages

Stressor-specific changes in modeled fish relative abundance varied considerably by species and ecoregion (Fig 4). The direction and magnitude of change also varied by stressor. Taxa experiencing the largest changes in abundance were those for which the effects of both temperature and phosphorus operated in the same direction. Conversely, the effects of temperature and phosphorus operated in opposing directions for some taxa and dampened net changes in abundance. Species compositions within each of these classes of responses varied substantially across ecoregions.

For most taxa, hindcast changes in abundance were largest in prairie lakes, where both climate and productivity shifts were substantial. All nine eutrophication-tolerant warmwater species were estimated to have increased in abundance from increased phosphorus and temperature, while six intolerant species (rock bass, northern pike, largemouth bass, yellow bullhead, brown bullhead, and pumpkinseed) declined over the period. Stressors operated in opposite directions for a total of eight species, several of which experienced little change in abundance. Eutrophication-tolerant coolwater yellow perch benefited from increased total phosphorus, but warmer temperatures were detrimental. Conversely, intolerant warmwater



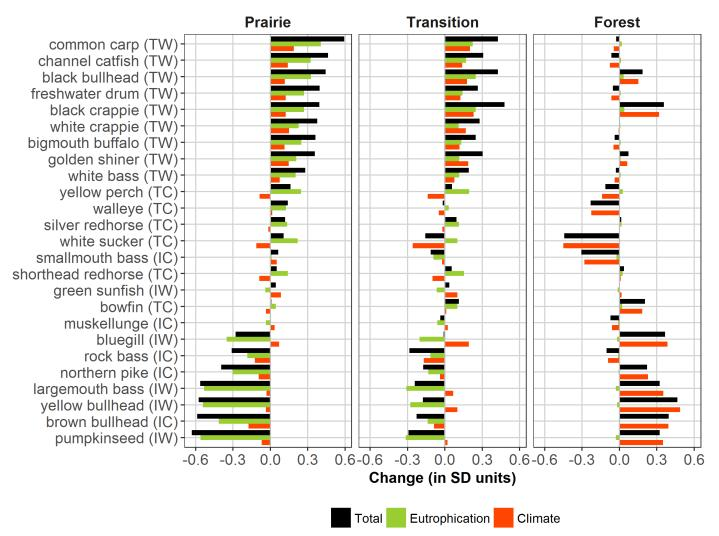


Fig 4. Stressor-specific changes in abundance. Stressor-specific changes in model-estimated standardized relative abundance (z-score of  $log_e(CPE+0.1)$ ) presented in units of standard deviations for 130 Minnesota lakes in the prairie, 508 lakes in the transition, and 598 lakes in the forest ecoregions from 1896 to 2010. TW = eutrophication-tolerant warmwater, TC = eutrophication-tolerant coolwater, IW = eutrophication-intolerant warmwater, and IC = eutrophication-intolerant coolwater.

https://doi.org/10.1371/journal.pone.0182667.g004

bluegill benefited from warming temperatures, but gains in abundance were overwhelmed by detrimental effects of increased phosphorus. In general, eutrophication produced larger effects on relative abundance than climate warming for most taxa in the prairie ecoregion.

Fish assemblages in the transition ecoregion also experienced significant changes after disturbance. Taxa-specific responses were similar to the prairie ecoregion with eutrophicationtolerant warmwater species benefitting most from increased temperatures and phosphorus concentrations. Increased phosphorus concentrations were detrimental to a number of eutrophication-intolerant species and increased temperatures were beneficial to warmwater taxa. Tolerant coolwater yellow perch also benefited from increased lake productivities, but increased temperatures were detrimental. Intolerant warmwater bluegill gains in abundance from increased temperatures were completely offset by losses from increased phosphorus concentrations and resulted in no net change. A total of 12 species in the transition ecoregion were affected by stressors that operated in opposite directions. Fishes in the forested ecoregion experienced changes primarily driven by temperature increases in the past century. Warmwater fishes such as black crappie, bluegill, largemouth bass, pumpkinseed, and yellow bullhead increased in abundance. The greatest abundance declines were seen within coolwater species such as white sucker, walleye, yellow perch, and smallmouth bass. The number of species affected by stressors that operated in opposite directions was large (15), but the net effect of increased phosphorus was very small in all cases.

Grouping of taxa by thermal preference and eutrophication tolerance summarized fish assemblage changes that have occurred in the past century (Table 2). Warmwater taxa increased in all three ecoregions. In the prairie ecoregion, increased temperatures and phosphorus shifted many intolerant cool- and warmwater fishes to tolerant warmwater assemblages. Similar shifts occurred in the transition ecoregion. Lakes in the forest ecoregion of Minnesota experienced shifts almost exclusively due to warming temperatures, with increased abundance of both intolerant and tolerant warmwater taxa.

#### Discussion

A century of eutrophication and climate warming profoundly affected lakes in Minnesota and consequently, their fish assemblages. Conversions of native prairies and forests to agricultural and urban uses increased nutrient concentrations in the prairie and transition ecoregions of the state. In response, abundances of eutrophication-tolerant fish likely increased. Climate also warmed in the past century throughout the entire state and reconstructed warmwater fish abundances increased accordingly. Trajectories of lake-specific changes spanned an extraordinary range of the 2-dimensional niche space represented by these two stressors in Minnesota. Together, eutrophication and climate warming likely drove an expansion of tolerant warmwater fish abundance at the expense of intolerant coolwater taxa. Conversely, climate and productivity shifts produced opposing effects on abundance of several species. For example, tolerant coolwater yellow perch likely benefitted from lake productivity increases, but climate warming was detrimental. Intolerant warmwater bluegill benefitted from climate warming, but gains in abundance were overwhelmed by negative effects of eutrophication. Disentangling the sometimes opposing, sometimes compounding, effects of these two important ecological stressors was critical for understanding changes in fish assemblages. Taxa-specific ecological niche models and explicit identification of stressor-specific tolerance guilds [46] were valuable for disentangling these multiple stressors.

Eutrophication drove changes in modeled lake fish assemblages in the prairie and transition ecoregions of Minnesota more than climate. Vegetated fish habitat in the many shallow lakes of the prairie was likely reduced by nutrient enrichment [22]. Shifts from stable, clear-water

	Forest		Transition		Prairie	
Tolerance/Guild	Pre	Post	Pre	Post	Pre	Post
Intolerant Coolwater	27.1	26.0	22.3	17.6	16.0	10.4
Tolerant Coolwater	31.3	26.6	22.0	20.8	21.5	20.7
Intolerant Warmwater	15.6	21.0	27.0	22.1	19.5	11.6
Tolerant Warmwater	26.0	26.3	28.7	39.5	42.9	57.2

Table 2. Changes in abundance by tolerance and guild.

Mean relative abundance of fish as percent composition of eutrophication tolerance and thermal guild by ecoregion for pre-disturbance reconstructed (1896–1925) and post-disturbance contemporary (1981–2010) periods for 130 lakes in the prairie, 508 lakes in the transition, and 598 lakes in the forest ecoregions in Minnesota.

https://doi.org/10.1371/journal.pone.0182667.t002

vegetated states to unstable, turbid states are typical responses of shallow lakes to eutrophication [47]. Dense phytoplankton blooms in nutrient-enriched lakes shade out stands of rooted macrophytes, critical habitat for phytophilic taxa such as bluegill, largemouth bass, and northern pike. Conditions that favored eutrophication-tolerant warmwater common carp and black bullheads likely exacerbated the effects of eutrophication by the destructive nature of their benthivorous feeding behaviors on rooted plants [48,49]. The relatively greater influence of land use change over that of climate was consistent with other studies of freshwater systems [7,50]. Although the effects of eutrophication the combination of both stressors likely exerted substantial change on fish communities in prairie lakes.

Climate drove modeled fish assemblage change in forested ecoregion lakes more than eutrophication. Watersheds of these lakes remained largely undisturbed and forested [30] resulting in minimal eutrophication. A number of climate-driven processes likely shaped changes in fish abundance in the forest ecoregion including increased duration of lake stratification, reduction in duration of ice cover, and lengthening of the growing season [4]. Epilimnetic thermal habitat for warmwater fish likely improved and increased abundance of centrarchid species has been documented in Minnesota [51], Wisconsin [40], and Ontario [52] lakes. Reduced duration of ice cover from shortened winters possibly affected recruitment of some species, as in the case of reduced reproductive success of yellow perch in Lake Erie following warm winters [53]. Additionally, advancement in spring phenology may have changed the timing of plankton and zooplankton production and availability for larval fish, resulting in predator-prey mismatch issues which may disturb recruitment of fishes [54].

Although sequence and timing of individual stressor effects was not determined in this study, evidence exists that eutrophication was most important during the first part of the century and climate became more significant in recent years. Increases in mean annual temperatures in the state have accelerated since 1980 [31]. Many lakes in the agricultural portion of Minnesota were already severely impaired from eutrophication by that time [29]. Recent trends in Minnesota fish abundances [51] were consistent with the climate component of the changes estimated in this study. Statewide increased abundances since 1970 were noted for warmwater taxa such as bluegill, black crappie, and largemouth bass and decreased abundances for coolwater yellow perch and white sucker. Statewide abundance trends observed for other species such as walleye, smallmouth bass, and northern pike were less consistent, but ecoregion-specific changes make comparisons with statewide trends difficult.

The effects of climate warming on fish are expected to continue in all three ecoregions. Lakes in the forested ecoregion are likely to maintain suitable thermal habitat for cool- and warmwater species even under extreme warming scenarios [40,55]. Thus, the effects of continued climate warming on cool- and warmwater fish species are likely to remain complex [56,57]. Hydrologic changes linked to climate change will affect lakes as rain and snow are delivered in less frequent but more severe events [31]. These hydrologic alterations affect run-off and nutrient loading, which are important factors determining TP concentrations in lakes. The confounding effects of climate on eutrophication will continue to be an important issue in the future [13,58].

Although ecological niche modeling was useful for disentangling the effects of climate and eutrophication, significant uncertainty remains for predicting fish assemblage responses. Model errors propagated through the phosphorus hindcasting model and fish assemblage reconstruction were likely present. Modeled niches were assumed to remain unchanged from historic to contemporary conditions [59]. Predictions based on environmental conditions that fall outside the bounds of measured observations is of concern as well [60,61]. In this study, the hindcasted estimates of temperature and lake productivity fell within the range of

observed, contemporary conditions. Although correlative models projected onto other time periods or environments must always be treated with caution, such models represent an important approach available for prediction on a scale and resolution relevant to management decisions [62,63]. In addition, it is important to view lake community dynamics not only in the context of environmental variables, but also biotic interactions [64]. Considering species range shifts within a "bioclimate envelope" which encompasses both biotic interactions and climate have been suggested [60]. Biotic interactions were a significant limiting factor for a terrestrial invertebrate species in Europe, even to a greater extent than climatic variables [65]. In contrast, predicted extirpation of cisco populations in Wisconsin was found to be more driven by climate change than by invasions of rainbow smelt, an invasive competitor [66]. Community ecologists have also called for a greater link between environmental niche models and biological community interactions [67]. Incorporation of biotic interactions and accounting for changing niches could further explain unaccounted variation in the ecological niche models and offer great opportunities for future research.

#### Management implications

Understanding the specific effects of climate and land use change on lakes and fish assemblages is critical for developing management and adaptation strategies for effective conservation [68,69]. For example, protecting resilient systems such as lakes with good water quality is a strategy that will ameliorate the effects of climate change on eutrophication-intolerant taxa [24]. Many lakes in the northern, forested portion of the state will likely remain sufficiently cool to support coolwater fish [55]. If water quality can be protected in those systems, populations of high-valued intolerant coolwater species such as muskellunge, northern pike, and smallmouth bass can be sustained. Implementing watershed protection strategies would be a specific climate adaptation strategy for those systems. The analysis also provides a framework for fisheries managers to develop species assemblage goals for lakes that are changing. For example, in prairie lakes with intensively farmed watersheds where restoration of water quality continues to be challenging [28], managing for eutrophication-tolerant warmwater taxa will likely be the most successful approach. However, in transition ecoregion lakes, managing for eutrophication-intolerant taxa could still be possible if water quality remediation efforts prove successful in less disturbed watersheds. The modeling will also allow lake and fisheries managers to demonstrate to the public on how lakes and fish assemblages have changed in the past century. Public understanding of the importance of both climate and land use change in structuring fish assemblages in lakes could provide the basis for enlightened support of effective water quality protection and climate adaptation efforts. Can management agencies accept the demise of taxa from stressors that are beyond their direct control such as climate warming, and concentrate on taxa that benefit from climate warming or benefit from the reversal of eutrophication through watershed restoration? Only when stressor-specific effects are disentangled will tailored management actions be possible and appropriate remediation and adaption efforts targeted effectively.

#### Supporting information

**S1 Table. Taxa-specific model significance.** P-values and percent deviance explained for generalized additive models of the relative abundance of 25 fish species predicted by mean annual temperature (MAT) and mean summer epilimnetic total phosphorus concentrations (TP), depth, area, and alkalinity sampled in 1,577 Minnesota lakes. (XLSX)

**S2 Table. Model variable values.** Lake specific data used for ecological niche models developed from 1,577 Minnesota lakes. Metadata describing each data field are described in the first portion of the Table.

(XLSX)

S1 Fig. Taxa-specific model responses. Generalized additive model responses of mean annual temperature (MAT  $^{\circ}$ C) and mean summer epilimnetic total phosphorus concentrations (TP µg/l), depth (m), area (ha), and alkalinity on the relative abundance of 25 fish species sampled in 1,577 Minnesota lakes. Species codes are defined in S1 Table and effective degrees of freedom for each smoothed fit are presented in the y-axis caption. Red lines represent lower 95% confidence interval bounds and green lines represent upper 95% confidence interval bounds.

(PDF)

#### Acknowledgments

We thank the many contributions made by Minnesota DNR and PCA staff involved with the collection and maintenance of the extensive datasets used for this analysis.

#### **Author Contributions**

Conceptualization: Peter C. Jacobson, Timothy K. Cross.

Data curation: Peter C. Jacobson, Timothy K. Cross.

Formal analysis: Peter C. Jacobson, Gretchen J. A. Hansen, Bethany J. Bethke.

Investigation: Peter C. Jacobson, Bethany J. Bethke, Timothy K. Cross.

Methodology: Peter C. Jacobson, Gretchen J. A. Hansen, Bethany J. Bethke.

Visualization: Peter C. Jacobson, Gretchen J. A. Hansen.

- Writing original draft: Peter C. Jacobson, Gretchen J. A. Hansen, Bethany J. Bethke, Timothy K. Cross.
- Writing review & editing: Peter C. Jacobson, Gretchen J. A. Hansen, Bethany J. Bethke, Timothy K. Cross.

#### References

- Schindler DW. The cumulative effects of climate warming and other human stresses on Canadian freshwaters in the new millennium. Can J Fish Aquat Sci. 2001; 58: 18–29. <u>https://doi.org/10.1139/cjfas-58-1-18</u>
- Dudgeon D, Arthington AH, Gessner MO, Kawabata Z-I, Knowler DJ, Lévêque C, et al. Freshwater biodiversity: importance, threats, status and conservation challenges. Biol Rev. 2006; 81: 163. <u>https://doi.org/10.1017/S1464793105006950 PMID: 16336747</u>
- Jeppesen E, Meerhoff M, Holmgren K, González-Bergonzoni I, Teixeira-de Mello F, Declerck SAJ, et al. Impacts of climate warming on lake fish community structure and potential effects on ecosystem function. Hydrobiologia. 2010; 646: 73–90. https://doi.org/10.1007/s10750-010-0171-5
- 4. Shimoda Y, Azim ME, Perhar G, Ramin M, Kenney MA, Sadraddini S, et al. Our current understanding of lake ecosystem response to climate change: What have we really learned from the north temperate deep lakes? J Gt Lakes Res. 2011; 37: 173–193. https://doi.org/10.1016/j.jglr.2010.10.004
- Jeppesen E, Mehner T, Winfield IJ, Kangur K, Sarvala J, Gerdeaux D, et al. Impacts of climate warming on the long-term dynamics of key fish species in 24 European lakes. Hydrobiologia. 2012; 694: 1–39. https://doi.org/10.1007/s10750-012-1182-1

- Olden JD, Kennard MJ, Leprieur F, Tedesco PA, Winemiller KO, García-Berthou E. Conservation biogeography of freshwater fishes: recent progress and future challenges: Conservation biogeography of freshwater fishes. Divers Distrib. 2010; 16: 496–513. https://doi.org/10.1111/j.1472-4642.2010.00655.x
- Mantyka-Pringle CS, Martin TG, Moffatt DB, Linke S, Rhodes JR. Understanding and predicting the combined effects of climate change and land-use change on freshwater macroinvertebrates and fish. J Appl Ecol. 2014; 51: 572–581. https://doi.org/10.1111/1365-2664.12236
- Comte L, Buisson L, Daufresne M, Grenouillet G. Climate-induced changes in the distribution of freshwater fish: observed and predicted trends. Freshw Biol. 2013; 58: 625–639.
- 9. Ficke AD, Myrick CA, Hansen LJ. Potential impacts of global climate change on freshwater fisheries. Rev Fish Biol Fish. 2007; 17: 581–613. https://doi.org/10.1007/s11160-007-9059-5
- Stefan HG, Fang X, Eaton JG. Simulated fish habitat changes in North American lakes in response to projected climate warming. Trans Am Fish Soc. 2001; 130: 459–477. https://doi.org/10.1577/1548-8659(2001)130<0459:SFHCIN>2.0.CO;2
- Mooij WM, Hülsmann S, De Senerpont Domis LN, Nolet BA, Bodelier PLE, Boers PCM, et al. The impact of climate change on lakes in the Netherlands: a review. Aquat Ecol. 2005; 39: 381–400. <u>https://</u> doi.org/10.1007/s10452-005-9008-0
- Lynch AJ, Myers BJE, Chu C, Eby LA, Falke JA, Kovach RP, et al. Climate change effects on North American Inland fish populations and assemblages. Fisheries. 2016; 41: 346–361. <u>https://doi.org/10.1080/03632415.2016.1186016</u>
- Adrian R, O'Reilly CM, Zagarese H, Baines SB, Hessen DO, Keller W, et al. Lakes as sentinels of climate change. Limnol Oceanogr. 2009; 54: 2283. PMID: 20396409
- Benson BJ, Lenters& JD, dagger, Magnuson JJ, Stubbs M, & TKK, et al. Regional coherence of climatic and lake thermal variables of four lake districts in the Upper Great Lakes Region of North America. Freshw Biol. 2000; 43: 517–527. https://doi.org/10.1046/j.1365-2427.2000.00572.x
- 15. Read JS, Rose KC. Physical responses of small temperate lakes to variation in dissolved organic carbon concentrations. Limnol Oceanogr. 2013; 58: 921–931.
- Winslow LA, Read JS, Hansen GJA, Hanson PC. Small lakes show muted climate change signal in deepwater temperatures. Geophys Res Lett. 2015; 42: 355–361. <u>https://doi.org/10.1002/</u> 2014GL062325
- Rose KC, Winslow LA, Read JS, Hansen GJA. Climate-induced warming of lakes can be either amplified or suppressed by trends in water clarity. Limnol Oceanogr Lett. 2016; 1: 44–53. <u>https://doi.org/10.1002/lol2.10027</u>
- Wehrly KE, Breck JE, Wang L, Szabo-Kraft L. A landscape-based classification of fish assemblages in sampled and unsampled lakes. Trans Am Fish Soc. 2012; 141: 414–425. <u>https://doi.org/10.1080/ 00028487.2012.667046</u>
- Jeppesen E, Jensen JP, Søndergaard M, Lauridsen T, Landkildehus F. Trophic structure, species richness and biodiversity in Danish lakes: changes along a phosphorus gradient. Fresh Biol. 2000; 45: 201–218.
- Hecky RE, Mugidde R, Ramlal PS, Talbot MR, Kling GW. Multiple stressors cause rapid ecosystem change in Lake Victoria. Freshw Biol. 2010; 55: 19–42. <u>https://doi.org/10.1111/j.1365-2427.2009</u>. 02374.x
- Moss B. Climate change, nutrient pollution and the bargain of Dr Faustus. Freshw Biol. 2010; 55: 175– 187. https://doi.org/10.1111/j.1365-2427.2009.02381.x
- Scheffer M, Carpenter S, Foley JA, Folke C, Walker B. Catastrophic shifts in ecosystems. Nature. 2001; 413: 591–596. https://doi.org/10.1038/35098000 PMID: 11595939
- Wyatt LH, Baker AL, Berlinsky DL. Effects of sedimentation and periphyton communities on embryonic Rainbow Smelt, Osmerus mordax. Aquat Sci. 2010; 72: 361–369. https://doi.org/10.1007/s00027-010-0129-8
- Jacobson PC, Stefan HG, Pereira DL. Coldwater fish oxythermal habitat in Minnesota lakes: influence of total phosphorus, July air temperature, and relative depth. Can J Fish Aquat Sci. 2010; 67: 2002– 2013. https://doi.org/10.1139/F10-115
- Ramstack JM, Fritz SC, Engstrom DR. Twentieth century water quality trends in Minnesota lakes compared with presettlement variability. Can J Fish Aquat Sci. 2004; 61: 561–576. https://doi.org/10.1139/ f04-015
- Jacobson PC, Cross TK, Zandlo J, Carlson B, Pereira DL. The effects of climate change and eutrophication on cisco Coregonus artedi abundance in Minnesota lakes. Adv Limnol. 2012; 417–427.
- Cole KL, Davis MB, Stearns F, Guntenspergen G, Walker K. Historical landcover changes in the Great Lakes region. US Geol Surv Biol Resour Div Biol Sci Rep USGS BRDBSR-1998-0003 104pp. 1998;

- Heathcote AJ, Filstrup CT, Downing JA. Watershed sediment losses to lakes accelerating despite agricultural soil conservation efforts. PLoS ONE. 2013; 8: e53554. <u>https://doi.org/10.1371/journal.pone.</u> 0053554 PMID: 23326454
- Heiskary S, Wilson B. Minnesota's approach to lake nutrient criteria development. Lake Reserv Manag. 2008; 24: 282–297. https://doi.org/10.1080/07438140809354068
- Cross TK, Jacobson PC. Landscape factors influencing lake phosphorus concentrations across Minnesota. Lake Reserv Manag. 2013; 29: 1–12. https://doi.org/10.1080/10402381.2012.754808
- Pryor SC, Scavia D, Iverson L, Patz J, Robertson GP. Chapter 18 Midwest. Climate Change Impacts in the United States: The Third National Climate Assessment. U.S. Global Change Research Program; 2014. pp. 418–44. Available: http://nca2014.globalchange.gov/report/regions/midwest
- Domínguez-Domíguez O, Martínez-Meyer E, Zambrano L, De León GP- P. Using ecological-niche modeling as a conservation tool for freshwater species: live-bearing fishes in central Mexico. Conserv Biol. 2006; 20: 1730–1739. https://doi.org/10.1111/j.1523-1739.2006.00588.x PMID: 17181808
- Segurado P, Santos JM, Pont D, Melcher AH, Jalon DG, Hughes RM, et al. Estimating species tolerance to human perturbation: Expert judgment versus empirical approaches. Ecol Indic. 2011; 11: 1623– 1635. https://doi.org/10.1016/j.ecolind.2011.04.006
- Soberón J. Grinnellian and Eltonian niches and geographic distributions of species. Ecol Lett. 2007; 10: 1115–1123. https://doi.org/10.1111/j.1461-0248.2007.01107.x PMID: 17850335
- Wehrly KE, Wang L, Mitro M. Field-based estimates of thermal tolerance limits for trout: incorporating exposure time and temperature fluctuation. Trans Am Fish Soc. 2007; 136: 365–374. <u>https://doi.org/10.1577/T06-163.1</u>
- Guisan A, Edwards TC, Hastie T. Generalized linear and generalized additive models in studies of species distributions: setting the scene. Ecol Model. 2002; 157: 89–100.
- Lassalle G, Béguer M, Beaulaton L, Rochard E. Diadromous fish conservation plans need to consider global warming issues: An approach using biogeographical models. Biol Conserv. 2008; 141: 1105– 1118. https://doi.org/10.1016/j.biocon.2008.02.010
- Labay BJ, Hendrickson DA, Cohen AE, Bonner TH, King RS, Kleinsasser LJ, et al. Can species distribution models aid bioassessment when reference sites are lacking? Tests based on freshwater fishes. Environ Manage. 2015; 56: 835–846. https://doi.org/10.1007/s00267-015-0567-0 PMID: 26092052
- Mehner T, Diekmann M, Bramick U, Lemcke R. Composition of fish communities in German lakes as related to lake morphology, trophic state, shore structure and human-use intensity. Freshw Biol. 2005; 50: 70–85. https://doi.org/10.1111/j.1365-2427.2004.01294.x
- Hansen GJA, Carpenter SR, Gaeta JW, Hennessy JM, Vander Zanden MJ, Tierney K. Predicting walleye recruitment as a tool for prioritizing management actions. Can J Fish Aquat Sci. 2015; 72: 661–672. https://doi.org/10.1139/cjfas-2014-0513
- **41.** Yuan LL. Assigning macroinvertebrate tolerance classifications using generalised additive models. Freshw Biol. 2004; 49: 662–677. https://doi.org/10.1111/j.1365-2427.2004.01206.x
- Read JS, Walker JI, Appling AP, Blodgett DL, Read EK, Winslow LA. geoknife: reproducible web-processing of large gridded datasets. Ecography. 2016; 39: 354–360. https://doi.org/10.1111/ecog.01880
- **43.** Wood S. Generalized Additive Models: An introduction with R. Chapman and Hall/CRC Boca Raton; 2006.
- Homer C, Dewitz J, Fry J, Coan M, Hossain N, Larson C, et al. Completion of the 2001 national land cover database for the conterminous United States. Photogramm Eng Remote Sens. 2007; 73: 337.
- Omernik JM, Griffith GE. Ecoregions of the conterminous United States: evolution of a hierarchical spatial framework. Environ Manage. 2014; 54: 1249–1266. https://doi.org/10.1007/s00267-014-0364-1 PMID: 25223620
- **46.** Whittier TR, Hughes RM. Evaluation of fish species tolerances to environmental stressors in lakes in the northeastern United States. North Am J Fish Manag. 1998; 18: 236–252.
- Zimmer KD, Hanson MA, Herwig BR, Konsti ML. Thresholds and stability of alternative regimes in shallow Prairie–Parkland lakes of central North America. Ecosystems. 2009; 12: 843–852. <u>https://doi.org/ 10.1007/s10021-009-9262-4</u>
- Egertson CJ, Downing JA. Relationship of fish catch and composition to water quality in a suite of agriculturally eutrophic lakes. Can J Fish Aquat Sci. 2004; 61: 1784–1796. https://doi.org/10.1139/f04-109
- 49. Bajer PG, Sorensen PW. Recruitment and abundance of an invasive fish, the common carp, is driven by its propensity to invade and reproduce in basins that experience winter-time hypoxia in interconnected lakes. Biol Invasions. 2010; 12: 1101–1112. https://doi.org/10.1007/s10530-009-9528-y
- Piggott JJ, Townsend CR, Matthaei CD. Reconceptualizing synergism and antagonism among multiple stressors. Ecol Evol. 2015; 5: 1538–1547. https://doi.org/10.1002/ece3.1465 PMID: 25897392

- 51. Bethke BJ, Staples DF. Changes in relative abundance of several Minnesota fishes from 1970 to 2013. Trans Am Fish Soc. 2015; 144: 68–80. https://doi.org/10.1080/00028487.2014.965345
- 52. Sharma S, Jackson DA, Minns CK. Quantifying the potential effects of climate change and the invasion of smallmouth bass on native lake trout populations across Canadian lakes. Ecography. 2009; 32: 517–525. https://doi.org/10.1111/j.1600-0587.2008.05544.x
- Farmer TM, Marschall EA, Dabrowski K, Ludsin SA. Short winters threaten temperate fish populations. Nat Commun. 2015; 6: 7724. https://doi.org/10.1038/ncomms8724 PMID: 26173734
- Durant J, Hjermann D, Ottersen G, Stenseth N. Climate and the match or mismatch between predator requirements and resource availability. Clim Res. 2007; 33: 271–283. https://doi.org/10.3354/cr033271
- 55. Fang X, Stefan HG, Eaton JG, McCormick JH, Alam SR. Simulation of thermal/dissolved oxygen habitat for fishes in lakes under different climate scenarios: Part 1. Cool-water fish in the contiguous US. Ecol Model. 2004; 172: 13–37. https://doi.org/10.1016/S0304-3800(03)00282-5
- 56. Chu C, Mandrak NE, Minns CK. Potential impacts of climate change on the distributions of several common and rare freshwater fishes in Canada. Divers Distrib. 2005; 11: 299–310. <u>https://doi.org/10.1111/j.1366-9516.2005.00153.x</u>
- Alofs KM, Jackson DA, Lester NP. Ontario freshwater fishes demonstrate differing range-boundary shifts in a warming climate. Divers Distrib. 2014; 20: 123–136. <u>https://doi.org/10.1111/ddi.12130</u>
- Heino J, Virkkala R, Toivonen H. Climate change and freshwater biodiversity: detected patterns, future trends and adaptations in northern regions. Biol Rev. 2009; 84: 39–54. https://doi.org/10.1111/j.1469-185X.2008.00060.x PMID: 19032595
- 59. Wiens JJ, Ackerly DD, Allen AP, Anacker BL, Buckley LB, Cornell HV, et al. Niche conservatism as an emerging principle in ecology and conservation biology: Niche conservatism, ecology, and conservation. Ecol Lett. 2010; 13: 1310–1324. https://doi.org/10.1111/j.1461-0248.2010.01515.x PMID: 20649638
- Davis AJ, Jenkinson LS, Lawton JH, Shorrocks B, Wood S. Making mistakes when predicting shifts in species range in response to global warming. Nature. 1998; 391: 783–786. <u>https://doi.org/10.1038/</u> 35842 PMID: 9486646
- **61.** Dormann CF. Promising the future? Global change projections of species distributions. Basic Appl Ecol. 2007; 8: 387–397. https://doi.org/10.1016/j.baae.2006.11.001
- **62.** Elith J, Leathwick JR. Species Distribution Models: Ecological Explanation and Prediction Across Space and Time. Annu Rev Ecol Evol Syst. 2009; 40: 677–697. https://doi.org/10.1146/annurev.ecolsys.110308.120159
- Alvarado-Serrano DF, Knowles LL. Ecological niche models in phylogeographic studies: applications, advances and precautions. Mol Ecol Resour. 2014; 14: 233–248. https://doi.org/10.1111/1755-0998. 12184 PMID: 24119244
- 64. Guisan A, Lehmann A, Ferrier S, Austin M, Overton JMC, Aspinall R, et al. Making better biogeographical predictions of species' distributions. J Appl Ecol. 2006; 43: 386–392. <u>https://doi.org/10.1111/j.1365-2664.2006.01164.x</u>
- Araújo MB, Luoto M. The importance of biotic interactions for modelling species distributions under climate change. Glob Ecol Biogeogr. 2007; 16: 743–753. https://doi.org/10.1111/j.1466-8238.2007. 00359.x
- Sharma S, Vander Zanden MJ, Magnuson JJ, Lyons J. Comparing climate change and species invasions as drivers of coldwater fish population extirpations. PLoS ONE. 2011; 6: e22906. https://doi.org/ 10.1371/journal.pone.0022906 PMID: 21860661
- 67. McGill B, Enquist B, Weiher E, Westoby M. Rebuilding community ecology from functional traits. Trends Ecol Evol. 2006; 21: 178–185. https://doi.org/10.1016/j.tree.2006.02.002 PMID: 16701083
- Nelson KC, Palmer MA, Pizzuto JE, Moglen GE, Angermeier PL, Hilderbrand RH, et al. Forecasting the combined effects of urbanization and climate change on stream ecosystems: from impacts to management options. J Appl Ecol. 2009; 46: 154–163. <u>https://doi.org/10.1111/j.1365-2664.2008.01599.x</u> PMID: 19536343
- **69.** Ormerod SJ, Dobson M, Hildrew AG, Townsend CR. Multiple stressors in freshwater ecosystems. Freshw Biol. 2010; 55: 1–4. https://doi.org/10.1111/j.1365-2427.2009.02395.x