CrossMark click for updates

OPEN ACCESS

Citation: Smolina K, Hanley GE, Mintzes B, Oberlander TF, Morgan S (2015) Trends and Determinants of Prescription Drug Use during Pregnancy and Postpartum in British Columbia, 2002–2011: A Population-Based Cohort Study. PLoS ONE 10(5): e0128312. doi:10.1371/journal. pone.0128312

Academic Editor: Gabriele Fischer, Medical University of Vienna, AUSTRIA

Received: January 19, 2015

Accepted: April 24, 2015

Published: May 26, 2015

Copyright: © 2015 Smolina et al. This is an open access article distributed under the terms of the <u>Creative Commons Attribution License</u>, which permits unrestricted use, distribution, and reproduction in any medium, provided the original author and source are credited.

Data Availability Statement: Our data is publically available but is subject to standard approval from data stewards (see: <u>https://www.popdata.bc.ca/</u> <u>dataaccess</u>).

Funding: This study was supported by a grant from the Canadian Institutes of Health Research (<u>http://</u> <u>www.cihr-irsc.gc.ca/e/193.html</u>) (CIHR DC0190GP). Dr. Smolina is funded, in part, by a Canadian Institutes of Health Research Banting Postdoctoral Fellowship. The funders had no role in study design, **RESEARCH ARTICLE**

Trends and Determinants of Prescription Drug Use during Pregnancy and Postpartum in British Columbia, 2002–2011: A Population-Based Cohort Study

Kate Smolina¹*, Gillian E. Hanley², Barbara Mintzes³, Tim F. Oberlander⁴, Steve Morgan⁵

1 Centre for Health Services and Policy Research, University of British Columbia, Vancouver, British Columbia, Canada, 2 Department of Obstetrics and Gynaecology, University of British Columbia, Vancouver, British Columbia, Canada, 3 School of Population and Public Health, University of British Columbia, Vancouver, British Columbia, Canada, 4 Child and Family Research Institute, University of British Columbia, Vancouver, British Columbia, Canada, 5 Centre for Health Services and Policy Research, University of British Columbia, Vancouver, British Columbia, Canada, 5 Centre for Health Services and Policy Research, University of British Columbia, Vancouver, British Columbia, Canada, 5 Centre for Health Services and Policy Research, University of British Columbia, Vancouver, British Columbia, Canada

* kate.smolina@ubc.ca

Abstract

Purpose

To describe trends, patterns, and determinants of prescription drug use during pregnancy and postpartum.

Methods

This is a retrospective, population-based study of all women who gave birth between January 2002 and 31 December 2011 in British Columbia, Canada. Study population consisted of 225,973 women who had 322,219 pregnancies. We examined administrative datasets containing person-specific information on filled prescriptions, hospitalizations, and medical services. Main outcome measures were filled prescriptions during pregnancy and postpartum. We used logistic regressions to examine associations between prescription drug use and maternal characteristics.

Results

Approximately two thirds of women filled a prescription during pregnancy, increasing from 60% in 2002 to 66% in 2011. The proportion of pregnant women using medicines in all three trimesters of pregnancy increased from 20% in 2002 to 27% in 2011. Use of four or more different types of prescription drug during at least one trimester increased from 8.4% in 2002 to 11.7% in 2011. Higher BMI, smoking during pregnancy, age under 25, carrying multiples, and being diagnosed with a chronic condition all significantly increased the odds of prescription drug use during pregnancy.



data collection and analysis, decision to publish, or preparation of the manuscript.

Competing Interests: The authors have declared that no competing interests exist.

Conclusions

The observed increase in the number of prescriptions and number of different drugs being dispensed suggests a trend in prescribing practices with potentially important implications for mothers, their neonates, and caregivers. Monitoring of prescribing practices and further research into the safety of most commonly prescribed medications is crucial in better understanding risks and benefits to the fetus and the mother.

Introduction

Prescribing of drugs to pregnant women has been a concern for mothers, health care providers, and the public since the thalidomide tragedy in the 1960s [1]. This is, in part, because quality information about the safety and effectiveness of medicine use during pregnancy is lacking for the majority of prescription drugs available on the market [2, 3]. Animal studies will not always predict teratogenic risks in humans and pregnant women are generally excluded from clinical trials that generate most safety and effectiveness data. Additionally, few drug information systems assessing medicine use at a population level capture data for all women of child bearing ages, limiting the amount of information generated through post-market surveillance.

There have been numerous calls for more research into prescription drug use during pregnancy and associated health risks [4, 5]. A number of studies have found that the use of prescription drugs during pregnancy is common and, though varying across jurisdictions, is increasing over time [6-10]. However, many studies published to date provide little or no examination of drug use during the postpartum period; do not report trends over time; and/or do not explore factors associated with drug use [8, 9, 11-14]. Further, information on prescribing to North American pregnant women is limited.

High-quality analyses of prescription drug use during pregnancy and lactation are needed because the availability and use of prescription medicines is changing over time. For example, several antipsychotic drugs are now approved for use in major depression and anxiety disorders [15], rates of diagnoses of ADHD have expanded significantly in adult populations [16], and there are increasing diagnoses of comorbid psychiatric conditions in pregnant populations [17]. Changing maternal characteristics are also likely to play an important role in prescription drug use in pregnancy, including the changes in mean maternal age at conception, pre-pregnancy BMI and related maternal conditions [18].

For these reasons, research on the use of prescription medicines in pregnancy and the postpartum period remains critically important. Defining how commonly medicines are used during pregnancy and postpartum, which medicines are most often used, and how patterns of such use are changing over time will help define new research priorities in this field. This study describes the trends, patterns, and determinants of prescription drug use during pregnancy and postpartum among women living in the Canadian province of British Columbia (BC).

Methods

Data Sources

Our analysis is based on de-identified linked health datasets provided by Population Data BC with approval of relevant data stewards and of the University of British Columbia's Behavioural Research Ethics Board (H10-01002) [19–21]. Information about maternal and infant health came from the Perinatal Services BC's Perinatal Data Registry (PDR). This province-wide

database includes information on antenatal, intrapartum/delivery and postpartum maternal and infant care and outcomes for nearly all births in British Columbia (approximately 99%). Some information on maternal reproductive history is also recorded (e.g. previous miscarriages, stillbirths, and premature deliveries), including information on maternal smoking during pregnancy.

The PDR data was linked to information about women's prescription drug dispensations, medical services use, hospitalizations, and income, as well as vital statistics for their babies. Information about prescription dispensations—including drug type and quantity—came from BC PharmaNet, an information system that records every prescription filled outside of acute care hospitals in British Columbia, regardless of patient age or insurance status. Medical and hospital data were obtained from British Columbia's universal, public health insurance program. Income quintiles were estimated using government records of the average adjusted household income in each patient's neighborhood, with neighborhoods including approximately 400–700 residents [22].

Study Population

We identified all women in the BCPDR database who gave birth between 1 January 2002 and 31 December 2011. To ensure complete capture of relevant prescription dispensations and health information for all women in our cohort, we excluded women who were not registered for the universal public health insurance program (and therefore likely not residing in the province) for at least 275 days in each year from one year prior to pregnancy to one year following pregnancy. The public health insurance plan covers all permanent residents of BC with the exception of approximately 4% of the population who is covered by various federal health insurance programs.

We used the Aggregated Diagnosis Groups of the Johns Hopkins Adjusted Clinical Groups (ACG) Case-Mix System (version 10.0) to identify women with chronic conditions based on diagnoses recorded in hospital and physician billing records. The Appendix provides information on which diagnostic groups were used to identify women who have a chronic disease. The ACG case-mix system has been shown to be predictive of both drug use and expenditure in the BC population [23].

Defining the pregnancy period

Vital Statistics data provided exact dates of birth for all babies born to the women in our cohort. We also had access to highly reliable gestational age estimates based on information from early-gestation ultrasound and/or the date of last menstrual period (available for more than 90% of records). If neither field was recorded, gestational age was estimated from a newborn clinical exam and/or chart documentation. Information on final estimate of gestational age was available for 99% of all records.

We estimated the date of conception using the following formula: (birth date—gestational age in weeks * 7) + 14 days. We then defined the following eight pregnancy-related periods: one prepartum period up to three months before pregnancy; three pregnancy periods, including first trimester (0–90 days), second trimester (91–181 days), and third trimester (182 days to delivery); and four postpartum periods, including up to three months, four to six months, seven to nine months, and 10 to 12 months after delivery.

Prescription Drug Information

We used the World Health Organization Anatomical Therapeutic Chemical (ATC) drug classification system to distinguish drug classes (third level of the ATC system, pharmacological subgroups) and drug types (fifth level of the ATC system, chemical substances) [24]. Our measure of exposure to a medicine during pregnancy and specific pregnancy-related periods is based on the date the prescription was filled and thus drug dispensed to the patient.

While the majority of pregnant women purchase their vitamins and minerals over the counter, we included the vitamins that were obtained via prescription in this study, as women who obtain their vitamins and minerals via prescription may do so for different indications, including those that require higher dosage. However, given that the data on use of vitamins and minerals are incomplete, and that use of supplements is often considered differently from other prescription medicine use, we also present results that do not include vitamins and minerals.

Statistical Analyses

We present descriptive statistics on the prevalence of drug use during pregnancy-related periods. We used chi-square tests to test for time trends from 2002 to 2011. We used univariable and multivariable logistic regression to generate crude and adjusted odds ratios (ORs) and 95% confidence intervals (CIs) for health, demographic, and socio-economic maternal characteristics associated with prescription drug use during pregnancy.

As part of sensitivity analyses, we excluded women who filled only one prescription during the first two months of pregnancy, as these may represent prescriptions filled prior to knowledge of the pregnancy and not used once the woman became aware she was pregnant. As a woman's subsequent pregnancies are unlikely to be independent, in terms of determinants of medicine use, we also ran models including only the first pregnancy for each woman to explore effects on outcomes. Finally, we ran models excluding any dispensations of prescription vitamins and minerals. All analyses were performed using Stata version 12.1 (College Station, TX) and SAS version 9.3 (SAS Institute, Cary, NC).

This study was approved by the University of British Columbia's Behavioural Research Ethics Board (H10-01002; April 19, 2010).

Results

We identified 225,973 women who had 322,219 pregnancies between 1 January 2002 and 31 December 2011 in British Columbia. <u>Table 1</u> provides maternal characteristics of the study cohort. Almost two thirds of women (64%) had only one pregnancy during the study period. Mean age at delivery was 30.9 (range 11–56 years) overall, increasing from 30.7 in 2002 to 31.2 in 2011. Prescriptions were dispensed to women during 206,680 of the pregnancies (64%) in our study. With prescriptions for vitamins and minerals excluded, this number fell to 200,636 pregnancies (62%).

As illustrated in Fig.1, the proportion of pregnancies involving at least one prescription drug dispensation increased from 60% in 2002 to 66% in 2011 (p<0.001). Excluding vitamins and minerals, the change was 60% to 64% (p<0.001).Prevalence of prescription drug use increased among all age groups.

The mean and median number of dispensations among women who had at least one dispensation during pregnancy were 4.5 and 3, increasing from 3.9 and 2 in 2002 to 5.3 and 3 in 2011, respectively. Excluding vitamins and minerals, the overall mean and medians were 4.3 and 2, increasing from 3.9 and 2 in 2002 to 5.1 and 3 in 2011. However, because methadone and suboxone are daily dispensations, they greatly influence the average figures. Excluding these two drugs reduced the mean number of dispensations to 3.6 in 2002 and 4.7 in 2011.

Increases in the average number of dispensations were observed in every age group. The mean number of dispensations was similar for first and subsequent pregnancies. Older women



Table 1. Maternal characteristics of the study cohort.

	All pregnancies, total n	Did not fill any prescriptions during pregnancy, %	Filled ≥1 prescriptions during pregnancy, %	Crude OR	95% CI
TOTAL pregnancies	322,219	115,539	206,680	_	
Age (years)					
<25	41,134	12	13	1.22	1.19– 1.24
25–29	83,929	26	26	1.08	1.06– 1.10
30–34	111,439	36	34	Ref.	
35–39	68,526	22	21	1.04	1.02– 1.06
40+	17,191	5.1	5.5	1.15	1.11– 1.19
Mean (SD)	30.9(5.4)	30.9(5.5)	31(5.3)		
Pre-pregnancy BMI					
<18.5 (underweight)	12,405	4.0	3.8	1.05	1.01– 1.09
18.5–24.9 (normal)	146,418	49	43	Ref.	
25.0–29.9 (overweight)	50,364	15	16	1.24	1.21– 1.26
30+ (obese)	28,627	7.0	10	1.60	1.56– 1.65
Unknown	84,405	25	27		
Smoked during pregnancy					
No	293,341	92	90	Ref.	
Yes	28,878	7.5	10	1.33	1.30– 1.37
Parity					
0	143,114	46	44	Ref.	
1+	179,105	54	56	1.07	1.06– 1.09
Pregnancy type					
Singleton	316,978	99	98	Ref.	
Multiples	5,241	1.1	1.9	1.74	1.63– 1.85
Gestation (weeks)					
<20	191	0.1	0.1	0.71	0.53– 0.94
20–36 (preterm)	27,675	7.3	9.3	1.29	1.25– 1.32
37+ (term)	293,936	92	91	Ref.	
Unknown	417	0.4	0.0		
Mean (SD)	38.6(2.2)	38.6(2.2)	38.8(2.2)		
Income quintile					
Lowest	64,838	18	21	1.23	1.20– 1.26
2nd	64,352	20	20	1.09	1.06– 1.11
3rd	64,229	20	20	1.03	1.00– 1.05
4th	64,374	21	20	1.02	1.00– 1.05

(Continued)

	All pregnancies, total n	Did not fill any prescriptions during pregnancy, %	Filled \geq 1 prescriptions during pregnancy, %	Crude OR	95% CI
TOTAL pregnancies	322,219	115,539	206,680	_	
Highest	64,177	21	19	Ref.	
Unknown	249	0.05	0.09		
Chronic disease					
No	192,699	71	54	Ref.	
Yes	129,520	29	46	2.11	2.08– 2.14
Reproductive history					
Low birth weight	6,156	1.5	2.1	1.38	1.30– 1.46
Stillbirth	2,491	0.7	0.8	1.24	1.14– 1.35
Preterm	12,359	3.2	4.2	1.30	1.25– 1.35
Spontaneous abortion	71,364	20	23	1.17	1.15– 1.19
Neonatal death	1141	0.3	0.4	1.33	1.17– 1.51
Congenital anomaly	2,434	0.7	0.8	1.16	1.06– 1.20

Table 1. (Continued)

BMI = body mass index; CI = confidence interval; OR = odds ratio; Ref. = reference; SD = standard deviation

doi:10.1371/journal.pone.0128312.t001

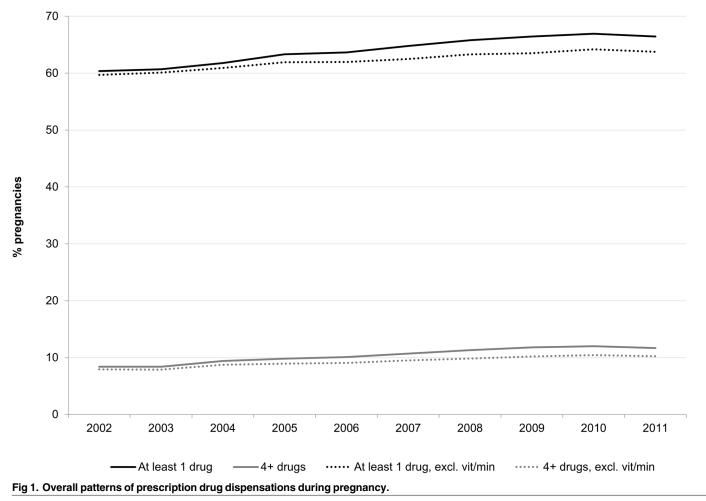
were dispensed more drugs—those 40 years and older had an average of 5.0 dispensations per pregnancy, while those 25 years and younger had an average of 4.2 dispensations.

As Fig 2 illustrates, the distribution of dispensations across the pregnancy period changed over the study period: compared to 2002, a smaller proportion of women received a prescription drug during only one trimester in 2011 (44% vs 51%) and a higher proportion of women received drugs during all three trimesters (27% vs 20%). Exclusion of vitamins and minerals generated similar proportions and changes over time.

The proportion of pregnancies for which four or more different prescription drug types were dispensed during one of the three trimesters increased from 8.4% in 2002 to 11.7% in 2011 (see Fig 1). Excluding vitamins and minerals, the change was 7.9% to 10.3%. As shown in Fig 3, increases in the proportion of women who were dispensed four or more different drugs were observed for all pregnancy-related periods. Results excluding vitamins and minerals were similar.

Table 2 details all and top five most commonly dispensed drugs during the three months pre-pregnancy, in each trimester of pregnancy, and in each three-month period for the first year postpartum. Overall, the most commonly prescribed medication was doxylamine-pyridoxine HCL (brand-name Doxylamine-pyridoxine in Canada, an antiemetic; a similar formulation was called Bendectin in the US) among all age groups, closely followed by amoxicillin (an antibiotic). Fig 4 illustrates the percentage of pregnancies exposed to select drug classes by three-month period prior to, during, and after pregnancy.

Over the study period, the proportion of pregnancies in which women were dispensed prescriptions for antibiotics, opioids, antidepressants, and anxiolytics did not change to any great extent (data not shown). Correlating with a Health Canada safety letter sent to physicians in



doi:10.1371/journal.pone.0128312.g001

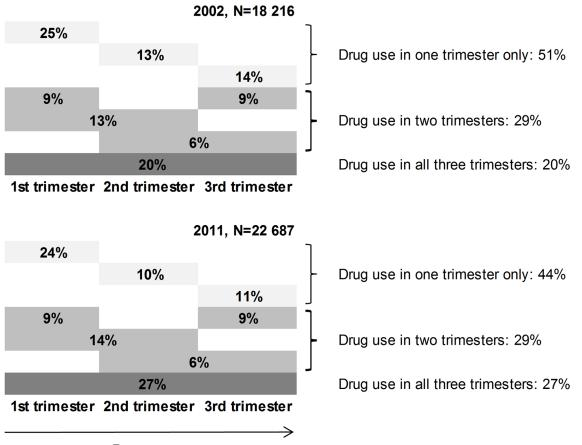
2005,[25] the rate of paroxetine prescribing fell between 2005 and 2007. As Fig 5 illustrates, the use of doxylamine-pyridoxine and PregVit iron supplements during pregnancy increased significantly over the study period (p<0.001 for both). Despite doxylamine-pyridoxine being responsible for a large share of all prescriptions to pregnant women, a temporal increase in the use of prescription drugs during pregnancy was observed even after excluding doxylamine-pyridoxine.

Women who were pregnant with multiples (ORa = 1.79, CI: 1.66–1.93), were under age 25 (ORa = 1.19, CI: 1.16–1.23), had a BMI of 30 or higher (ORa = 1.46 CI: 1.42–1.51), who smoked during pregnancy (ORa = 1.17, CI: 1.13–1.21), were in the lowest income quintile (ORa = 1.15, CI: 1.12–1.19), and had a chronic disease (ORa = 2.01, CI: 1.98–2.05) were more likely to fill a prescription during pregnancy (Table 3). These results did not substantially change after sensitivity analyses looking at women with first pregnancies only; after excluding vitamins and minerals; or after excluding women with only one dispensation in the first two months of pregnancy (data not shown).

Discussion

Main findings

In this analysis of 322,219 pregnancies in the population of British Columbia, Canada, we found that at least one prescription was filled during pregnancy by nearly two thirds of women.



Pregnancy

Fig 2. Trimesters during which prescriptions were dispensed to women during pregnancies involving at least one prescription dispensation (number of pregnancies).

doi:10.1371/journal.pone.0128312.g002

PLOS

ONE

Between 2002 and 2011, there was a 10% increase in the proportion of pregnant women filling a prescription as well as the number of prescriptions and number of different drugs among those who fill at least one prescription. Factors significantly associated with use of prescription drugs during pregnancy included high BMI, smoking, age under 25, carrying multiple fetuses, and having one or more chronic diseases, among others.

Among notable findings from our study, we found that more than one in ten pregnant women in 2011 used four or more different medicines during pregnancy. This represents a 28% increase over the rate of exposure to four or more medicines in 2002 (8.4%), a finding that has important safety implications. While for many drugs in our study, little research has been carried out on effects on the fetus, we have even less information on the effects of combinations of medications during pregnancy. There is some evidence that exposure to more than one class of psychotropic medicines may increase health risks to the infant. Oberlander et al. found higher risks of congenital heart defects among infants whose mothers were using both SSRI antidepressants and benzodiazepines during pregnancy [26]. There are also important researchrelated implications of this finding. Most research on prescription drug use during pregnancy examines a single therapeutic class and attempts to control for confounding by the underlying indication for the medicine. Our study suggests that it is relatively common for women to be treating multiple conditions with multiple medications during pregnancy.

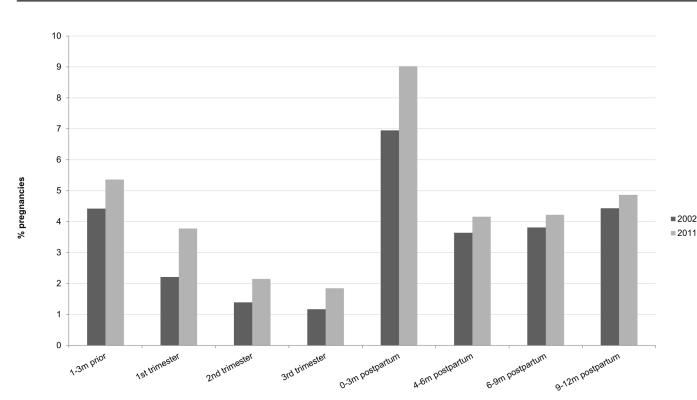


Fig 3. Pregnancies involving dispensation for four or more different drug types, by time period and year (excluding vitamins and minerals).

doi:10.1371/journal.pone.0128312.g003

PLOS ONE

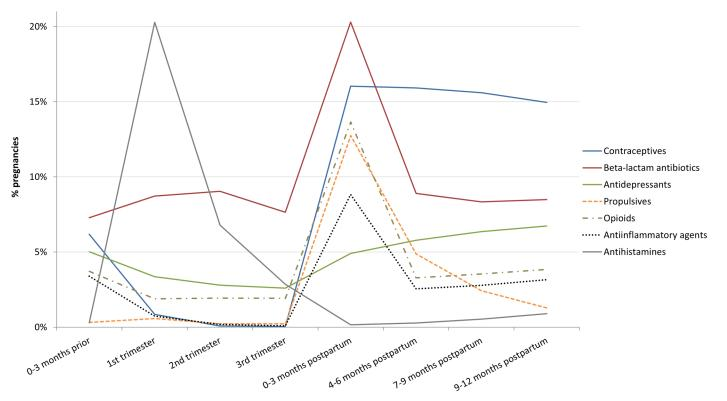
Interpretation

Our estimates of the prevalence of prescription drug use and mean number of prescriptions dispensed during pregnancy are generally in agreement with the rates reported in the literature for the years included in the study period [8–11, 27]. However, the reported rates range from 28% to 93% [13, 14, 28–31]—a reflection of differences in both study design and jurisdictional differences in prescribing practices.

Among studies reporting prevalence of drug use by trimester, trimester-specific rates of use differ: some studies have reported an increase between the first and third trimester [14, 29, 32], while others report minimal changes [8, 11, 33, 34] or a decline [27]. We found that the rate of use decreased beyond the first trimester, consistent with a decline in morning sickness. Further, some of the first trimester exposures occur before the woman is aware she is pregnant.

We also found different patterns of prescription drug dispensations across pregnancy-related periods compared to other studies that reported drug class-specific rates of use before, during, and after pregnancy [8, 11, 12, 29, 33]. That was expected, given that other studies were also not consistent with each other, reflecting regional differences in prescribing practices. In British Columbia, doxylamine-pyridoxine and amoxicillin are the two most commonly dispensed medications during pregnancy. This is in line with the biological course of pregnancy, with nausea/vomiting and frequent urinary tract infections being two common pregnancy-related conditions. Levothyroxine is prescribed for hypothyroidism, which is often screened for in pregnancy and treated more aggressively than in the non-pregnant population, with treatment also recommended for subclinical hypothyroidism. Domperidone, a propulsive indicated for functional gastrointestinal disorders, has emerged over the last decade as the standard (offlabel) treatment in Canada for postpartum women with lactation difficulties. Codeine use postpartum has decreased, in light of the FDA and Health Canada advisories in 2007 and 2008,

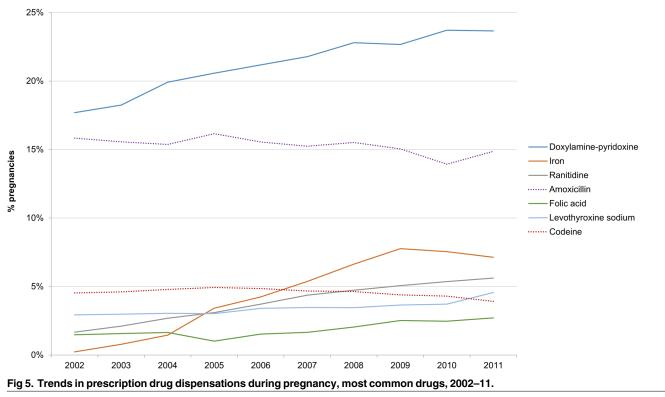
Table 2. Number al of all pregnancies)	ber and type of presc sies).	ription drugs dispen	sed by trimester and p	re- and post-pregnanc	y period: number of ç	pregnancies with at leas	Table 2. Number and type of prescription drugs dispensed by trimester and pre- and post-pregnancy period: number of pregnancies with at least one prescription (percent of all pregnancies).
Drug	0–3 months prior n (%)	1 st trimester n (%)	2 nd trimester n (%)	3 rd trimester n (%)	Pregnancy n (%)	0–3 months postpartum n (%)	4–6 months postpartum n (%)
All drugs; N = 322,219	129,909 (40)	145,359 (45)	113,492 (35)	107,278 (33)	206,680 (64)	204,306 (63)	150,058 (47)
Excl. vitamins	128,616 (40)	138,365 (43)	106,405 (33)	101,464 (31)	200,636 (62)	203,274 (63)	149,176 (46)
4+ drugs; N = 322,219	15,460 (4.8)	9,502 (2.9)	5,944 (1.8)	5,111 (1.6)	33,592 (10)	27,635 (8.6)	12,729 (4.0)
Excl. vitamins	15,059 (4.7)	8,049 (2.5)	5,262 (1.6)	4,584 (1.4)	30,087 (9.3)	26,848 (8.3)	12,489 (3.9)
Top 5 most common	Amoxicillin 1,203 (4.0)	Doxylamine5,026 (17)	Amoxicillin 1,922 (6.4)	Amoxicillin 1,740 (5.8)	Doxylamine5,337 (18)	Codeine 4,369 (14)	Norethisterone1,679 (5.6)
drugs, 2002; N = 30,167	Codeine 1,150 (3.8)	Amoxicillin 1,758 (5.8)	Doxylamine 1,692 (5.6)	Insulin 978 (3.2)	Amoxicillin4,776 (16)	Cefalexin3,085 (10)	Amoxicillin1,331 (4.4)
	Salbutamol 598 (2.0)	Levothyroxine 669 (2.2)	Levothyroxine 715 (2.4)	Hydrocortisone cream 947 (3.1)	Hydrocortisone cream1,888 (6.3)	Domperidone2,259 (7.5)	Levonogestrel1,285 (4.3)
	Levonorgestrel 589 (2.0)	Salbutamol 584 (1.9)	Hydrocortisone cream 657 (2.2)	Doxylamine646 (2.1)	Codeine 1,366 (4.5)	Norethisterone2,257 (7.5)	Codeine1,025 (3.4)
	Levothyroxine 585 (1.9)	Codeine 525 (1.7)	Salbutamol 596 (2.0)	Levothyroxine 616 (2.0)	Salbutamol 1,219 (4.0)	Hydrocortisone cream1,869 (6.2)	Medroxyprogesterone817 (2.7)
Top 5 most common	Amoxicillin 1,359 (4.0)	Doxylamine7,731 (23)	Doxylamine 2,456 (7.2)	Amoxicillin 1,639 (4.8)	Doxylamine8,078 (24)	Domperidone6,014 (18)	Domperidone2,401 (7.0)
drugs, 2011; N = 34,148	Codeine 1,074 (3.1)	Amoxicillin 2,051 (6.0)	Amoxicillin2,047 (6.0)	Ranitidine 1,166 (3.4)	Amoxicillin5,080 (15)	Cefalexin3,543 (10)	Norethisterone2,394 (7.0)
	Levothyroxine 903 (2.6)	lron2,040 (6.0)	lron1,490 (4.4)	Levothyroxine1,136 (3.3)	Iron2,437 (7.1)	Norethisterone3,206 (9.4)	Amoxicillin1,229 (3.6)
	Clomifene681 (2.0)	Levothyroxine 669 (2.2)	Levothyroxine1,325 (3.9)	Doxylamine 1,087 (3.2)	Ranitidine1,919 (5.6)	Diclofenac2,178 (8.0)	Levothyroxine 1,116 (3.3)
	Ciprofloxacin632 (1.9)	Folic acid844 (2.5)	Ranitidine 855 (2.5)	lron1,071 (3.1)	Hydrocortisone cream1,842 (5.4)	Codeine2,608 (7.6)	Levonorgestrel874 (2.6)
doi:10.1371/journa	doi:10.1371/journal.pone.0128312.t002						





doi:10.1371/journal.pone.0128312.g004

PLOS ONE



doi:10.1371/journal.pone.0128312.g005

			All p	regnancies		
		All		th chronic disease		out chronic disease
	N	= 236,066	Ν	= 94,778	N	= 141,288
	ORa	95% CI	ORa	95% CI	ORa	95% CI
Age (years)						
<25	1.19	(1.16–1.23)	1.17	(1.11–1.23)	1.21	(1.16–1.26)
25–29	1.06	(1.04–1.09)	1.08	(1.04–1.12)	1.06	(1.03–1.09
30–34	Ref.		Ref.		Ref.	
35–39	1.02	(1.00–1.05)	1.04	(1.00–1.08)	1.02	(0.99–1.05
40+	1.09	(1.05–1.14)	1.16	(1.09–1.24)	1.05	(0.99–1.10)
BMI						
<18.5 (underweight)	1.02	(0.98–1.06)	0.96	(0.90–1.03)	1.06	(1.01–1.11)
18.5–24.9 (normal)	Ref.		Ref.		Ref.	
25.0–29.9 (overweight)	1.19	(1.16–1.22)	1.27	(1.22–1.32)	1.15	(1.12–1.18
30+ (obese)	1.46	(1.42–1.51)	1.60	(1.53–1.68)	1.38	(1.33–1.43)
Smoked during pregnancy		. ,				
No	Ref.		Ref.		Ref.	
Yes	1.17	(1.13–1.21)	1.30	(1.23–1.37)	1.10	(1.05–1.14
Pregnancy type						
Singleton	Ref.		Ref.		Ref.	
Multiples	1.79	(1.66–1.93)	1.71	(1.50–1.94)	1.84	(1.67–2.02
Reproductive history						
Low birth weight	1.21	(1.12–1.30)	1.09	(0.97–1.23)	1.29	(1.17–1.41
Preterm	1.15	(1.09–1.22)	1.27	(1.17–1.39)	1.08	(1.01–1.15
Spontaneous abortion	1.12	(1.10–1.15)	1.14	(1.10–1.18)	1.11	(1.08-1.15
Parity						
0	Ref.		Ref.		Ref.	
1	1.05	(1.04–1.07)	1.12	(1.09–1.16)	1.02	(1.00–1.04
Income quintile						
Lowest	1.15	(1.12–1.19)	1.22	(1.17–1.28)	1.11	(1.07–1.15
2nd	1.05	(1.02–1.08)	1.08	(1.03–1.13)	1.03	(0.99–1.06
3rd	0.99	(0.96–1.02)	1.04	(0.99–1.09)	0.96	(0.93–0.99
4th	0.99	(0.96–1.02)	1.03	(0.98–1.07)	0.97	(0.94–1.00
Highest	Ref.	. ,	Ref.	,	Ref.	
Chronic disease						
No	Ref.					
Yes	2.01	(1.98–2.05)				

Table 3. Factors associated with prescription drug use during pregnancy.

doi:10.1371/journal.pone.0128312.t003

respectively, warning about the potentially life-threatening adverse effects in babies of breastfeeding mothers taking codeine. [35, 36] The increased use of iron during pregnancy over the study period is driven by the introduction of a new prescription vitamins and minerals supplement tablets (Pregvit) to the Canadian market in 2003.

Our findings of a rapid increase in doxylamine-pyridoxine use during pregnancy between 2002 and 2011 are consistent with increased prescribing in seven other Canadian provinces [37]. Since 2002, Canadian guidelines have recommended doxylamine-pyridoxine first-line use for nausea and vomiting in pregnancy [38]. Effectiveness is mild: the only placebo-controlled

trial of the Canadian formulation (Diclectin), published in 2010 (n = 256), found a mean 0.7-point difference (95% CI 0.2 to 1.3) versus placebo on a 13-point symptom scale [39]. Doxylamine-pyridoxine was withdrawn from the US market in 1983 following lawsuits over potentially drug-related birth defects, although a 1999 US FDA review judged that withdrawal was "...for reasons other than safety or effectiveness"[40]. Diclectin, introduced in 2013, is the first doxylamine-pyridoxine product in the US since 1983. Observational studies indicate no increase in total malformations[37] but a protective effect widely cited in Canada was erroneous [41], and ongoing questions remain about specific risks, such as pyloric stenosis (narrowing of the passage from the stomach to the intestine) [37].

Our results for factors associated with drug use in pregnancy are consistent with the published literature. [42-45] In a Canadian study that explored maternal characteristics associated with exposure to harmful medications (defined as FDA category C, D, or X drugs), age younger than 25 (ORa = 1.2), parity of three or more (ORa = 1.25) and lower income (ORa = 1.93) were found to be statistically significant [42]. Another study of over 61,000 Irish women found similar adjusted ORs for the use of any medication during pregnancy for smoking (ORa = 1.12), carrying multiples (ORa = 1.28), and age of 40 or over (ORa = 1.11) [43]. A US study found chronic disease and parity of one or more to be associated with exposure to FDA category D and X drugs [44]. A recent cross-sectional, multinational web-based study identified older age, previous children, and smoking to be associated with medication use in pregnancy, among other factors [45].

Strengths and Limitations

Our findings are strengthened by the prospective collection of the data we analysed, the inclusion of the entire population of pregnant women in BC, and the comprehensiveness of our prescription drug data used, as PharmaNet captures all drug dispensations in retail pharmacies, irrespective of the insurance status or level of coverage. We also benefit from high quality data on gestational age and birth certificate information that allowed use to calculate the most accurate exposure period for the pregnancy available for retrospective studies of administrative data.

However, our study is not without limitations. We did not examine over-the-counter medications or drugs dispensed in hospital. It is possible that this led to an underestimation of prevalence of use, particularly for drugs that are commonly available over the counter (e.g. ranitidine) or usually administered by infusion in a hospital setting (e.g. rheumatic drugs). Importantly, this study used data on drugs dispensed, which is not the same as drugs used. However, while not equivalent to a measure of consumption by a patient, dispensation information is a more accurate measure of drug exposure than data on prescriptions written because, for a variety of reasons, many prescriptions written by doctors are not filled by patients [46]. Further, to account for potential overestimation of consumption, we provide conservative estimates that remove women who filled only one prescription in the first two months of pregnancy, as these women seem most likely to have filled prescriptions that might not have been used. We were also unable to identify pregnancies that ended in miscarriage or termination, a population which may have higher exposure to medicines [47]. Any bias created through these omissions is likely to be in the direction of underestimating exposure. Data on other socioeconomic indicators (e.g. years of education, lone parenthood) that were previously shown to be associated with drug use in pregnancy [43, 44, 48] was limited and thus it was not possible to account for these factors.

Conclusion

This population-based study shows that the majority of Canadian women use prescription medications during pregnancy and postpartum. The observed increase over the last decade in

the number of prescriptions and number of different drugs being dispensed across all three trimesters and all age groups suggests a general shift in prescribing practices to pregnant women. Additionally, we noted several important drug-specific trends, particularly for doxylaminepyridoxine in pregnancy and domperidone in the postpartum period. An increasing number of women who are taking prescription medicines in all three trimesters suggests that the way medicines are being used during pregnancy is changing, with potentially important implications for mothers, their neonates, and caregivers. Monitoring of prescribing practices and further research into the safety of most commonly prescribed medications is crucial in better understanding risks and benefits to the fetus and the mother.

Acknowledgments

BC Ministry of Health, BC Vital Statistics Agency, and Perinatal Services BC approved access to and use of the data facilitated by Population Data BC for this study.

Author Contributions

Conceived and designed the experiments: KS GEH BM TFO SM. Analyzed the data: KS. Wrote the paper: KS GEH BM TFO SM.

References

- Lagoy CT, Joshi N, Cragan JD, Rasmussen SA. Report from the CDC: Medication use during pregnancy and lactation: an urgent call for public health action. J Womens Health. 2005; 14(2):104–9.
- Lo WY, Friedman JM. Teratogenicity of recently introduced medications in human pregnancy. Obstet Gynecol. 2002; 100(3):465–73. doi: Pii S0029-7844(02)02122-1 doi: <u>10.1016/S0029-7844(02)02122-1</u> PMID: <u>ISI:000177691500011</u>.
- 3. Adam MP, Polifka JE, Friedman J. Evolving knowledge of the teratogenicity of medications in human pregnancy. Am J Med Genet C Semin Med Genet. 2011; 157:175–82.
- Parisi MA, Spong CY, Zajicek A, Guttmacher AE. We Don't Know What We Don't Study: The Case for Research on Medication Effects in Pregnancy. Am J Med Genet C Semin Med Genet. 2011; 157C (3):247–50. doi: 10.1002/Ajmg.C.30309 PMID: ISI:000293539100013.
- 5. Chan M, Sutcliffe A, Wong I. Prescription drug use in pregnancy: more evidence of safety is needed. The Obstetrician and Gynaecologist. 2012; 14:87–92.
- Daw JR, Hanley GE, Greyson DL, Morgan SG. Prescription drug use during pregnancy in developed countries: a systematic review. Pharmacoepidemiol Drug Saf. 2011; 20(9):895–902. doi: <u>10.1002/pds.</u> <u>2184</u> PMID: <u>21774029</u>
- Daw JR, Mintzes B, Law MR, Hanley GE, Morgan SG. Prescription Drug Use in Pregnancy: A Retrospective, Population-Based Study in British Columbia, Canada (2001–2006). Clin Ther. 2011.
- Stephansson O, Granath F, Svensson T, Haglund B, Ekbom A, Kieler H. Drug use during pregnancy in Sweden–assessed by the Prescribed Drug Register and the Medical Birth Register. Clin Epidemiol. 2011; 3:43–50. doi: <u>10.2147/CLEP.S16305</u> PMID: <u>21386973</u>
- Mitchell AA, Gilboa SM, Werler MM, Kelley KE, Louik C, Hernández-Díaz S. Medication use during pregnancy, with particular focus on prescription drugs: 1976–2008. Am J Obstet Gynecol. 2011; 205 (1):51.e1–e8. doi: <u>10.1016/j.ajog.2011.02.029</u> PMID: <u>21514558</u>
- Bjorn AM, Norgaard M, Hundborg HH, Nohr EA, Ehrenstein V. Use of prescribed drugs among primiparous women: an 11-year population-based study in Denmark. Clin Epidemiol. 2011; 3:149–56. Epub 2011/05/25. doi: <u>10.2147/CLEP.S17747 clep-3-149</u> [pii]. PMID: <u>21607016</u>; PubMed Central PMCID: PMC3096515.
- Engeland A, Bramness JG, Daltveit AK, Rønning M, Skurtveit S, Furu K. Prescription drug use among fathers and mothers before and during pregnancy. A population-based cohort study of 106 000 pregnancies in Norway 2004–2006. Br J Clin Pharmacol. 2008; 65(5):653–60. doi: <u>10.1111/j.1365-2125.</u> <u>2008.03102.x PMID: 18294334</u>
- Malm H, Martikainen J, Klaukka T, Neuvonen PJ. Prescription drugs during pregnancy and lactation a Finnish register-based study. Eur J Clin Pharmacol. 2003; 59(2):127–33. PMID: <u>12700878</u>

- Lacroix I, Hurault C, Sarramon M, Guitard C, Berrebi A, Grau M, et al. Prescription of drugs during pregnancy: a study using EFEMERIS, the new French database. Eur J Clin Pharmacol. 2009; 65(8):839– 46. doi: <u>10.1007/s00228-009-0647-2</u> PMID: <u>19365629</u>
- Gagne JJ, Maio V, Berghella V, Louis DZ, Gonnella JS. Prescription drug use during pregnancy: a population-based study in Regione Emilia-Romagna, Italy. Eur J Clin Pharmacol. 2008; 64(11):1125–32. doi: 10.1007/s00228-008-0546-y PMID: 18685836
- Alexander GC, Gallagher SA, Mascola A, Moloney RM, Stafford RS. Increasing off-label use of antipsychotic medications in the United States, 1995–2008. Pharmacoepidemiol Drug Saf. 2011; 20(2):177– 84. doi: 10.1002/pds.2082 PMID: 21254289
- Kessler R, Adler L, Barkley R, Biederman J, Conners C, Demler O, et al. The prevalence and correlates of adult ADHD in the United States: results from the National Comorbidity Survey Replication. Am J Psychiatry. 2006; 163(4):716–23. PMID: <u>16585449</u>
- Swanson LM, Pickett SM, Flynn H, Armitage R. Relationships among depression, anxiety, and insomnia symptoms in perinatal women seeking mental health treatment. J Womens Health. 2011; 20 (4):553–8.
- Joseph K, Fahey J, Dendukuri N, Allen V, O'Campo P, Dodds L, et al. Recent changes in maternal characteristics by socioeconomic status. JOGC. 2009; 31(5):422–33. PMID: <u>19604423</u>
- Discharge Abstracts Database (Hospital Separations); Medical Services Plan (MSP) Payment Information File (Physician Billings); Consolidation File (MSP Registration and Premium Billing); PharmaNet (Prescriptions database). In: British Columbia Ministry of Health, editor. 2013.
- 20. Perinatal Services Births & Stillbirths. In: Perinatal Services BC, editor. 2012.
- **21.** Vital Statistics Deaths. In: British Columbia Vital Statistics Agency, editor. 2012.
- 22. Hanley GE, Morgan S. On the validity of area-based income measures to proxy household income. BMC Health Serv Res. 2008; 8(1):79.
- Hanley GE, Morgan S, Reid RJ. Explaining prescription drug use and expenditures using the adjusted clinical groups case-mix system in the population of British Columbia, Canada. Med Care. 2010; 48 (5):402–8. doi: 10.1097/MLR.0b013e3181ca3d5d PMID: 20393369
- World Health Organization. Anatomical Therapeutic Classification: Structure and Principles [Internet]. Oslo: World Health Organization; 2011 [updated 2011 Mar 25; cited 2014]. Anatomical Therapeutic Classification: Structure and Principles. Available from: <u>http://www.whocc.no/atc/structure_and_principles/</u>.
- 25. Health Canada. Important safety information on Paxil (paroxetine) and increased risk of cardiac defects following exposure during first trimester of pregnancy [Internet]. Ottawa: Health Canada; 2005 [updated 2005 Dec 16; cited 2014]. Important safety information on Paxil (paroxetine) and increased risk of cardiac defects following exposure during first trimester of pregnancy. Available from: http://www.http://ww
- 26. Oberlander TF, Warburton W, Misri S, Aghajanian J, Hertzman C. Neonatal outcomes after prenatal exposure to selective serotonin reuptake inhibitor antidepressants and maternal depression using population-based linked health data. Arch Gen Psychiatry. 2006; 63(8):898–906. PMID: <u>16894066</u>
- Bérard A, Sheehy O. The Quebec pregnancy cohort–prevalence of medication use during gestation and pregnancy outcomes. PLoS One. 2014; 9(4):e93870. doi: <u>10.1371/journal.pone.0093870</u> PMID: <u>24705674</u>
- Irvine L, Flynn RW, Libby G, Crombie IK, Evans JM. Drugs Dispensed in Primary Care During Pregnancy. Drug Saf. 2010; 33(7):593–604. doi: <u>10.2165/11532330-00000000-00000</u> PMID: <u>20553060</u>
- Bakker MK, Jentink J, Vroom F, Van Den Berg PB, De Walle HE, Jong-Van Den Berg D. Maternal medicine: Drug prescription patterns before, during and after pregnancy for chronic, occasional and pregnancy-related drugs in the Netherlands. BJOG. 2006; 113(5):559–68. PMID: <u>16637899</u>
- Olesen C, Steffensen FH, Nielsen GL, Jong-van den Berg L, Olsen J, Sørensen HT. Drug use in first pregnancy and lactation: a population-based survey among Danish women. Eur J Clin Pharmacol. 1999; 55(2):139–44. PMID: <u>10335909</u>
- Colvin L, Slack-Smith L, Stanley FJ, Bower C. Pharmacovigilance in pregnancy using populationbased linked datasets. Pharmacoepidemiol Drug Saf. 2009; 18(3):211–25. doi: <u>10.1002/pds.1705</u> PMID: <u>19173342</u>
- Schirm E, Meijer WM, Tobi H, de Jong-van den Berg LT. Drug use by pregnant women and comparable non-pregnant women in The Netherlands with reference to the Australian classification system. Eur J Obstet Gynecol Reprod Biol. 2004; 114(2):182–8. PMID: <u>15140513</u>
- Andrade SE, Gurwitz JH, Davis RL, Chan KA, Finkelstein JA, Fortman K, et al. Prescription drug use in pregnancy. Am J Obstet Gynecol. 2004; 191(2):398–407. PMID: <u>15343213</u>

- Egen-Lappe V, Hasford J. Drug prescription in pregnancy: analysis of a large statutory sickness fund population. Eur J Clin Pharmacol. 2004; 60(9):659–66. PMID: <u>15480609</u>
- **35.** Administration; UFaD. Public Health Advisory: Use of Codeine By Some Breastfeeding Mothers May Lead To Life-Threatening Side Effects In Nursing Babies 2007. Available from: <a href="http://www.fda.gov/Drugs/Dru
- Canada; H. Use of Codeine Products by Nursing Mothers 2008. Available from: <u>http://</u> <u>healthycanadians.gc.ca/recall-alert-rappel-avis/hc-sc/2008/13255a-eng.php</u>.
- Persaud N, Chin J, Walker M. Should doxylamine-pyridoxine be used for nausea and vomiting of pregnancy? JOGC. 2014; 36(4):343–8. PMID: <u>24798673</u>
- Arsenault M, Lane C, MacKinnon C, Bartellas E, Cargill Y, Klein M, et al. The management of nausea and vomiting of pregnancy. JOGC. 2002; 24(10):817–31; quiz 32–3. PMID: <u>12405123</u>
- Koren G, Clark S, Hankins GD, Caritis SN, Miodovnik M, Umans JG, et al. Effectiveness of delayed-release doxylamine and pyridoxine for nausea and vomiting of pregnancy: a randomized placebo controlled trial. Am J Obstet Gynecol. 2010; 203(6):571. e1-. e7. doi: <u>10.1016/j.ajog.2010.07.030</u> PMID: <u>20843504</u>
- Food U, Administration D. Determination that Bendectin was not withdrawn for sale for reasons of safety or effectiveness. Fed Regist. 1999; 64:43190–1.
- 41. Chin JW, Gregor S, Persaud N. Re-analysis of safety data supporting doxylamine use for nausea and vomiting of pregnancy. Am J Perinatol. 2013; (EFirst).
- 42. Yang T, Walker MC, Krewski D, Yang Q, Nimrod C, Garner P, et al. Maternal characteristics associated with pregnancy exposure to FDA category C, D, and X drugs in a Canadian population. Pharmacoepidemiol Drug Saf. 2008; 17(3):270–7. doi: <u>10.1002/pds.1538</u> PMID: <u>18181228</u>
- Cleary BJ, Butt H, Strawbridge JD, Gallagher PJ, Fahey T, Murphy DJ. Medication use in early pregnancy-prevalence and determinants of use in a prospective cohort of women. Pharmacoepidemiol Drug Saf. 2010; 19(4):408–17. doi: <u>10.1002/pds.1906</u> PMID: <u>20099251</u>
- Riley EH, Fuentes-Afflick E, Jackson RA, Escobar GJ, Brawarsky P, Schreiber M, et al. Correlates of prescription drug use during pregnancy. J Womens Health. 2005; 14(5):401–9.
- Lupattelli A, Spigset O, Twigg M, Zagorodnikova K, Mårdby A- C, Moretti M, et al. Medication use in pregnancy: a cross-sectional, multinational web-based study. BMJ Open. 2014; 4(2):e004365. doi: <u>10.</u> <u>1136/bmjopen-2013-004365</u> PMID: 24534260
- 46. Tamblyn R, Eguale T, Huang A, Winslade N, Doran P. The incidence and determinants of primary nonadherence with prescribed medication in primary care: a cohort study. Ann Intern Med. 2014; 160 (7):441–50. doi: <u>10.7326/M13-1705</u> PMID: <u>24687067</u>
- Nakhai-Pour HR, Broy P, Bérard A. Use of antidepressants during pregnancy and the risk of spontaneous abortion. Can Med Assoc J. 2010; 182(10):1031–7.
- Olesen C, Thrane N, Henriksen TB, Ehrenstein V, Olsen J. Associations between socio-economic factors and the use of prescription medication during pregnancy. Eur J Clin Pharmacol. 2006; 62(7):547– 53. PMID: <u>16673101</u>