# Descriptive Characteristics and Health Outcomes of the Food by Prescription Nutrition Supplementation Program for Adults Living with HIV in Nyanza Province, Kenya

Jason M. Nagata<sup>1</sup>\*, Craig R. Cohen<sup>2</sup>, Sera L. Young<sup>3</sup>, Catherine Wamuyu<sup>4</sup>, Mary N. Armes<sup>4</sup>, Benard O. Otieno<sup>4</sup>, Hannah H. Leslie<sup>5</sup>, Madhavi Dandu<sup>6</sup>, Christopher C. Stewart<sup>7</sup>, Elizabeth A. Bukusi<sup>4</sup>, Sheri D. Weiser<sup>8</sup>

1 School of Medicine, University of California, San Francisco, San Francisco, California, United States of America, 2 Department of Obstetrics, Gynecology and Reproductive Sciences, University of California, San Francisco, San Francisco, California, United States of America, 3 Division of Nutritional Sciences, Cornell University, Ithaca, New York, United States of America, 4 Family AIDS Care and Education Services, Center for Microbiology Research, Kenya Medical Research Institute, Nairobi, Kenya, 5 Division of Epidemiology, University of California, Berkeley, Berkeley, California, United States of America, 6 Division of Hospital Medicine, University of California, San Francisco, San Francisco, California, United States of America, 6 Division of Hospital Medicine, University of California, San Francisco, San Francisco, California, United States of America, 8 Division of HIV/AIDS, University of California, San Francisco, San Francisco, California, United States of America, 8 Division of HIV/AIDS, University of California, San Francisco, San Francisco, California, United States of America, 9 Division of HIV/AIDS, University of California, San Francisco, San Francisco, California, United States of America, 9 Division of HIV/AIDS, University of California, San Francisco, San Francisco, San Francisco, San Francisco, California, United States of America, 9 Division of HIV/AIDS, University of California, San Francisco, San Fra

# Abstract

**Background:** The clinical effects and potential benefits of nutrition supplementation interventions for persons living with HIV remain largely unreported, despite awareness of the multifaceted relationship between HIV infection and nutrition. We therefore examined descriptive characteristics and nutritional outcomes of the Food by Prescription (FBP) nutrition supplementation program in Nyanza Province, Kenya.

*Methods:* Demographic, health, and anthropometric data were gathered from a retrospective cohort of 1,017 non-pregnant adult patients who enrolled into the FBP program at a Family AIDS Care and Education Services (FACES) site in Nyanza Province between July 2009 and July 2011. Our primary outcome was FBP treatment success defined as attainment of BMI>20, and we used Cox proportional hazards to assess socio-demographic and clinical correlates of FBP treatment success.

**Results:** Mean body mass index was 16.4 upon enrollment into the FBP program. On average, FBP clients gained 2.01 kg in weight and 0.73 kg/m<sup>2</sup> in BMI over follow-up (mean 100 days), with the greatest gains among the most severely undernourished (BMI <16) clients (p<0.001). Only 13.1% of clients attained a BMI>20, though 44.5% achieved a BMI increase  $\geq$ 0.5. Greater BMI at baseline, younger age, male gender, and not requiring highly active antiretroviral therapy (HAART) were associated with a higher rate of attainment of BMI>20.

*Conclusion:* This study reports significant gains in weight and BMI among patients enrolled in the FBP program, though only a minority of patients achieved stated programmatic goals of BMI>20. Future research should include well-designed prospective studies that examine retention, exit reasons, mortality outcomes, and long-term sustainability of nutrition supplementation programs for persons living with HIV.

**Citation:** Nagata JM, Cohen CR, Young SL, Wamuyu C, Armes MN, et al. (2014) Descriptive Characteristics and Health Outcomes of the Food by Prescription Nutrition Supplementation Program for Adults Living with HIV in Nyanza Province, Kenya. PLoS ONE 9(3): e91403. doi:10.1371/journal.pone.0091403

Editor: Javier R. Lama, Asociacion Civil Impacta Salud y Educacion, Peru

Received July 15, 2013; Accepted February 11, 2014; Published March 19, 2014

**Copyright:** © 2014 Nagata et al. This is an open-access article distributed under the terms of the Creative Commons Attribution License, which permits unrestricted use, distribution, and reproduction in any medium, provided the original author and source are credited.

**Funding:** This study was funded by the University of California, San Francisco Pathways Explore Grant, the University of California, San Francisco Library Open Access Publishing Fund, and the Phi Beta Kappa, Northern California Association, Scholarship (JN), the National Institutes of Health R01 MH095683 (SW), and the National Institute of Mental Health K01 MH098902 (SY).

Competing Interests: The authors have declared that no competing interests exist.

\* E-mail: jasonmnagata@gmail.com

## Introduction

The human immunodeficiency virus (HIV), undernutrition, and food insecurity remain leading causes of morbidity and mortality in sub-Saharan Africa despite increases in international funding for care and improved access to highly active antiretroviral therapy (HAART) [1,2]. Undernutrition and food insecurity converge to exacerbate the detrimental health consequences of HIV through complex feedback cycles [1,3] and disproportionately affect the estimated 22.5 million persons living with HIV/ AIDS in sub-Saharan Africa [4]. HIV infection amplifies undernutrition by weakening metabolic function through impaired storage and utilization of nutrients, reduced absorption of carbohydrates and fats (including fat-soluble vitamins), and recurrent diarrhea from compromised immunity [1,5]. In addition, persons living with HIV have increased protein and energy requirements due to increased resting energy expenditure as a function of HIV load [6,7]. Weight loss [8] and undernutrition [9,10] are well-established predictors of mortality in HIV-infected patients, independent of CD4 lymphocyte counts.

Various nutritional interventions have been developed for persons living with HIV, including food-based supplement interventions, oral supplements with specific micronutrients, enteral or total parenteral therapy, and appetite stimulants [11]. In sub-Saharan Africa, food-based nutrition supplementation is regularly used to complement locally available foods to provide adequate daily macronutrient and micronutrient intake for persons living with HIV [2]. One study found that 90% of HIV programs across nine African countries provided some form of nutrition support [12]. Common supplements include corn-soy blends, fortified blended foods, and high-energy ready-to-use therapeutic foods [2].

In spite of knowledge of the multifaceted relationship between HIV infection and nutrition [1] as well as funding for supplementation programs [13], the quantitative clinical effects and potential benefits of macronutrient supplementation interventions to persons living with HIV remain largely unknown [14,15]. Indeed, a 2007 Cochrane systematic review on the effect of macronutrient supplementation on morbidity and mortality in persons living with HIV found no relevant clinical trials that reported on mortality, morbidity, or HIV disease progression [11]. The review did identify studies evaluating BMI change and found no significant effects of macronutrient supplementation on BMI or weight gain [11,16]. However, one recent trial in Malawi demonstrated that patients receiving ready-to-use fortified spread had significantly greater increase in BMI than patients receiving corn-soy blend over a 14-week intervention period, though there was no control study arm without nutritional supplementation [17]. One Haitian study found that food assistance was associated with significantly improved BMI and adherence to clinic visits at 12 months [18]. Limited data exist to guide targeted food programs to identify individuals with the greatest potential to benefit, appropriate enrollment criteria, optimal duration, and appropriate exit criteria for nutrition supplementation programs for persons living with HIV/AIDS. Multiple review articles have highlighted the critical importance of additional research in these areas [1,2,11].

In response to these calls, we examined the Food by Prescription (FBP) program, a nutrition supplementation program for persons living with HIV/AIDS in Nyanza Province, Kenya. The objectives of this study were to: 1) describe the demographic and health characteristics of patients enrolled in the FBP program, 2) describe programmatic outcomes including duration of enrollment in FBP, weight change, BMI change, and attainment of BMI $\geq$ 20; and 3) identify demographic and health factors associated with attainment of BMI $\geq$ 20.

## **Materials and Methods**

## Study setting and program description

Nyanza Province has the highest HIV prevalence in Kenya, at 15.1% [19]. Nearly universal food insecurity among persons living with HIV/AIDS has been reported in rural Nyanza Province [20,21]. Furthermore, 34% of men and 25% of women living with HIV in Nyanza Province are underweight (BMI<18.5) [22].

FBP was established in 2006 as a public-private partnership among the National AIDS and STI Control Programme in the Kenyan Ministry of Health, the United States Agency for International Development, and Insta Products Ltd., a Kenyan food manufacturing company. FBP operates in all regions of Kenya and reached 27,913 clients by 2007 [23]. The program includes nutritional screening, assessment, education, counseling, and provision of fortified corn-soy flour supplements to malnourished adults living with HIV, HIV-positive pregnant and postpartum women, and malnourished orphans and vulnerable children. The FBP adult supplement, called *Foundation Plus*, consists of nutrient-dense, pre-cooked whole maize, soybeans, vegetable oil, and cane sugar, fortified with vitamins and minerals in varying quantities that is rehydrated in boiling water and consumed as porridge by participants. This provides the majority of patients' daily micronutrient requirements and approximately one-half of clients' average daily energy requirement (450 kcal total and 15 g of protein per 100 g of *Foundation Plus*).

Adult (defined as age 15 or older) enrollment criteria for this FBP program study included having a body mass index (BMI) <18.5 kg/m<sup>2</sup> among patients enrolling into HIV care. The goal of the program is to restore patients to healthy nutritional status; FBP program guidelines state that adults should be discharged when their BMI improves to  $\geq 20$  kg/m<sup>2</sup> [23]. The program discharge criteria of BMI>20 was designed to help clients accrue buffer weight above BMI of 18.5 to prevent relapse in the FBP program [23].

For this retrospective cohort study, we obtained electronic FBP program encounter records for all non-pregnant adult patients who enrolled into the FBP program with BMI <18.5 kg/m<sup>2</sup> at all 48 Family AIDS Care and Education Services (FACES) sites in Nyanza Province between 1 July 2009 and 31 July 2011. We limited inclusion to those with a minimum of one follow-up visit.

### Data collection

This study was conducted at FBP distribution sites supported by FACES, a collaboration between the Kenya Medical Research Institute (KEMRI) and the University of California, San Francisco (UCSF) that provides HIV prevention, care, and treatment services in Nyanza Province. At all FACES-supported sites offering FBP, trained community and clinic health assistants collected demographic information including gender, age, marital status, and household size using a standardized intake form upon enrollment. Patients' weight and height, World Health Organization (WHO) adult staging category [24], CD4 T-cell count, and HAART status were also determined at enrollment and at followup visits, generally scheduled one month apart. Patients were classified as severely underweight (< 16), moderately underweight  $(\geq 16.5$  to <17), mildly underweight ( $\geq 17$  to <18.5), normal weight ( $\geq 18.5$  to < 25), or overweight (BMI  $\geq 25$ ) using criteria from the Food and Agriculture Organization of the United Nations [25].

#### Ethics statement

The study was approved by the Ethical Review Committee at the Kenya Medical Research Institute and the Committee on Human Research at the University of California, San Francisco. The data were analyzed anonymously. A waiver of informed consent for adults and minors was specifically granted by the approving institutional review boards.

#### Data management and statistical analysis

Patient FBP encounter records were entered and stored in Microsoft Access 2007, subsequent data management was performed using STATA 12 (StataCorp LP, College Station, TX), and analysis was conducted using SPSS 12.0 (SPSS Inc., Chicago, IL). Any individual with at least two visits within a six month timeframe was included in analyses. If there was a more than six month gap between two visits, the latter visit and all subsequent visits were considered part of a new entry and all data (baseline values, duration, BMI change) were calculated separately for each entry. Duration of FBP was defined as days from FBP enrollment to attainment of BMI >20 or time of censoring. Individuals not reaching BMI >20 were censored at date of exit or last recorded appointment.

Differences in selected programmatic outcomes of FBP participants (including duration of FBP, weight change, BMI change, and attainment of BMI>20 as well as other BMI values) were analyzed by baseline BMI using ANOVA and Pearson's chi square tests, and by HAART status using independent samples t-tests. Cox proportional hazards regression was used to build a model in which the outcome was time until event, in this case, time in the FBP program until a participant achieved a BMI >20. For this evaluation our goal was to determine how long a patient spent in the program before achieving the desired outcome, as well as the clinical and demographic predictors of the outcome. Survival curves were used to evaluate factors associated with time to FBP treatment success. The associations between predictors and time to treatment success were analyzed using bivariate and multivariate Cox proportional hazards regression. Predictor variables were measured at baseline and included age (continuous), gender (male versus female), household size (continuous), marital status (categorical: single, married, divorced, widowed), BMI classification (categorical: severely, moderately, or mildly underweight, normal weight), antiretroviral therapy status (receiving or not receiving HAART during the study period, eligibility based on immunologic criteria of CD4 <350 to receive HAART), CD4 count (continuous), and WHO Stage (categorical: stages 1, 2, 3, and 4) [24]. All predictor variables were included in adjusted models. Hazard ratios (HR) and 95% confidence intervals (CI) were calculated from the Cox proportional hazards regression model. All variables were checked for multicollinearity and had a variance inflation factor <2. Models were tested for violations of the proportional hazards assumption and time varying covariates were used when the proportional hazards assumption was not met. All p values were two-tailed, with the level of significance set at p < 0.05.

## Results

Overall, 1,017 individuals met the study eligibility criteria. Mean age was 36, a majority of the sample were female, approximately half were married, and mean household size was four (Table 1). The average BMI was 16.4 at the time of entry into the FBP program. Mean CD4 count was 259 at baseline and a majority of the sample received HAART during the study period.

Mean and median duration of FBP were 100 and 62 days, respectively. Differences in FBP duration varied by baseline BMI (Table 2). The mean weight gain was 2.01 kg during FBP treatment. Patients classified as severely underweight gained significantly more weight than moderately underweight and mildly underweight patients (Figure 1). Overall, 13.1% of participants reached a BMI of 20, the threshold for discharge from the FPB program, while nearly half of participants achieved a BMI increase  $\geq 0.5$ . Overall, FBP participants experienced an increase in CD4 count of 54 cells/mm<sup>2</sup>. Participants enrolling with lower BMI had lower baseline CD4 counts; however, there was no statistically significant difference in CD4 count change by BMI category over the study period.

Patients not requiring HAART per CD4 guidelines as well as those receiving HAART both gained weight with no significant differences based on HAART status (t = -0.848, p = 0.40, Figure 2). Patients not attaining BMI >20 exited without a recorded reason (60.3%), were still active in treatment (14.4%), deceased (3.0%), considered treatment failure (1.7%), or referred to another facility (0.8%).

In the multivariate model, younger age, male sex, greater BMI, and not requiring HAART during the study period were strongly associated with an increased rate of attaining a BMI>20 (Table 3). For each additional year of age, patients had a decreased rate of attaining a BMI>20 while receiving FBP. Compared with men, women had a decreased rate of attaining BMI>20, controlling for all other predictor variables.

Higher baseline BMI was associated with a higher rate of attaining BMI>20 (Table 3, Figure 3). Compared to patients receiving HAART, patients who did not qualify for and therefore did not receive HAART during the study period had an increased rate of attaining BMI>20 (Table 3, Figure 4). Household size, marital status, CD4 count, and WHO stage were not significantly associated with time to attainment of BMI>20 in bivariate and multivariate Cox proportional hazards regression models.

## Discussion

Patients receiving FBP had significant increases in weight and BMI, with the greatest gains among the most severely undernourished clients. Yet only 13.1% of clients attained a BMI  $\geq$ 20, the program criteria for discharge. Higher nutritional status at baseline, younger age, male sex, and not requiring HAART during the study period were associated with a higher rate of attainment of BMI $\geq$ 20.

FBP program participants gained an average of 2 kg during the duration of their FBP treatment and increased their BMI by 0.73 kg/m<sup>2</sup>. This is consistent with the findings of weight and BMI gains from a corn-soy supplementation trial in Malawi [17] and a food assistance program in Haiti [18], but stands in contrast to studies in Europe [26] and the USA [27,28] that did not find significant effects of macronutrient supplementation on BMI or weight gain [11,16].

The most severely underweight clients had the greatest gains in weight and BMI, given that they had the most opportunity for improvement. This may argue for prioritization of food supplements to participants with the lowest BMIs if food supplementation is limited. However, because participants in the severely underweight category also started with the lowest BMI at baseline, they never attained an absolute BMI as high as those who started in higher BMI categories. Therefore, those who started with the highest BMI had the best endpoint weights. Severely malnourished clients also received the longest duration of therapy compared to other less undernourished groups. This suggests that FBP programs might consider a longer duration or higher calorie content of nutritional supplementation for severely malnourished clients.

Overall, 13% of clients attained the FBP program discharge criteria of BMI>20. The program discharge criteria of BMI>20 was designed to help clients accrue buffer weight above BMI of 18.5 to prevent relapse in the FBP program [23]. Therefore, a larger percentage (22.2% attaining BMI>18.5) of clients attained a "normal weight" status than were actually discharged from the program (13.1% attaining BMI>20). These low rates of attainment may indicate that the program's set discharge criteria are unrealistic to attain for most participants. However, nearly half of participants achieved a BMI increase of  $\geq$ 0.5, which may be a more attainable target outcome. Alternative BMI outcome goals may be considered in the future.

There are several potential reasons for low rates of attainment of program discharge criteria. Patients living in households with less food availability may be more likely to share their FBP with **Table 1.** Selected demographic and health characteristics of study participants at enrollment to Food by Prescription in Nyanza Province, Kenya.

	n	Mean or %	SD	Range
Demographic characteristics				
Age (years)	1017	36.4	11.4	16–81
Gender	998			
Male	355	34.8%		
Female	643	63.1%		
Household size	869	4.4	2.3	0-42
Marital status	990			
Single	146	14.3%		
Married	528	51.8%		
Divorced	96	9.4%		
Widowed	220	21.6%		
Health characteristics				
BMI at baseline (kg/m²)	987	16.4	1.5	11.0-18.5
BMI classification	987			
Severely underweight (BMI <16)	361	35.4%		
Moderately underweight (16 $\leq$ BMI $<$ 17)	244	23.9%		
Mildly underweight (17 $\leq$ BMI $<$ 18.5)	382	37.5%		
CD4 at baseline (cells/mm <sup>3</sup> )	712	258.8	237.5	1–1848
WHO stage at baseline	932			
Stage 1	86	8.4%		
Stage 2	242	23.7%		
Stage 3	459	45.0%		
Stage 4	145	14.2%		
Highly active antiretroviral therapy (HAART) status	1015			
Pre-HAART	339	33.3%		
Received HAART during study period	676	66.3%		

doi:10.1371/journal.pone.0091403.t001

children and other members of their household, reducing the effect of supplementation on their own BMI. Furthermore, the FBP intervention was designed to supplement an existing diet, rather than to provide a primary food source [13], but participants living with severe food insecurity may not have regular access to other adequate food. Longer duration or higher caloric content of supplementation may also be considered. In addition, many patients exited before achieving target outcomes. Some potential reasons for exiting or lost to follow-up reported in other FBP studies include health workers and participants being unclear of the protocol (clients discharged after gaining some weight or after certain duration of time), lack of documentation in the medical record, patient dislike of the product, and the burden of transportation costs [13]. Additional exit reasons identified in the present study included lost to follow-up, nutritional deterioration, food allergies, transfer of care to another facility, or death. Participants receiving HAART had lower rates of lost to follow-up than participants not receiving HAART, even while receiving food supplementation. Furthermore, high rates of lost to follow-up have been reported in other FBP programs, at 50.1% in Kenya [23] and 70.6% in Ethiopia [13]. Future research should further explore clients' reasons for exiting the FBP program prior to attainment of program goals to guide future policies and ensure program objectives are consistent with what is being practiced in the field.

Clients not receiving HAART during the study period had a higher rate of attainment of BMI >20 compared with clients receiving HAART. This may be because individuals on HAART had more advanced disease at study enrollment (CD4<350 was eligibility criteria for receiving HAART) or alternatively that individuals on HAART had poorer adherence to FBP due to gastrointestinal side effects as reported elsewhere [23]. Though many nutrition support programs often specifically target individuals receiving HAART [1], our data suggest that nutrition supplementation can be beneficial for persons not yet requiring HAART by potentially increasing CD4 count.

Younger age was significantly associated with a greater rate of achievement of BMI>20. Younger persons may be more resilient and responsive to nutritional supplementation than the elderly. Several studies have reported higher food insecurity levels among the elderly due to challenges in completing agricultural labor, difficulty accessing alternate sources of food, dependence on others for food, and having additional medical co-morbidities [20,29– 31]. The elderly who are physically weak or disabled may also have a greater challenge carrying and transporting large amounts of heavy food supplements [23]. They may additionally have lower success rates due to compromised immunity and reluctance to follow the FBP instructions. Though FBP is intended only for the individual client, there may be differences in how persons at different stages of life share and allocate their food within their Table 2. Programmatic outcomes of Food by Prescription nutrition intervention by BMI classification.

			BMI classification at baseline				
			Severely underweight	Moderately underweight	Mildly underweight		
	Overall	Range	BMI <16	BMI ≥16.5 to <17	BMI ≥17 to <18.5	Test statistic	p value
Number of subjects	965		361	244	382		
Outcome, mean (SD)							
Duration of FBP (days)	99.90 (112.90)	30 - 583	103.43 (119.05)	105.36 (122.40)	94.27 (100.95)	0.92 <sup>a</sup>	0.399
Weight change during FBP (kg)	2.01 (4.67)	-18.00 - 30.00	3.06 (5.30)	1.64 (4.89)	1.26 (3.62)	14.99 <sup>a</sup>	< 0.001
BMI change during FBP (kg/m <sup>2</sup> )	0.73 (1.69)	- 5.56 - 11.02	1.09 (1.90)	0.61 (1.76)	0.46 (1.33)	13.76 <sup>a</sup>	< 0.001
Achieved BMI>20, n (%)	129 (13.1%)		30 (8.3%)	34 (13.9%)	65 (17.0%)	12.59 <sup>b</sup>	0.002
Achieved BMI≥18.5, n (%)	215 (22.2%)		38 (10.8%)	45 (19.1%)	132 (34.9%)	63.52 <sup>b</sup>	< 0.001
Achieved BMI increase $\geq$ 5%, n (%)	359 (37.1%)		162 (45.9%)	87 (36.9%)	110 (29.1%)	22.06 <sup>b</sup>	< 0.001
Achieved BMI increase $\geq$ 0.5, n (%)	430 (44.5%)		180 (51.0%)	101 (42.8%)	149 (39.5%)	10.08 <sup>b</sup>	0.006
CD4 count, mean (SD)							
CD4 count at baseline (cells/mm <sup>3</sup> )	258.83 (237.48)	1 - 1848	226.02 (230.06)	242.72 (229.28)	295.54 (244.80)	6.13 <sup>a</sup>	0.002
CD4 change during FBP (cells/mm <sup>3</sup> )	54.33 (217.52)	-1440 - 1041	28.28 (243.65)	81.53 (211.40)	63.30 (204.07)	0.662 <sup>a</sup>	0.518

a F test from ANOVA

b Pearson's chi square test

doi:10.1371/journal.pone.0091403.t002

household based on level of perceived social responsibility for others, seniority in the household, capacity to perform labor and generate income, or other factors [1,23].

Men had a higher rate of achieving BMI>20 than women. Men on average enroll later into HIV care with more advanced HIV progression and lower BMI than women [22], which one would expect to predict poorer nutritional outcomes. However, women may be more likely to be non-adherent to FBP due to sharing of food at home with other family members, particularly to young dependents or HIV-positive spouses, due to their central role in household food resource allocation and perceived social obligation [23,32]. Sharing of food supplements at home may be the most important contributor to non-adherence with FBP and the reason for inadequate nutrient intake [23] particularly among women. The issue of food sharing should be carefully explored in future studies and addressed in nutrition guidelines. In particular, future household-level research could investigate the impact of FBP on individuals living in households in which single versus multiple members were receiving FBP.

Though this study only included FBP participants who enrolled based on strict BMI criteria (BMI <18.5), participants may also qualify with a mid-upper arm circumference (MUAC) <22 cm if

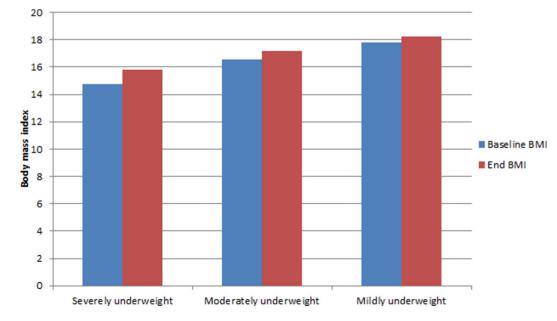


Figure 1. BMI at baseline and end of FBP, stratified by baseline BMI classification. doi:10.1371/journal.pone.0091403.g001

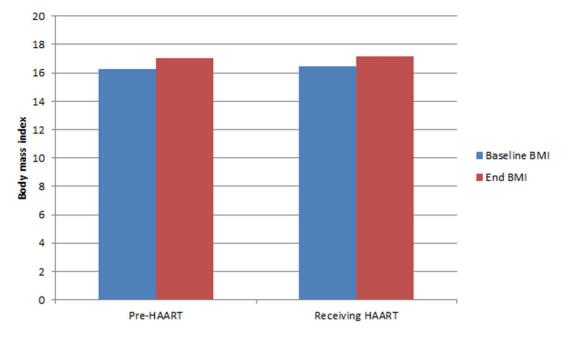


Figure 2. BMI at baseline and end of FBP, stratified by HAART status. doi:10.1371/journal.pone.0091403.g002

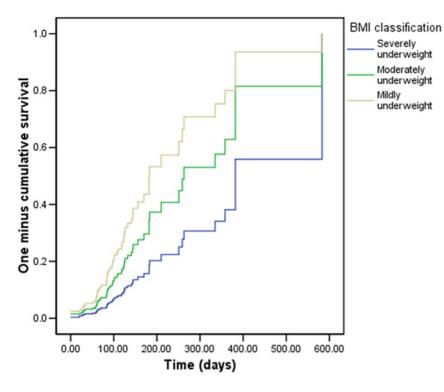
BMI is not available. Clinics in resource-limited settings may not have access to well calibrated scales and height measuring boards. MUAC is an alternate measurement used by the FBP program for enrollment in the absence of BMI data and may be a viable alternative to BMI as it does not require expensive equipment or mathematical calculations for assessment of nutritional status [33]. Future research should examine nutritional and health outcomes of participants who enroll using MUAC criteria in comparison to

Table 3. Factors associated with time to attainment of BMI>20 for patients receiving Food by Prescription.

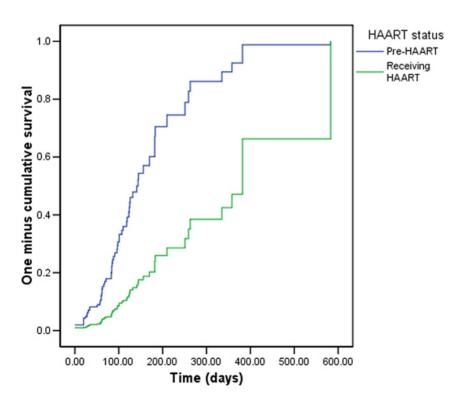
Variable		Bivariate analysis	Bivariate analysis		Multivariate analysis	
	n (%)	HR (95% CI)	p value	AHR (95% CI)	p value	
Age	1017	0.98 (0.96–0.99)	0.008	0.97 (0.94–1.00)	0.029	
Gender	998					
Male	355 (34.8%)	1 [Reference]		1 [Reference]		
Female	643 (63.1%)	0.57 (0.40-0.81)	0.002	0.51 (0.30–0.86)	0.012	
Household size	869	0.97 (0.88–1.07)	0.568	1.00 (0.87–1.14)	0.954	
Marital status	990		0.970		0.480	
Single	146 (14.3%)	0.98 (0.55–1.73)	0.932	0.82 (0.36–1.86)	0.63	
Married	528 (51.8%)	0.92 (0.59–1.43)	0.71	0.61 (0.31–1.21)	0.158	
Divorced	96 (9.7%)	1.03 (0.53–2.04)	0.914	0.87 (0.31-2.43)	0.796	
Widowed	220 (21.6%)	1 [Reference]		1 [Reference]		
Baseline BMI	987	1.29 (1.12–1.48)	<0.001	1.52 (1.23–1.86)	< 0.001	
CD4 <sup>a</sup>	712	1.00 (1.00–1.00)	0.202	1.00 (1.00–1.00)	0.093	
WHO stage	932		0.51		0.075	
Stage 1	86 (8.4%)	0.82 (0.41–1.63)	0.566	0.63 (0.23–1.69)	0.356	
Stage 2	242 (23.7%)	0.67 (0.39–1.15)	0.142	0.34 (0.15–0.80)	0.013	
Stage 3	459 (45.0%)	0.75 (0.47–1.21)	0.235	0.76 (0.39–1.49)	0.422	
Stage 4	145 (14.2%)	1 [Reference]		1 [Reference]		
HAART status	1015					
Pre-HAART	339 (33.3%)	2.54 (1.77–3.64)	<0.001	4.18 (2.42–7.22)	< 0.001	
Receiving HAART	676 (66.3%)	1 [Reference]		1 [Reference]		

Abbreviations: HR, Hazard ratio; AHR, Adjusted hazard ratio; CI, Confidence interval; HAART, Highly active antiretroviral therapy <sup>a</sup>Time-varying covariate used in multivariate model.

doi:10.1371/journal.pone.0091403.t003



**Figure 3. Survival curve of time to BMI > 20, by BMI classification.** doi:10.1371/journal.pone.0091403.g003



**Figure 4. Survival curve of time to BMI > 20, by HAART status.** doi:10.1371/journal.pone.0091403.g004

those who enroll with BMI criteria. Furthermore, in practice, patients with a BMI  $\geq$ 18.5 deemed to be clinically malnourished are occasionally enrolled for FBP nutrition support, a phenomenon that should additionally be explored in future investigations.

This study has several limitations. Not all patient charts were complete, which led to missing data. Selection bias may have occurred as we only included patients with longitudinal data (minimum of one follow-up visit); however, there were no significant differences in demographic or health characteristics between patients who only had one recorded visit and those with more than one visit (data not shown). Patients were followed through their last recorded appointment; however, many patients did not have a recorded exit reason and therefore were lost to follow-up before attaining program discharge criteria of BMI >20. Though participants' demographics ranged widely in terms of age and household size, these variables were overall normally distributed and likely represented true variation possibly seen in other parts of sub-Saharan Africa. Due to regular shortages in FBP supply, it is possible that some patients did not receive FBP for their entire recorded duration of treatment. Although useful for international comparison, BMI has limitations in measuring undernutrition, body fat, and visceral adipose tissue, particularly among non-European populations [34,35]. Finally, there was no comparison group of persons who did not receive FBP nutrition supplementation, and thus our longitudinal findings remain descriptive.

Despite these limitations, the relatively large sample size, the demographic similarities of FBP clientele to the overall HIV patient population in Nyanza Province [22], and the implementation of the FBP program throughout Kenya and other parts of

## References

- Ivers LC, Cullen KA, Freedberg KA, Block S, Coates J, et al. (2009) HIV/ AIDS, undernutrition, and food insecurity. Clinical Infectious Diseases 49: 1096–1102.
- Koethe JR, Chi BH, Megazzini KM, Heimburger DC, Stringer JS (2009) Macronutrient supplementation for malnourished HIV-infected adults: A review of the evidence in resource-adequate and resource-constrained settings. Clinical Infectious Diseases 49: 787–798.
- Weiser SD, Young SL, Cohen CR, Kushel MB, Tsai AC, et al. (2011) Conceptual framework for understanding the bidirectional links between food insecurity and HIV/AIDS. The American Journal of Clinical Nutrition 94: 17298–17398.
- Joint United Nations Programme on HIV/AIDS (UNAIDS) (2010) UNAIDS report on the global AIDS epidemic. Geneva: World Health Organization.
- de Waal A, Whiteside A (2003) New variant famine: AIDS and food crisis in southern Africa. The Lancet 362: 1234–1237.
- World Health Organization (WHO) (2003) Nutrient requirements for people living with HIV/AIDS: Report of a technical consultation. Geneva: World Health Organization.
- Shevitz AH, Knox TA, Spiegelman D, Roubenoff R, Gorbach SL, et al. (1999) Elevated resting energy expenditure among HIV-seropositive persons receiving highly active antiretroviral therapy. AIDS 13: 1351–7.
- Tang AM, Forrester J, Spiegelman D, Knox TA, Tchetgen E, et al. (2002) Weight loss and survival in HIV-positive patients in the era of highly active antiretroviral therapy. Journal of Acquired Immune Deficiency Syndromes 31: 230–6.
- Argemi X, Dara S, You S, Mattei JF, Courpotin C, et al. (2012) Impact of malnutrition and social determinants on survival of HIV-infected adults starting antiretroviral therapy in resource-limited settings. AIDS 26: 1161–1166.
- van der Sande MAB, van der Loeff MFS, Aveika AA, Sabally S, Togun T, et al. (2004) Body mass index at time of HIV diagnosis: A strong and independent predictor of survival. Journal of Acquired Immune Deficiency Syndromes 37: 1288–1294.
- Mahlungulu S, Grobler LA, Visser ME, Volmink J (2007) Nutritional interventions for reducing morbidity and mortality in people with HIV. Cochrane Database Syst Rev: CD004536.
- Anema A, Zhang W, Wu Y, Elul B, Weiser SD, et al. (2012) Availability of nutritional support services in HIV care and treatment sites in sub-Saharan African countries. Public Health Nutr 15: 938.
  Sadler K, Bontrager E, Rogers B, Coates J, Ghosh S, et al. (2012) Food by

Prescription: Measuring the impact and cost-effectiveness of prescribed food on

Food by Prescription Evaluation Kenya

sub-Saharan Africa in regions with similar documented rates of undernutrition [22,36,37] supports the generalizability of this study's findings.

In sum, athough we found weight and BMI gain among FBP participants, only 13% of participants met stated program goals. Thus, there is critical need for well-designed and adequately-powered studies evaluating the effect of nutrition supplementation on clinical outcomes and mortality for adults living with HIV in order to guide global policy. Future research should examine the longer-term effects and sustainability of nutrition supplementation programs. Furthermore, understanding the complementary role of agricultural, educational, and poverty reduction interventions may be imperative to the success and longevity of sustainable nutrition programs for persons living with HIV.

## Acknowledgments

The authors thank Lusine Mehrabyan, David Guzman, Starley Shade, Cinthia Blat, Jayne Kulzer, Lisa Dillabaugh, Chris Stewart, Irene Achieng, and the Family AIDS Care and Education Services (FACES) and Kenya Medical Research Institute staff for their assistance with study design and data management. The content is solely the responsibility of the authors and does not necessarily represent the official views of the National Institute of Mental Health or the National Institutes of Health. This study is published with the permission of the Director, KEMRI.

## **Author Contributions**

Conceived and designed the experiments: JN CC SY CW MA BO MD CS EB SW. Analyzed the data: JN CC SY MA BO HL MD CS SW. Contributed reagents/materials/analysis tools: JN CC SY MA BO HL MD CS SW. Wrote the paper: JN CC SY MA HL SW.

recovery from malnutrition and HIV disease progression among HIV+ adult clients in Ethiopia. Boston: Feinstein International Center, Tufts University.

- Marchione TJ (2005) Interactions with the recipient community in targeted food and nutrition programs. The Journal of Nutrition 135: 886–889.
- Agnarson AM, Ericson J, Ekström AM, Thorson A (2007) Antiretroviral therapy: What about food? AIDS 21: 1225–6.
- Cantrell RA, Sinkala M, Megazinni K, Lawson-Marriott S, Washington S, et al. (2008) A pilot study of food supplementation to improve adherence to antiretroviral therapy among food-insecure adults in Lusaka, Zambia. Journal of Acquired Immune Deficiency Syndromes 49: 190–5.
- Ndekha MJ, van Oosterhout JJ, Zijlstra EE, Manary M, Saloojee H, et al. (2009) Supplementary feeding with either ready-to-use fortified spread or corn-soy blend in wasted adults starting antiretroviral therapy in Malawi: Randomised, investigator blinded, controlled trial. BMJ 338.
- Ivers L, Chang Y, Gregory Jerome J, Freedberg K (2010) Food assistance is associated with improved body mass index, food security and attendance at clinic in an HIV program in central Haiti: A prospective observational cohort study. AIDS Research and Therapy 7: 33.
- National AIDS and STI Control Programme (2013) Kenya AIDS Indicator Survey 2012: Preliminary report. Nairobi: Ministry of Health, Kenya.
- Nagata JM, Magerenge RO, Young SL, Oguta JO, Weiser SD, et al. (2011) Social determinants, lived experiences, and consequences of household food insecurity among persons living with HIV/AIDS on the shore of Lake Victoria, Kenya. AIDS Care 24: 728–736.
- Nagata JM, Jew AR, Kimeu JM, Salmen CR, Bukusi EA, et al. (2011) Medical pluralism on Mfangano Island: Use of medicinal plants among persons living with HIV/AIDS in Suba District, Kenya. J Ethnopharmacol 135: 501–509.
- Nagata JM, Fiorella KJ, Young SL, Otieno OD, Ijaa K, et al. (2013) Sociodemographic and health associations with body mass index at the time of enrollment in HIV care in Nyanza Province, Kenya. AIDS Care 25: 1491–1498.
- Food and Nutrition Technical Assistance II Project (FANTA-2) (2009) Review of Kenya's Food by Prescription Program. Washington, D.C.: Academy for Educational Development.
- World Health Organization (WHO) (2007) WHO case definitions of HIV for surveillance and revised clinical staging and immunological classification of HIV-related disease in adults and children. Geneva: World Health Organization.
- Food and Agriculture Organization (FAO) (2000) The state of food insecurity in the world 2000. Rome, Italy: Food and Agriculture Organization of the United Nations.

- Schwenk A, Steuck H, Kremer G (1999) Oral supplements as adjunctive treatment to nutritional counseling in malnourished HIV infected patients: Randomized controlled trial. Clinical Nutrition 18: 371–374.
- Rabeneck L, Palmer A, Knowles JB, Seidehamel RJ, Harris CL, et al. (1998) A randomized controlled trial evaluating nutrition counseling with or without oral supplementation in malnourished HIV-infected patients. J Am Diet Assoc 98: 434–438.
- Keithley J, Swanson B, Zeller J, Sha B, Cohen M, et al. (2002) Comparison of standard and immune-enhancing oral formulas in asymptomatic HIV-infected persons: A multicenter randomized controlled clinical trial. Journal of Parenteral and Enteral Nutrition 26: 6–14.
- Knueppel D, Demment M, Kaiser L (2010) Validation of the household food insecurity access scale in rural Tanzania. Public Health Nutr 13: 360–367.
- Leyna GH, Mmbaga EJ, Mnyika KS, Hussain A, Klepp K (2010) Food insecurity is associated with food consumption patterns and anthropometric measures but not serum micronutrient levels in adults in rural Tanzania. Public Health Nutr 13: 1438.
- Laraia BA, Siega-Riz AM, Gundersen C, Dole N (January 2006) Psychosocial factors and socioeconomic indicators are associated with household food insecurity among pregnant women. The Journal of Nutrition 136: 177–182.

- Nagata JM, Valeggia CR, Barg FK, Bream KDW (2009) Body mass index, socio-economic status and socio-behavioral practices among Tz'utujil Maya women. Economics & Human Biology 7: 96–106.
- Powell-Tuck J, Hennessy EM (2003) A comparison of mid upper arm circumference, body mass index and weight loss as indices of undernutrition in acutely hospitalized patients. Clinical Nutrition 22: 307–312.
- Lear SA, Humphries KH, Kohli S, Chockalingam A, Frohlich JJ, et al. (2007) Visceral adipose tissue accumulation differs according to ethnic background: Results of the multicultural community health assessment trial (M-CHAT). The American Journal of Clinical Nutrition 86: 353–359.
- Rothman KJ (2008) BMI-related errors in the measurement of obesity. Int J Obes 32: S56–S59.
- Kuria EN (2010) Food consumption and nutritional status of people living with HIV/AIDS: A case of Thika and Bungoma Districts, Kenya. Public Health Nutr 13: 475.
- Leathers H, Foster P (2009) The World Food Problem: Toward Ending Undernutrition in the Third World, 4th ed. Boulder, CO: Lynne Rienner Publishers, Inc.