Supporting Information

Eberle et al.

Figure S4

A miniμ C3/H4 ter440 mutFB

B mRNA increase upon Upf1 knockdown

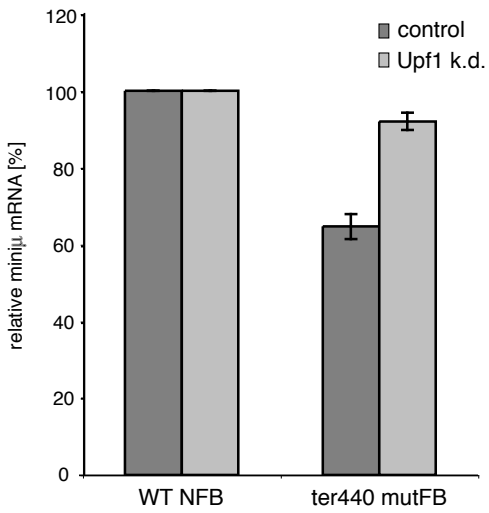

C western blot of Upf1 knockdown

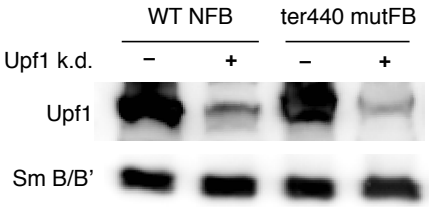

D miniμ ter310 mutFB

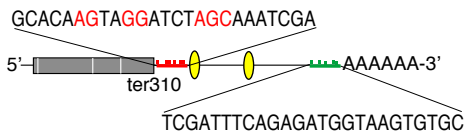

E mRNA increase upon Upf1 knockdown

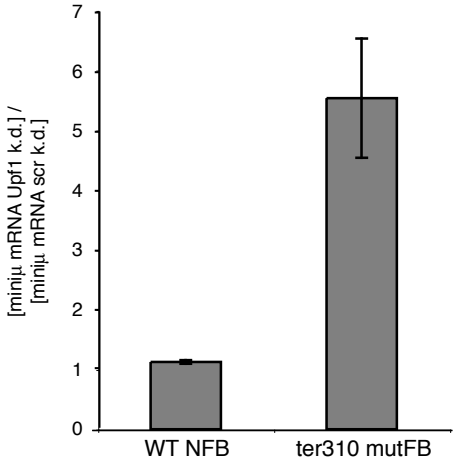

rel. μ mRNA		
scr k.d.	100 ±0	1.5 ±0.07
Upf1 k.d.	113 ±2.8	8.0 ±1.31
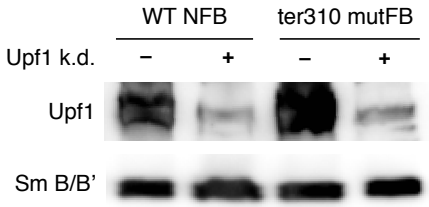
F western blot of Upf1 knockdown